### CITY OF MIRAMAR PROPOSED CITY COMMISSION AGENDA ITEM

Meeting Date: September 17, 2018

Presenter's Name and Title: Claudia Dixon, Director of Financial Services

Prepared By: Samantha Mighty, Accounting Systems Analyst

Temp. Reso. Number: 6791

**Item Description:** Temp. Reso. No. 6791, Adopting the Fiscal Year 2019 Schedule of Proposed Fee Changes for Programs, Facilities, and Services setting forth all rates, fees, and other charges of the City; Approving the proposed new fees and amendments of certain existing fees and charges. (Finance Department Director, Claudia Dixon)

Consent  $\Box$  Resolution  $\boxtimes$  Ordinance  $\Box$  Quasi-Judicial  $\Box$  Public Hearing  $\Box$ 

Instructions for the Office of the City Clerk: Click or tap here to enter text.

 Public Notice – As required by the Sec. \_\_\_\_\_ of the City Code and/or Sec. \_\_\_\_, Florida Statutes, public notice for this item was provided as follows: on \_\_\_\_\_\_ in a \_\_\_\_\_\_ ad in the \_\_\_\_\_\_; by the posting the property on \_\_\_\_\_\_ (fill in all that apply)

 Special Voting Requirement – As required by Sec. \_\_\_\_\_, of the City Code and/or Sec. \_\_\_\_\_, Florida Statutes, approval of this item requires a \_\_\_\_\_\_\_ (unanimous, 4/5ths etc.) vote by the City Commission.

**Fiscal Impact:** Yes  $\boxtimes$  No  $\square$ 

**REMARKS:** Proposed additional revenues generated by the new fees and charges have been included in the appropriate revenue accounts in the Fiscal Year 2019 Budget.

Content:

- Agenda Item Memo from the Interim City Manager to City Commission
- Resolution TR 6791
  - Exhibit A: Fiscal Year 2019 Schedule of Proposed Fee Changes for Programs, Facilities & Services
- Attachment(s)
  - Attachment 1: Adopted Fiscal Year 2018 Schedule of Fees



### CITY OF MIRAMAR INTEROFFICE MEMORANDUM

- TO: Mayor, Vice Mayor, & City Commissioners
- FROM: Vernon E. Hargray, Interim City Manager
- BY: Claudia Dixon, Director of Financial Services
- DATE: September 13, 2018
- **RE:** Temp. Reso. No. 6791, adoption of the Fiscal Year 2019 Schedule of Proposed Fee Changes for Programs, Facilities, and Services

**RECOMMENDATION:** The Interim City Manager recommends approval of Temp. Reso. No. 6791, adopting the Schedule of Proposed Fee Changes for Programs, Facilities, and Services (formerly known as the Fee Booklet) for Fiscal Year 2019 and approving the proposed new fees and amendment to certain existing fees set forth therein.

**ISSUE:** Pursuant to City Ordinance No. 14-16, City Commission approval by Resolution is required for the adoption of new fees and for amendment to existing fees for City services.

**BACKGROUND:** On July 2, 2014, the City Commission adopted Ordinance No. 14-16, authorizing the adoption of a Fee Booklet to serve as a comprehensive listing of all user fees, rates and charges for the numerous services provided by and throughout the City, and providing for amendments to said fees to be made by resolution during the annual budget process.

On September 27, 2017, the City Commission also adopted Resolution No. 17-220, adopting a Schedule of Fees and approving new fees and amendments to existing fees for Fiscal Year 2018.

During the Fiscal Year 2019 budget process, various rates and charges for City services were reviewed to ensure that they are competitive and help defray the cost of providing the services. The proposed new fees and amendments to existing fees are set forth in the "Proposed FY2019" column of the attached Exhibit A. The additional revenue generated by these fees has been included in the Fiscal Year 2019 budget.

Temp. Reso. No. 6791 8/15/18 8/27/18

### CITY OF MIRAMAR MIRAMAR, FLORIDA

RESOLUTION NO.

A RESOLUTION OF THE CITY COMMISSION OF THE CITY OF MIRAMAR, FLORIDA, ADOPTING THE FISCAL YEAR 2019 SCHEDULE OF PROPOSED FEE CHANGES FOR PROGRAMS, FACILITIES, AND SERVICES SETTING FORTH ALL RATES, FEES, AND OTHER CHARGES OF THE CITY; APPROVING THE PROPOSED NEW FEES AND AMENDMENT OF CERTAIN EXISTING FEES AND CHARGES; AND PROVIDING FOR AN EFFECTIVE DATE.

WHEREAS, on July 2, 2014, the City Commission adopted Ordinance No. 14-16

authorizing the adoption of a Fee Booklet to serve as a comprehensive listing of all user

fees, rates, and charges for the numerous services provided by and throughout the City,

and providing that amendments to said Fee Booklet may be made by Resolution during

the annual budget process; and

WHEREAS, on September 27, 2017, the City Commission adopted Resolution

No.17-220, adopting a Schedule of Fees for Fiscal Year 2018 and approving new fees and

amendments to existing fees set forth therein; and

WHEREAS, during the Fiscal Year 2019 budget process, the various rates and charges for City services were reviewed to ensure that they are competitive and (partially) cover the cost of providing the services; and

WHEREAS, staff has reviewed the current fees and charges and has proposed new fees and amendments to existing fees in the "Proposed FY 2019" column of the attached Exhibit "A"; and

Reso. No. \_\_\_\_\_

Temp. Reso. No. 6791 8/15/18 8/27/18

WHEREAS, the additional revenue to be generated by these fees has been included in the Fiscal Year 2019 budget; and

WHEREAS, the Interim City Manager recommends adoption of the Fiscal Year 2019 Schedule of Proposed Fee changes for Programs, Facilities & Services (Schedule of Fees) attached hereto as Exhibit "A" and approval of the proposed new and revised fees and charges set forth therein; and

WHEREAS, the City Commission deems it to be in the best interest of the citizens and residents of the City of Miramar to adopt the Fiscal Year 2019 Schedule of Fees attached hereto as Exhibit "A," and to approve the proposed new and revised fees and charges set forth therein.

NOW, THEREFORE, BE IT RESOLVED BY THE CITY COMMISSION OF THE CITY OF MIRAMAR, FLORIDA AS FOLLOWS:

<u>Section 1</u>: That the foregoing "WHEREAS" clauses are ratified and confirmed as being true and correct and made a specific part of this Resolution.

Section 2: That it adopts the Fiscal Year 2019 Schedule of Fees attached hereto as Exhibit "A".

Section 3: That it approves the proposed new and amended fees listed in the "Proposed FY 2019" Column of the attached Exhibit "A".

<u>Section 4</u>: That the appropriate City officials are authorized to do all things necessary and expedient to carry out the aims of this Resolution.

2

Reso. No. \_\_\_\_\_

Temp. Reso. No. 6791 8/15/18 8/27/18

Section 5: That this Resolution shall take effect immediately upon adoption.

PASSED AND ADOPTED this \_\_\_\_\_ day of \_\_\_\_\_, \_\_\_\_,

Mayor, Wayne M. Messam

Vice Mayor, Yvette Colbourne

ATTEST:

City Clerk, Denise A. Gibbs

I HEREBY CERTIFY that I have approved this RESOLUTION as to form:

City Attorney Weiss Serota Helfman Cole & Bierman, P. L.

# Requested by AdministrationVotedCommissioner Winston F. Barnes\_\_\_\_\_Commissioner Maxwell B. Chambers\_\_\_\_\_Vice Mayor Yvette Colbourne\_\_\_\_\_Commissioner Darline B. Riggs\_\_\_\_\_Mayor Wayne M. Messam\_\_\_\_\_

Reso. No. \_\_\_\_\_

# Exhibit A

# **CITY OF MIRAMAR**

# SCHEDULE OF USER FEES

# FOR

# **PROGRAMS, FACILITIES & SERVICES**



BEAUTY AND PROGRESS EST 1955

### **CITY OF MIRAMAR FEE BOOKLET**

### **USER FEE SCHEDULE TABLE OF CONTENTS**

### I. CITY CLERK DEPARTMENT

- Α. Copy of City Code
- В. Copy of Land Development Code
- C. DVDs and/or CDs
- D. Jump Drive
- Ε. Election Fees
- F. Notary Fees
- G. Passport Photos
- Η. Passport Processing Fee
- ١. Photocopies

COMMUNITY AND ECONOMIC DEVELOPMENT DEPARTMENT- BUILDING PERMITS AND INSPECTION II.

- Α. General Permit Fees
- Β. Plan Examination Fees
- C. Miscellaneous Fees

III. COMMUNITY AND ECONOMIC DEVELOPMENT DEPARTMENT- PLANNING AND REDEVELOPMENT

- A.-B. Application Fees
- C. Impact Fees

### IV. CONSTRUCTION AND FACILITIES MANAGEMENT DIVISION

- A. Schematic Engineering Review Fees
- В. Final Engineering Plan Review
- C. Site Work and Construction Permits
- D. Lake Excavation
- Ε. Re-inspection Fee
- F. **Overtime Inspection**
- G. Estoppel Certificate
- Н. Water and Wastewater Impact Fees
- ١. Road Cut

### V. CULTURAL AFFAIRS DEPARTMENT

- Α. Banquet Hall Rates
- В. Town Center Plaza Rates
- C. Botanical Garden Rates
- D. MCC Beverage Packages
- Ε. Additional Banquet/ Food & Beverage Fees
- F. Theater Rental Rates
- G. Additional Theater Fees
- Н. Equipment Rental & Labor
- **Merchandies Sales** ١.
- **Box Office Fees**
- J.
- Κ. **Education & Gallery Services**
- L. Marketing Services
- M. Production Staff Per Hour
- Production Service Fee N.
- О. Theater Service Package

### VI. FINANCIAL SERVICES DEPARTMENT

- **Business Taxes** Α.
- Β. Other Miscellaneous Fees

### VII. FIRE-RESCUE DEPARTMENT

- Annual Inspection Fees Α.
- **Emergency Medical Transport Services** Β.
- C. Fire False Alarm Fees
- D. Fire Permits
- Ε. Fire Plan Review Fees
- F. Plan Review Fees
- G. **Operations/Training Division**

### **VIII. INFORMATION TECHNOLOGY DEPARTMENT**

- Audio Visual / Information Technology Α.
- Audio Visual / Information Technology / Overtime/Weekend Β.

### IX. OFFICE OF MARKETING AND PUBLIC RELATION DIVISION

Α. Marketing Services Price List

### USER FEE SCHEDULE TABLE OF CONTENTS

- X. PARKS AND RECREATION DEPARTMENT
  - A. Rental Fees
  - B. Facility Usage/ Membership Fees
  - C. Program Fees
  - D. Contractual Programs
  - E. Aquatic Fees
  - F. Special Events
  - G. Amphitheater

### XI. POLICE DEPARTMENT

- A. Background Check
- B. Burglary Alarm Fees
- C. Fingerprinting Costs
- D. Photographs
- E. Parking Fines
- F. Police Reports (per page)
- G. Foreclosure Registry mortgage lenders tracking
- H. Civil Penalty Surcharge
- I. Lien Search Certification; to cover cost for validation
- J. Administration Hearing Fee

### XII. PUBLIC WORKS DEPARTMENT

- A. Franchise Fees
- B. Administration Fees
- C. Waste Reduction Fees
- D. Cost Avoidance Collection
- E. Deposit Sanitation
- F. Sanitation (Garbage)
- G. Stormwater Assessment Fees (Annually)
- H. Stormwater Assessment Fees (Monthly)
- I. Late Charges

### XIII. SOCIAL SERVICES DEPARTMENT

- A. Early Childhood Fees
- B. Adult Day Care Center Fees
- C. Rental Fees Multi-Service Complex

### XIV UTILITIES DEPARTMENT

- A. Utility Billing Division
- B. Wastewater Fees Wastewater Reclamation Facility

### ADOPTION SCHEDULE

A. Resolution Schedule

### I. CITY CLERK DEPARTMENT

1.		<u>Final FY 2018</u>	Proposed FY 2019	<u>Comments</u>
A.	Copy of City Code*	311.20	311.20	No Change
В.	Copy of Land Development Code*	224.35	224.35	No Change
C.	DVDs and/or CDs	6.00	6.00	No Change
D.	Jump Drive		16.00	New
E.	Election Fees			
	a. Background Check and Fingerprinting	25.00	25.00	No Change
	b. Qualifying Fee (this requires a charter amendment to increase)	25.00	25.00	No Change
	c. 1% Assessment fee; based on Commission and Mayor's Salary**			
F.	Notary Fees (per page)	3.00	3.00	No Change
G.	Passport Photos	14.00	15.00	Increase
Н.	Passport Processing fee**	25.00	35.00	Increase
١.	Photocopies**			
	a. Single side; State Fees	0.15	0.15	No Change
	b. Double-sided copies; State Fees	0.20	0.20	No Change
	* Indicates Fees Listed above that must be amended by Ordinance,			

except State mandated fee.

**\*\*** Indicates State mandated fees

### **II. COMMUNITY AND ECONOMIC DEVELOPMENT DEPARTMENT - BUILDING PERMITS AND INSPECTION**

Δ	. General Permit Fees	<u>Final FY 2018</u>	Proposed FY 2019 Comments
	. General Fernit Fees		
	These fees shall be as stated below:		
	Minimum Fee for all General Permits	75.00	75.00 No Change
	<ol> <li>Permit fees (building, electrical, mechanical, and plumbing) for new constru- additions, and repairs For the purpose of determining cost, the Building C may utilize an executed contract, the latest edition of <i>RS Means Sq. Ft. Bu</i> <i>Construction Costs , Building Construction Cost Data ,</i> or other relevant inform at the Building Official's discretion.</li> <li>Permit fee is equal to a percentage of the cost of construction</li> <li>All other permit fees to be 1.75% of in place of construction cost or exe contract (i.e. landscaping, carnivals, tents and etc.)</li> <li>Low voltage permit fee, including CCTV, Burglar Alarm, Access Control, etc. T</li> </ol>	Official uilding nation, 1.75% ecuted 1.75%	1.75% No Change 1.75% No Change 40.00 No Change
	does not include Fire Alarm Systems.	1113 122 40.00	40.00
	Replacement Fees     a. Permit Card	25.00	25.00 No Change
	b. Log Inspection	75.00	75.00 No Change
		,	, 5.00
	3. Renewal Fees		
	a. Renewal or extension of Temporary Certificate of Occupancy	550.00	550.00 No Change
	b. Renewal of Partial Certificate of Occupancy	550.00	550.00 No Change
	4. Overtime Inspections for each inspector of each trade	75.00	100.00 Increase
	a. Minimum 4 hours plus one hour travel		
	b. Extended day minimum 2 hours plus one		
	5. Testing Inspection Fee for Fire Alarms, Fire Suppression, or Smoke Evacuation	150.00	150.00 No Change
	6. Change of contractor, plan, qualifier, and renewal of expired permit shall be a each individual permit application with a minimum fee of \$100.00 which		5% of each <sup>Increase</sup> individual
	greater.	permit application with a minimum of \$80.25 whichever is greater	permit application with a minimum of \$100.00 whichever is greater

	7.	Re-inspection fees			
	B	. 1st and 2nd re-inspection (same inspection type)	75.00	75.00 <sup>No</sup>	o Change
	b	<ul> <li>Each inspection thereafter (same inspection type) plus</li> </ul>	75.00	75.00 <sup>N</sup>	o Change
	С	. re-inspection fine	100.00	100.00 <sup>No</sup>	o Change
	C	I. Same day reinspection request		100.00	New
	8.	Work started without permit shall be double fee plus a fine of	200.00	200.00 <sup>No</sup>	o Change
В.	P	Plan Examination Fees			
	1.	Plan Examination Fee equal percentage of estimated construction cost	0.75%	0.75% <sup>No</sup>	o Change

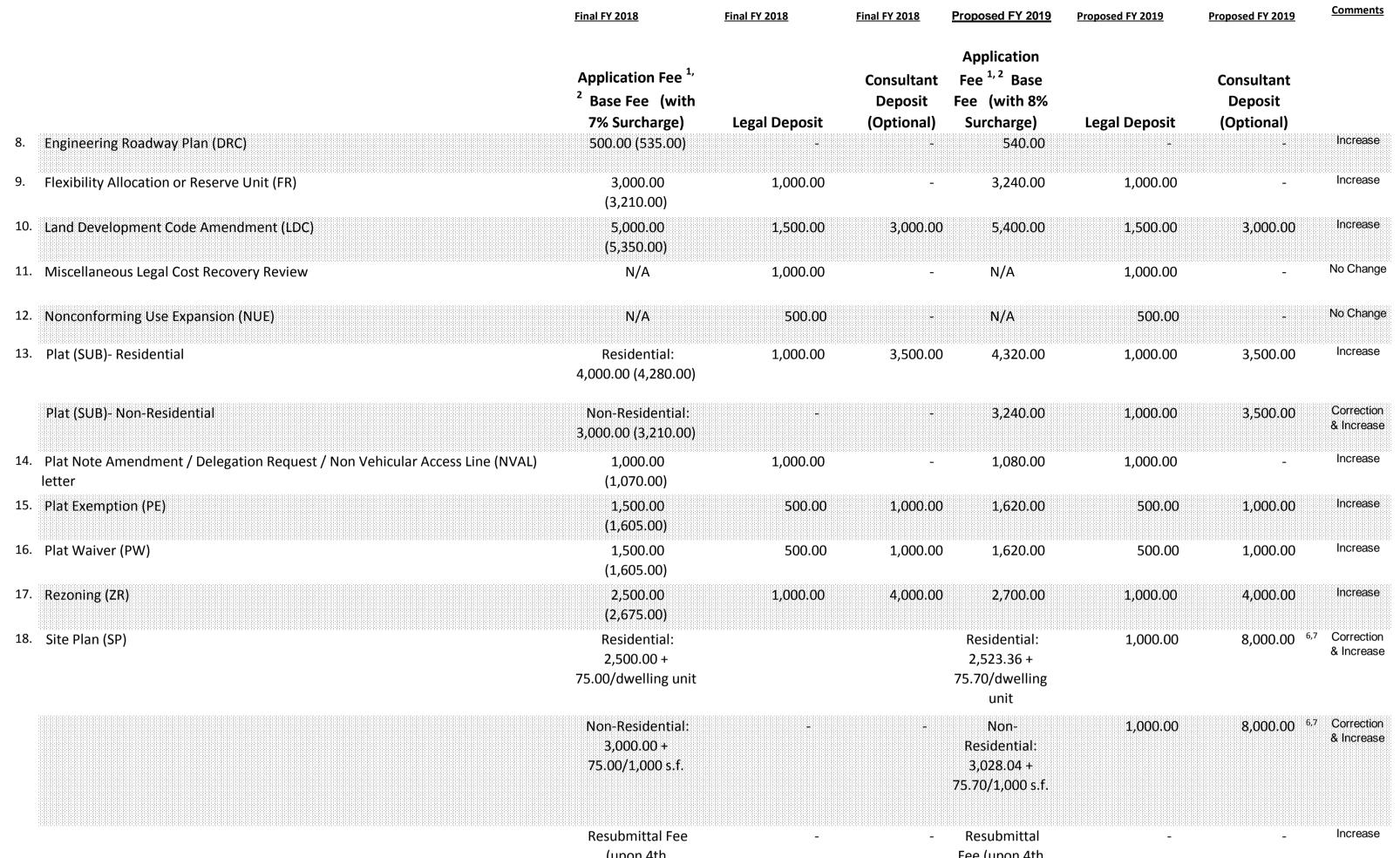
# **II. COMMUNITY AND ECONOMIC DEVELOPMENT DEPARTMENT - BUILDING PERMITS AND INSPECTION**

incurred. Maximum fee per each \$1,000,000.00 cost of construction shall be \$1,000.00. C. Plan Review Expedited fee- per discipline Per Hour 100.00 2. Meetings requested after initial plan review and prior to issuance of permit by architects, engineers, or their duly authorized agents \$75.00 minimum per hour per discipline. 3. Plan revisions, minimum per hour, per discipline and permitting 75.00 75.00 4. Application Processing Fee Digital 75.00 75.00 5. On-Line Submittal Processing Fee- Digital 100.00 6. Open Building Code Violation and Lien Searches a. Process in 5-7 business days b. Process in 2-4 business days- Expedited Service 200.00 75.00 75.00 75.00 75.00	
\$1,000.00.       Plan Review Expedited fee- per discipline       100.00         Per Hour       100.00         2.       Meetings requested after initial plan review and prior to issuance of permit by architects, engineers, or their duly authorized agents \$75.00 minimum per hour per discipline.       100.00         3.       Plan revisions, minimum per hour, per discipline and permitting       75.00       75.00         4.       Application Processing Fee       Digital       100.00         5.       On-Line Submittal Processing Fee- Digital       100.00         6.       Open Building Code Violation and Lien Searches       85.00       100.00         7.       Process in 5-7 business days       85.00       100.00         9.       Process in 5-7 business days       200.00       200.00         Wiscellaneous Fees       75.00       75.00       75.00         1.       Certificate of Occupancy, temporary certificate of occupancy, and certificate of completion, minimum       75.00       75.00         a.       3% of permit fee for Residential or whichever is greater       3%       3%       3%         b.       5% of permit fee for Commercial or whichever is greater       5%       5%       5%         2.       a.       Administrative Surcharge City Fees       7%       3%       3%	
c.       Plan Review Expedited fee- per discipline       100.00         Per Hour       100.00         2.       Meetings requested after initial plan review and prior to issuance of permit by architects, engineers, or their duly authorized agents \$75.00 minimum per hour per discipline.       75.00         3.       Plan revisions, minimum per hour, per discipline and permitting       75.00       75.00         4.       Application Processing Fee       75.00       75.00         5.       On-Line Submittal Processing Fee- Digital       100.00         6.       Open Building Code Violation and Lien Searches       85.00       100.00         7.       Open Suing Fee       200.00       200.00         Miscellaneous Fees       200.00       200.00       200.00         11.       Certificate of Occupancy, temporary certificate of occupancy, and certificate of completion, minimum       75.00       75.00         a.       3% of permit fee for Residential or whichever is greater       3%       3%         b.       5% of permit fee for Commercial or whichever is greater       3%       3%         b.       Administrative Fees - Notary Fees - per page       3.00       3.00         3.       Broward County Fee, per Section 43.1 of the Broward County Administrative Code Fee equal to the greater of \$2.00 of \$0.65 for each \$1,000.00, or any fraction thereof, of Total Con	
Per Hour       100.00         2.       Meetings requested after initial plan review and prior to issuance of permit by architects, engineers, or their duly authorized agents \$75.00 minimum per hour per discipline.       75.00         3.       Plan revisions, minimum per hour, per discipline and permitting       75.00         4.       Application Processing Fee       75.00         5.       On-Line Submittal Processing Fee- Digital       100.00         6.       Open Building Code Violation and Lien Searches       85.00       100.00         7       Process in 5-7 business days       85.00       100.00         9.       Process in 5-7 business days       85.00       100.00         9.       Process in 2-4 business days- Expedited Service       200.00         Miscellaneous Fees       75.00       75.00         1.       Certificate of Occupancy, temporary certificate of occupancy, and certificate of completion, minimum       75.00       75.00         2.       a. Administrative Surcharge City Fees       7%       8%         b.       Administrative Fees - Notary Fees - per page       3.00       3.00         3.       Broward County Fee, per Section 43.1 of the Broward County Administrative Code Fee equal to the greater of \$2.00 of \$0.65 for each \$1,000.00, or any fraction thereof, of Total Construction Value       0.005       0.005 <td></td>	
2.       Meetings requested after initial plan review and prior to issuance of permit by architects, engineers, or their duly authorized agents \$75.00 minimum per hour per discipline.         3.       Plan revisions, minimum per hour, per discipline and permitting       75.00       75.00         4.       Application Processing Fee       75.00       75.00         5.       On-Line Submittal Processing Fee- Digital       100.00         6.       Open Building Code Violation and Lien Searches       85.00       100.00         6.       Open Building Code Violation and Lien Searches       85.00       100.00         6.       Open Building Code Violation and Lien Searches       85.00       100.00         b.       Process in 5-7 business days       85.00       100.00         b.       Process in 2-4 business days- Expedited Service       200.00         Miscellaneous Fees       200.00       200.00         1.       Certificate of Occupancy, temporary certificate of occupancy, and certificate of completion, minimum       75.00       75.00         a.       3% of permit fee for Residential or whichever is greater       3%       3%       3%         b.       5% of permit fee for Commercial or whichever is greater       5%       5%         2.       a. Administrative Surcharge City Fees       7%       8%	n
architects, engineers, or their duly authorized agents \$75.00 minimum per hour per discipline.75.0075.003.Plan revisions, minimum per hour, per discipline and permitting75.0075.0075.004.Application Processing FeeDigital100.005.On-Line Submittal Processing Fee- Digital100.006.Open Building Code Violation and Lien Searches85.00100.007.Process in 5-7 business days85.00100.007.Process in 2-4 business days- Expedited Service200.00Miscellaneous Fees75.0075.001.Certificate of Occupancy, temporary certificate of occupancy, and certificate of completion, minimum75.007.3% of permit fee for Residential or whichever is greater3%3%9.5% of permit fee for Commercial or whichever is greater3%5%2.a.Administrative Surcharge City Fees7%8%b.Administrative Surcharge City Fees - per page3.003.003.Broward County Fee, per Section 43.1 of the Broward County Administrative Code Fee equal to the greater of \$2.00 of \$0.65 for each \$1,000.00, or any fraction thereof, of Total Construction Fund fee shall be square foot x 0.0050.0050.005	•
discipline.3.Plan revisions, minimum per hour, per discipline and permitting75.0075.004.Application Processing Fee75.0075.005.On-Line Submittal Processing Fee- Digital100.005.Open Building Code Violation and Lien Searches85.00100.006.Open Building Code Violation and Lien Searches85.00100.006.Open Building Code Violation and Lien Searches85.00100.007.Process in 5-7 business days85.00100.008.Process in 2-4 business days- Expedited Service200.00200.00Miscellaneous Fees1.Certificate of Occupancy, temporary certificate of occupancy, and certificate of completion, minimum75.0075.00a.3% of permit fee for Residential or whichever is greater3%3%3%b.5% of permit fee for Commercial or whichever is greater3%3,003.002.a.Administrative Surcharge City Fees7%8%b.Administrative Fees - Notary Fees - per page3.003.003.003.Broward County Fee, per Section 43.1 of the Broward County Administrative Code Fee equal to the greater of \$2.00 of \$0.65 for each \$1,000.00, or any fraction thereof, of Total Construction Value0.0050.0050.0054.Florida State Construction Fund fee shall be square foot x 0.0050.0050.0050.005	
3.       Plan revisions, minimum per hour, per discipline and permitting       75.00       75.00         4.       Application Processing Fee       75.00       75.00         5.       On-Line Submittal Processing Fee- Digital       100.00         5.       Open Building Code Violation and Lien Searches       85.00       100.00         6.       Process in 5-7 business days       85.00       100.00         b.       Process in 2-4 business days- Expedited Service       200.00         Miscellaneous Fees       75.00       75.00         1.       Certificate of Occupancy, temporary certificate of occupancy, and certificate of completion, minimum       75.00       75.00         a.       3% of permit fee for Residential or whichever is greater       3%       3%         b.       5% of permit fee for Commercial or whichever is greater       5%       5%         2.       a.       Administrative Surcharge City Fees       7%       8%         b.       Administrative Fees - Notary Fees - per page       3.00       3.00       3.00         3.       Broward County Fee, per Section 43.1 of the Broward County Administrative Code Fee equal to the greater of \$2.00 of \$0.65 for each \$1,000.00, or any fraction thereof, of Total Construction Value       0.005       0.005         4.       Florida State Construction Fund fee shall be squ	
4.       Application Processing Fee       75.00       75.00         5.       On-Line Submittal Processing Fee- Digital       100.00         6.       Open Building Code Violation and Lien Searches       85.00       100.00         a.       Process in 5-7 business days       85.00       100.00         b.       Process in 2-4 business days- Expedited Service       200.00         Miscellaneous Fees       75.00       75.00         1.       Certificate of Occupancy, temporary certificate of occupancy, and certificate of completion, minimum       75.00       75.00         a.       3% of permit fee for Residential or whichever is greater       3%       3%       3%         b.       Administrative Surcharge City Fees       7%       8%       5%         c.       a.       Administrative Fees - Notary Fees - per page       3.00       3.00       3.00         3.       Broward County Fee, per Section 43.1 of the Broward County Administrative Code Fee equal to the greater of \$2.00 of \$0.65 for each \$1,000.00, or any fraction thereof, of Total Construction Value       0.005       0.005       0.005	
4.Application Processing Fee75.0075.0075.005.On-Line Submittal Processing Fee- Digital100.005.Open Building Code Violation and Lien Searches85.00100.00a.Process in 5-7 business days85.00100.00b.Process in 2-4 business days- Expedited Service200.00Miscellaneous Fees1.Certificate of Occupancy, temporary certificate of occupancy, and certificate of completion, minimum75.0075.00a.3% of permit fee for Residential or whichever is greater3%b.5% of permit fee for Commercial or whichever is greater3%c.a.Administrative Surcharge City Fees7%b.Administrative Fees - Notary Fees - per page3.003.003.Broward County Fee, per Section 43.1 of the Broward County Administrative Code Fee equal to the greater of \$2.00 of \$0.65 for each \$1,000.00, or any fraction thereof, of Total Construction Value0.0050.0054.Florida State Construction Fund fee shall be square foot x 0.0050.0050.0050.005	No Cha
5.       On-Line Submittal Processing Fee- Digital       100.00         6.       Open Building Code Violation and Lien Searches       85.00       100.00         a.       Process in 5-7 business days       85.00       100.00         b.       Process in 2-4 business days- Expedited Service       200.00         Miscellaneous Fees       100.00       200.00         1.       Certificate of Occupancy, temporary certificate of occupancy, and certificate of completion, minimum       75.00       75.00         a.       3% of permit fee for Residential or whichever is greater       3%       3%       3%         b.       5% of permit fee for Commercial or whichever is greater       5%       5%       5%         2.       a.       Administrative Surcharge City Fees       7%       8%       8         b.       Administrative Fees - Notary Fees - per page       3.00       3.00       3.00         3.       Broward County Fee, per Section 43.1 of the Broward County Administrative Code       0.35       0.65       Fee equal to the greater of \$2.00 of \$0.65 for each \$1,000.00, or any fraction thereof, of Total Construction Value       0.005       0.005       0.005	
5.       On-Line Submittal Processing Fee- Digital       100.00         6.       Open Building Code Violation and Lien Searches       85.00       100.00         a.       Process in 5-7 business days       85.00       100.00         b.       Process in 2-4 business days- Expedited Service       200.00         Miscellaneous Fees       100.00       200.00         1.       Certificate of Occupancy, temporary certificate of occupancy, and certificate of completion, minimum       75.00       75.00         a.       3% of permit fee for Residential or whichever is greater       3%       3%       3%         b.       5% of permit fee for Commercial or whichever is greater       5%       5%       5%         2.       a.       Administrative Surcharge City Fees       7%       8%       8         b.       Administrative Fees - Notary Fees - per page       3.00       3.00       3.00         3.       Broward County Fee, per Section 43.1 of the Broward County Administrative Code       0.35       0.65       Fee equal to the greater of \$2.00 of \$0.65 for each \$1,000.00, or any fraction thereof, of Total Construction Value       0.005       0.005       0.005	No Cha
5.       Open Building Code Violation and Lien Searches       85.00       100.00         b.       Process in 5-7 business days       85.00       100.00         b.       Process in 2-4 business days- Expedited Service       200.00         Miscellaneous Fees       200.00         I.       Certificate of Occupancy, temporary certificate of occupancy, and certificate of completion, minimum       75.00         a.       3% of permit fee for Residential or whichever is greater       3%         b.       5% of permit fee for Commercial or whichever is greater       5%         c.       Administrative Surcharge City Fees       7%         b.       Administrative Fees - Notary Fees - per page       3.00       3.00         38.       Broward County Fee, per Section 43.1 of the Broward County Administrative Code Fee equal to the greater of \$2.00 of \$0.65 for each \$1,000.00, or any fraction thereof, of Total Construction Value       0.005       0.005         a.       Florida State Construction Fund fee shall be square foot x 0.005       0.005       0.005	
a.Process in 5-7 business days85.00100.00b.Process in 2-4 business days- Expedited Service200.00Miscellaneous FeesImage: Certificate of Occupancy, temporary certificate of occupancy, and certificate of completion, minimum75.0075.00a.S% of permit fee for Residential or whichever is greater3%3%b.5% of permit fee for Commercial or whichever is greater5%5%c.a.Administrative Surcharge City Fees7%8%b.Administrative Fees - Notary Fees - per page3.003.003.003.Broward County Fee, per Section 43.1 of the Broward County Administrative Code Fee equal to the greater of \$2.00 of \$0.65 for each \$1,000.00, or any fraction thereof, of Total Construction Value0.0050.0054.Florida State Construction Fund fee shall be square foot x 0.0050.0050.0050.005	
a.Process in 5-7 business days85.00100.00b.Process in 2-4 business days- Expedited Service200.00Miscellaneous FeesImage: Certificate of Occupancy, temporary certificate of occupancy, and certificate of completion, minimum75.0075.00a.S% of permit fee for Residential or whichever is greater3%3%b.5% of permit fee for Commercial or whichever is greater5%5%c.a.Administrative Surcharge City Fees7%8%b.Administrative Fees - Notary Fees - per page3.003.003.003.Broward County Fee, per Section 43.1 of the Broward County Administrative Code Fee equal to the greater of \$2.00 of \$0.65 for each \$1,000.00, or any fraction thereof, of Total Construction Value0.0050.0054.Florida State Construction Fund fee shall be square foot x 0.0050.0050.0050.005	
b. Process in 2-4 business days- Expedited Service       200.00         Miscellaneous Fees       1.         1.       Certificate of Occupancy, temporary certificate of occupancy, and certificate of completion, minimum         1.       Certificate of Occupancy, temporary certificate of occupancy, and certificate of completion, minimum         2.       a. 3% of permit fee for Residential or whichever is greater         3%       3%         b. 5% of permit fee for Commercial or whichever is greater       5%         2.       a. Administrative Surcharge City Fees         p.       Administrative Fees - Notary Fees - per page         3.       Broward County Fee, per Section 43.1 of the Broward County Administrative Code Fee equal to the greater of \$2.00 of \$0.65 for each \$1,000.00, or any fraction thereof, of Total Construction Value         4.       Florida State Construction Fund fee shall be square foot x 0.005       0.005	Incr
Miscellaneous Fees         1.       Certificate of Occupancy, temporary certificate of occupancy, and certificate of completion, minimum         75.00       75.00         a.       3% of permit fee for Residential or whichever is greater       3%         b.       5% of permit fee for Commercial or whichever is greater       5%         2.       a.       Administrative Surcharge City Fees       7%       8%         b.       Administrative Fees - Notary Fees - per page       3.00       3.00         3.       Broward County Fee, per Section 43.1 of the Broward County Administrative Code Fee equal to the greater of \$2.00 of \$0.65 for each \$1,000.00, or any fraction thereof, of Total Construction Value       0.005       0.005	
1.       Certificate of Occupancy, temporary certificate of occupancy, and certificate of completion, minimum       75.00       75.00         a.       3% of permit fee for Residential or whichever is greater       3%       3%         b.       5% of permit fee for Commercial or whichever is greater       5%       5%         2.       a.       Administrative Surcharge City Fees       7%       8%         b.       Administrative Fees - Notary Fees - per page       3.00       3.00         3.       Broward County Fee, per Section 43.1 of the Broward County Administrative Code fee equal to the greater of \$2.00 of \$0.65 for each \$1,000.00, or any fraction thereof, of Total Construction Value       0.005       0.005	
completion, minimum75.0075.00a. 3% of permit fee for Residential or whichever is greater3%b. 5% of permit fee for Commercial or whichever is greater5%5%5%2. a. Administrative Surcharge City Fees7%b. Administrative Fees - Notary Fees - per page3.003. Broward County Fee, per Section 43.1 of the Broward County Administrative Code0.356. Fee equal to the greater of \$2.00 of \$0.65 for each \$1,000.00, or any fraction thereof, of Total Construction Value4. Florida State Construction Fund fee shall be square foot x 0.0050.005	
completion, minimum75.0075.00a.3% of permit fee for Residential or whichever is greater3%b.5% of permit fee for Commercial or whichever is greater5%2.a.Administrative Surcharge City Fees7%b.Administrative Fees - Notary Fees - per page3.003.003.Broward County Fee, per Section 43.1 of the Broward County Administrative Code Fee equal to the greater of \$2.00 of \$0.65 for each \$1,000.00, or any fraction thereof, of Total Construction Value0.0054.Florida State Construction Fund fee shall be square foot x 0.0050.0050.005	
75.0075.00a. 3% of permit fee for Residential or whichever is greater3%3%b. 5% of permit fee for Commercial or whichever is greater5%5%2. a. Administrative Surcharge City Fees7%8%b. Administrative Fees - Notary Fees - per page3.003.003. Broward County Fee, per Section 43.1 of the Broward County Administrative Code Fee equal to the greater of \$2.00 of \$0.65 for each \$1,000.00, or any fraction thereof, of Total Construction Value0.0050.0054. Florida State Construction Fund fee shall be square foot x 0.0050.0050.0050.005	
<ul> <li>a. 3% of permit fee for Residential or whichever is greater</li> <li>b. 5% of permit fee for Commercial or whichever is greater</li> <li>5% 5%</li> <li>5%</li> <li>2. a. Administrative Surcharge City Fees</li> <li>b. Administrative Fees - Notary Fees - per page</li> <li>3.00</li> <li>3.00</li> <li>3.00</li> <li>3.00</li> <li>3.00</li> <li>3.00</li> <li>3.00</li> <li>3.00</li> <li>4. Florida State Construction Fund fee shall be square foot x 0.005</li> <li>0.005</li> </ul>	
b.       5% of permit fee for Commercial or whichever is greater       5%       5%         2.       a.       Administrative Surcharge City Fees       7%       8%         b.       Administrative Fees - Notary Fees - per page       3.00       3.00         3.       Broward County Fee, per Section 43.1 of the Broward County Administrative Code       0.35       0.65         Fee equal to the greater of \$2.00 of \$0.65 for each \$1,000.00, or any fraction thereof, of Total Construction Value       0.005       0.005	0 No Chi 6 No Chi
2. a. Administrative Surcharge City Fees       7%       8%         b. Administrative Fees - Notary Fees - per page       3.00       3.00         3. Broward County Fee, per Section 43.1 of the Broward County Administrative Code       0.35       0.65         Fee equal to the greater of \$2.00 of \$0.65 for each \$1,000.00, or any fraction thereof, of Total Construction Value       0.005       0.005	No Cha
b.Administrative Fees - Notary Fees - per page3.003.003.Broward County Fee, per Section 43.1 of the Broward County Administrative Code0.350.65Fee equal to the greater of \$2.00 of \$0.65 for each \$1,000.00, or any fraction thereof, of Total Construction Value0.0050.0054.Florida State Construction Fund fee shall be square foot x 0.0050.0050.005	
<ul> <li>Broward County Fee, per Section 43.1 of the Broward County Administrative Code 0.35 0.65 Fee equal to the greater of \$2.00 of \$0.65 for each \$1,000.00, or any fraction thereof, of Total Construction Value</li> <li>Florida State Construction Fund fee shall be square foot x 0.005 0.005</li> </ul>	6 Incr
Fee equal to the greater of \$2.00 of \$0.65 for each \$1,000.00, or any fraction thereof, of Total Construction Value         4.       Florida State Construction Fund fee shall be square foot x 0.005       0.005	No Cha
Fee equal to the greater of \$2.00 of \$0.65 for each \$1,000.00, or any fraction thereof, of Total Construction Value         4.       Florida State Construction Fund fee shall be square foot x 0.005       0.005	Incr
thereof, of Total Construction Value         4.       Florida State Construction Fund fee shall be square foot x 0.005       0.005	inci
4. Florida State Construction Fund fee shall be square foot x 0.005 0.005 0.005	
5. Florida State Radon Tax shall be square foot x 0.005 0.005	No Cha
5. Florida State Radon Tax shall be square foot x 0.005 0.005 0.005	
	, No Cha
Training and Continuing Education Food shall be 2 container \$100.00 of estimated	
<ol> <li>Training and Continuing Education Fees shall be 2 cents per \$100.00 of estimated value (20 cents per \$1000.00)</li> </ol>	
	No Cha
7. Removing, defacing, or obscuring Posted Notices shall be subject to a \$100.00 fine 100.00 100.00	
8. Building confirmation letter 200.00 200.00	
	0 No Cha
	) No Chi
9. Pool Safety Barrier Down Fine 100.00 100.00	5
	) No Cha
9.         Pool Safety Barrier Down Fine         100.00           10.         Garage Sale Permit <sup>1</sup> 15.00         15.00	) No Cha

### **II. COMMUNITY AND ECONOMIC DEVELOPMENT DEPARTMENT - BUILDING PERMITS AND INSPECTION**

	Final FY 2018	Proposed FY 2019	<b>Comments</b>
a. Fees for administrative research – (may be applied after the first 30 minutes of	75.00 per hour	75.00 per hour	<ul> <li>No Change</li> </ul>
research)			
12. Photocopies and CD/DVD1			
a. Single-sided (Letter size – 8.5" x 11") copy	.15 per copy	.15 per copy	No Change
b. Double-sided (Letter size – 8.5" x 11")	.20 per copy	.20 per copy	No Change
c. 11"x17" copy	1.00 per copy	1.00 per copy	No Change
d. 24"x36" copy	5.00 per copy	5.00 per copy	No Change
e. CD/DVD (if information is available in digital format) PDF or TIFF	6.00	6.00	No Change
All permit fees and inspection fees collected are non-refundable			
<sup>1</sup> Note: All Building Fees are subject to the Administrative Surcharge of 8%, except			
as otherwise noted			
http://www.commdev.miramar-fl.gov/building/			
Contract Processing Fee (Resident/Non-Resident)			

		<u>Final FY 2018</u>	<u>Final FY 2018</u>	<u>Final FY 2018</u>	Proposed FY 2019	Proposed FY 2019	Proposed FY 2019	<u>Comments</u>
А.	Application Fees	Application Fee <sup>1,</sup> <sup>2</sup> Base Fee (with 7% Surcharge)	Legal Deposit	Consultant Deposit (Optional)	Application Fee <sup>1, 2</sup> Base Fee (with 8% Surcharge)	Legal Deposit	Consultant Deposit (Optional)	
1.	Application Type Abandonment of Right-of-Way (AR)	2,500.00	1,000.00	1,000.00	2,700.00	1,000.00	1,000.00	Increase
2. 3.	Alcohol Beverage License Review (ABL) - permanent Alcohol Beverage License Review (ABL) - Temporary (1 to 3 day license)	(2,675.00) 100.00 (107.00) 50.00 (53.50)	-	-	108.00 54.00	-	-	Increase Increase
4. 5.	Temporary Alcohol Consumption Permit (TAC) Appeal of Decision / Determination (APP)	50.00 (53.50) 1,000.00 (1,070.00)	- 1,000.00	<b>-</b>	54.00 1,080.00	- 1,000.00	-	Increase
6. 7.	Applicant Continuance Request ( <i>Plus re-advertising</i> ) Applicant Extension Request for Expiring Approvals [Site Plan SPX; Conditional Use CUX; Variance VRX]	1,000.00 (1,070.00) 1,000.00 (1,070.00)	500.00 500.00	-	1,080.00 1,080.00	500.00 500.00	-	Increase Increase
8. 9.	Re-approval of Expired Conditional Use (RCU) Re-approval of Expired Site Plan (RSP)	same as Conditional Use same as Site Plan or Site Plan Amendment	-	-	same as Conditional Use same as Site Plan or Site Plan	-	-	No Change No Change
	Re-approval of Expired Variance (RVR) Resolution Modification of Condition(s) of Approval (RM)	same as Variance 1,000.00	+ 1,000.00	-	Amendment same as Variance 1,080.00	- 1,000.00	-	No Change Increase
В.	Application Fees Community Appearance Board (CAB) NOTE: Consultant Deposits are REQUIRED	(1,070.00)						
1.	for all Medium-Scale and Large-Scale CAB applications. (1) Small Scale (Repainting) (RPT)	50.00 (53.50)	-	-	54.00	-	-	Increase
	(2) Medium Scale (3) Large Scale	500.00 (535.00) 1,000.00 (1,070.00)	500.00 <sup>11</sup> 500.00	500.00 1000.00 (Commercial up to 10,000	540.00 1,080.00	500.00 <sup>11</sup> 500.00	500.00 1000.00 (Commercial up to 10,000	Increase Increase
				SF) 1,500.00 (Commercial 10,000+ SF) 1,500.00 (Residential)	1,080.00 1,080.00		SF) 1,500.00 (Commercial 10,000+ SF) 1,500.00 (Residential)	Correction & Increase Correction & Increase
2. 3.	Comprehensive Plan Amendment (CPA) (Text) Land Use Plan (Map) Amendment (LUPA) less than 10 acres	7,500.00 (8,025.00) <10.0 acres: 6,500.00	1,000.00 1,000.00	3,000.00 3,000.00	8,100.00 7,020.00	1,000.00 1,000.00	3,000.00 3,000.00	Increase Increase
	Land Use Plan (Map) Amendment (LUPA)- 10-40 acres Land Use Plan (Map) Amendment (LUPA)- 40+ acres	(6,955.00) 10.0-40 acres: 9,000 (9,630.00) 40+ acres: 12,000 (12,840.00)	-	4,000.00 5,000.00	9,720.00 12,960.00	1,000.00	4,000.00 5,000.00	Correction & Increase Correction & Increase
4. 5.	Conditional Use (CU) Declaration of Covenants and Restrictions	3,000.00 (3,210.00) 50.00 (53.50)	1,000.00 250.00	<b>1,500.00</b> -	<b>3,240.00</b> 54.00	1,000.00 250.00	1,500.00 -	Increase Increase
6. 7.	Developer's Agreements (DAG) Development of Regional Impact (DRI) less than 10 acres	2,500.00 (2,675.00) 7,500.00 (8,025.00)	1,000.00	1,000.00 5,000.00	2,700.00 4,320.00	1,000.00 1,000.00	1,000.00 3,000.00	Increase Correction & Increase
	Development of Regional Impact (DRI)- 10-40 acres. NOPC (substantial deviation) Development of Regional Impact (DRI)- 40+ acres. NOPC (substantial deviation)	NOPC (substantial deviation): 5,000.00 (5,350.00) NOPC (non- substantial deviation): 4,000.00 (4,210.00)	-	4,000.00 3,000.00	5,400.00 8,100.00	1,000.00	4,000.00	Correction & Increase Correction & Increase
		.,						



	(upon 4th submittal): Residential: 2,500.00 Non-Residential: 3,000.00	Fee (upon 4th submittal): Residential: \$2,523.36 Non- Residential: \$3,028.04	
19. Site Plan Amendment (SPA)- Minor Site Plan Amendment (SPA)- Major Residential	Minor: 1,000.00 (1,070.00) Major: Residential: 1,500.00 (1,605.00) plus 75.00 per dwelling unit and/or 75 per additional 1,000 s.f.	1,080.00 500.00 3,000.00 1,620.00 plus 75.70 per dwelling unit and/or 75 per additional 1,000 s.f.	- Increase 500.00 3,000.00 Increase
Site Plan Amendment (SPA)- Major Non-Residential Site Plan Amendment Resubmittal Fee (upon 3rd submittal):	Major: Non- Residential: 2,000.00 (2,140.00) plus 75.00 per dwelling unit and/or 75 per additional 1,000 s.f. Resubmittal Fee (upon 3rd Submittal): 2,500.00	500.00       3,000.00       2,160.00 plus         75.70 per       dwelling unit         and/or 75 per       additional         1,000 s.f.       1,000 s.f.	500.00 3,000.00 Increase
<ul><li>20. Temporary Sign Permit (TSP)</li><li>21. Temporary Use (TUP)</li></ul>	50.00 (53.50) Minor Special Events: 75.00 (80.25)	- 54.00 500.00 - Minor Special Events: 81.00	_ No Change Correction & Increase
	Commercial: 500.00 (535.00) PODS (50.00), PODS Company Annual Permit Fee (500.00)	500.00       -       Commercial: 540.00         500.00       -       PODS (50.47), PODS Company Annual Permit Fee (504.67)	- Correction & Increase - Correction & Increase
22. Trafficways (TRW)	7,500.00	1,000.00 5,000.00 8,100.00	1,000.00 5,000.00 <sup>Increase</sup>



	Final FY 2018	Final FY 2018	Final FY 2018	Proposed FY 2019	Proposed FY 2019	Proposed FY 2019 Co	omments
23. Tree Removal/Relocation Permit (Commercial)	Application Fee <sup>1,</sup> <sup>2</sup> Base Fee (with 7% Surcharge) 75.00 (80.25 for 1- 6 trees); 6.00 for each additional tree	Legal Deposit -	Consultant Deposit (Optional) -	Application Fee <sup>1, 2</sup> Base Fee (with 8% Surcharge) 81.00 for 1-6 trees; \$6.06 for each additional tree	Legal Deposit -	Consultant Deposit (Optional) - In	ncrease
<ul> <li>24. Tree Removal/Relocation Permit (Residential)</li> <li>25. Tree Removal/Relocation Permit (Residential)</li> </ul>	50.00 (53.50 for 1- 2 trees); 6.00 for each additional tree 75.00 (80.25 for 3- 6 trees); 6.00 for each additional tree	-	-	54.00 for 1-2 trees 81.00 for 3-6 trees; \$6.06 for each additional tree	-		ncrease
<ol> <li>Zoning Relief Procedure (ZRP)</li> <li>a. Homeowner Variance (HVR) - Public Hearing</li> </ol>	500.00 (535.00) 250.00	1,000.00 150.00 (homeowner)	÷	540.00 250.00 ⁵	1,000.00 150.00 (homeowner)		o Change
b. Homeowner Variance (HVR) - Administrative c. Variance (VAR)	2,140.00	1,000.00 all others 2,140.00	1,000.00 1,000.00	150.00 <sup>5</sup> 2,160.00	- 1,000.00	& 1 1,000.00 <sup>Co</sup>	orrection Increase orrection Increase
<ul><li>28. Cure Plan Variance (CVR)</li><li>29. Vacation of Easement (VE)</li></ul>	2,000.00 (2,140.00) 2,500.00 (2,675.00)	1,000.00 1,000.00	1,000.00 1,000.00	2,160.00 2,700.00	1,000.00 1,000.00	-,	ncrease
<ul> <li>30. Zoning Confirmation Letter (ZL) - Simple</li> <li>Zoning Confirmation Letter (ZL) - Complex</li> </ul>	50.00 (53.50) minor letters 200.00 (214.00) more complex	-	-	54.00 216.00	-		ncrease ncrease
<ul><li>31. Flood Determination Letters (FL)</li><li>32. Recording Fees (Broward County)</li></ul>	letter 25.00 18.50 per first 2	-	-	25.23 18.67 per first <sup>12</sup>	-		ncrease

2 pages pages 75.00 (80.25) upon <sup>13</sup> 81.00 upon <sup>13</sup> -\_ initial submittal; initial

75.00 (80.25) for

each additional hour of staff review

time or portion

thereof

150.00

34. Zoning Certificate of Use (ZCU)

33. DRC Site Plan/CAB Revision (SPR/CAR)

35. Telecommunication Development Applications	Site Plan	8,000.00 for	Required for	2,160.00	8,000.00 for	Required for	Decrease
	Amendment:	proposed tower;	CAB: 500.00		proposed tower;	CAB: 500.00	
	2,000.00 (includes	2,500.00 for	Optional for		2,500.00 for	Optional for	
	site plan base fee +	antenna array	Site Plan		antenna array	Site Plan	
	7% + Engineering	for co-location	Amendment:		for co-location	Amendment:	
	Review fee for Site	or exception	2,000.00 (for		or exception	2,000.00 (for	
	Plan Amendment	pursuant to LDC	Site Plan		pursuant to LDC	Site Plan	
	(107.00) (2,247.00)	Section 814.7	Amendment		Section 814.7	Amendment	
			and any			and any	
			Variance(s)			Variance(s)	
			and			and	
			Conditional			Conditional	
			Uses, if			Uses, if	
			applicable)			applicable)	
				en e			



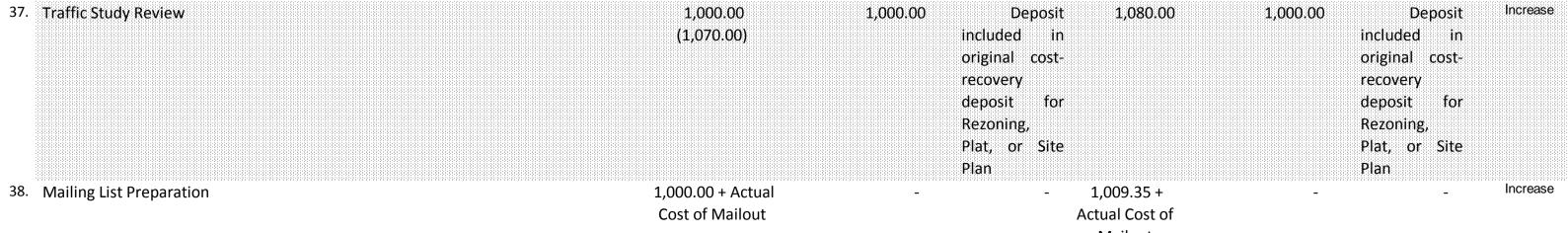
36. Telecommunication Required Consultant Review

1,000.00

1,000.00 No Change

Increase

Increase



Mailout

submittal; 81.00 for each

additional hour

of staff review

time or portion thereof

151.40

		<u>Final FY 2018</u>	<u>Final FY 2018</u>	<u>Final FY 2018</u>	Proposed FY 2019	Proposed FY 2019	Proposed FY 2019	<u>Comments</u>
		Application Fee <sup>1,</sup> <sup>2</sup> Base Fee (with		Consultant Deposit	Application Fee <sup>1, 2</sup> Base Fee (with 8%		Consultant Deposit	
39. 40.	Community Meeting Fee No-Fee Operational License (NOL)	<b>7% Surcharge)</b> 150.00 per hour (minimum 1/2 hour)	Legal Deposit	(Optional) -	Surcharge) 151.40 per hour (minimum 1/2 hour)	Legal Deposit	(Optional) -	Increase No Change
	Special Surveys (GIS)	Initial fee of 500.00; hourly rate of 75.00 per hour for every hour of staff time 50.00 (53.00)	-	-	Initial fee of 504.67; hourly rate of 75.70 per hour for every hour of staff time 162.00	-	-	Increase
43.	Copies: (1) 8 1/2 x 11"	.15 per sheet	-	-	.15 per sheet ⁵	-	-	No Change
	<ul><li>(2) 8 1/2 x 11" double-sided</li><li>(3) 11 x 17"</li></ul>	.20 per 2-sided sheet 1.00 per sheet	-	-	.20 per 2-sided <sup>5</sup> sheet 1.00 per sheet <sup>5</sup>	-	-	No Change No Change
44.	(4) 24 x 36" Maps: (1) Zoning District Map	5.00 per sheet 3.00 per page 18.00 per set of 6	-		5.00 per sheet <sup>5</sup> 3.00 per page <sup>5</sup> 18.00 per set <sup>5</sup>	+	-	No Change No Change No Change
	(2) Land Use Plan Map	pages 3.00 per page 9.00 per set of 3	-	-	of 6 pages 3.00 per page <sup>5</sup> 9.00 per set of <sup>5</sup>	-	-	No Change No Change
45. 46.	Fees for administrative research and any other applications not referenced herein – (may be applied after the first 30 minutes of research) Letter of Stipulation (LS) (Zoning) plus Recording Fees	pages 75.00 per hour 10.00	-	-	3 pages 75.00 per <sup>5</sup> hour 10.00 <sup>5</sup>	-	-	No Change No Change
	Envelopes for mailed notices (500 per box) Extended Hours License (Alcoholic Beverages)	45.00 per Box (may be pro-rated) 250.00	- 250.00	-	45.00 per Box <sup>5</sup> (may be pro- rated) 252.34	- 1,070.00	-	No Change increase
48.	DRC/CAB review)	75.00 (80.25) 500.00 (535.00)	- 300.00	-	81.00	- 300.00	-	No Change No Change New
49. 50.	Vacation Rental Standard Registration (per unit), includes first inspection Vacation Rental Annual Renewal Registration (per unit)				324.00 162.00			New
51.	Vacation Rental Annual Safety Inspection, Reinspection and No-show Inspection (per unit)				81.00		-	New
52.	Vacation Rental Late Registration (per unit)				81.00		-	New
	<b>NOTES</b> <sup>1</sup> Except as otherwise noted, an additional 8% surcharge shall be added to the fee ( <i>Per Ordinance 00-13</i> ).							
	<sup>2</sup> Mixed-use development in the TOC will receive a 50% reduction in application costs. This does not apply to completely residential or commercial projects.							
	<ul> <li><sup>3</sup> Revisions that do not require a change in the location of the building or change in the pattern or location of traffic circulation.</li> <li><sup>4</sup> Applies only to those amendments meeting criteria for exception to City</li> </ul>							
	Commission approval pursuant to LDC 311 Table 4. Site plan amendments requiring City Commission approval are required to submit fees associated with a new site plan.							
	<sup>5</sup> Exempt from the 8% surcharge. <sup>6</sup> Subject to Traffic Study review fee of \$1,070,00							
	<ul> <li><sup>6</sup> Subject to Traffic Study review fee of \$1,070.00.</li> <li><sup>7</sup> Mixed-use project applications will be subject to the higher rate with respect to differing residential and non-residential rates. The base fee shall be \$2,500.00 plus the rate for commercial square footage plus the rate for dwelling units.</li> </ul>							
	<sup>8</sup> Nonprofit organizations may request a fee waiver.							

<sup>8</sup> Nonprofit organizations may request a fee waiver. <sup>9</sup> TUPs for minor special events or sidewalk sales for businesses.

	Final FY 2018	<u>Final FY 2018</u>	<u>Final FY 2018</u>	Proposed FY 2019	Proposed FY 2019	Proposed FY 2019	<u>Comments</u>
	Application Fee <sup>1,</sup> <sup>2</sup> Base Fee (with		Consultant Deposit	Application Fee <sup>1, 2</sup> Base Fee (with 8%		Consultant Deposit	
	7% Surcharge)	Legal Deposit	(Optional)	Surcharge)	Legal Deposit	(Optional)	
<sup>10</sup> Subject to Staff determination based on amount of research involved.							
<sup>11</sup> If required to go to City Commission for approval.							
<sup>12</sup> For letters of Stipulation, Variances, etc. Subject to change (Broward County's Fee).							
<sup>13</sup> For minor revisions (as determined by staff) to an approved site plan and/or							
CAB application, that do not involve Fire or Engineering issues; subject to Broward							
County landscaping inspector review time, if applicable.							

<sup>14</sup> Subject to Community Meeting Facility Fee for nighttime meetings required by the application process.

C.	Impact Fees	<u>Final FY 2018</u>	<u>Final FY 2018</u> Commercial (per non-	Proposed FY 2019	Proposed FY 2019 <u>Comments</u> Commercial (per non-
		Residential (per	••	Residential (per	residential
		dwelling unit)	square foot)	dwelling unit)	square foot)
	All impact fees are subject to an additional 3% administrative fee (Section 2-225.5 of				
	the City of Miramar Code).				
	- Import Food				
	a. Impact Fees				
	Police	479.00	0.37	543.00	0.42 Increase
	Fire Protection	442.00	0.44	474.00	0.47 Increase
	b. Recreation (applies to dwelling units only)				
	1 bedrooms	475.00		475.00	No Change
	2 bedrooms	876.00		876.00	No Change
	3 bedrooms	1,277.00		1,277.00	No Change
	4 bedrooms	1,678.00		1,678.00	No Change
	5 bedrooms 6 bedrooms	2,079.00		2,079.00	No Change
	Each additional bedroom over 6 bedrooms	<b>2,480.00</b> 401.00		2,480.00 401.00	No Change No Change
		-01.00		-01.00	No onange
	c. Community Parks Land Dedication Requirement (applies to dwelling units only not				
	covered by an approved Park Agreement)				
	1 bedrooms	753.00		753.00	No Change
	2 bedrooms	1,389.00		1,389.00	No Change
	3 bedrooms	2,025.00		2,025.00	No Change
	4 bedrooms	2,661.00		2,661.00	No Change
	5 bedrooms	3,298.00		3,298.00	No Change
	6 bedrooms	3,934.00		3,934.00	No Change
	Each additional bedroom over 6 bedrooms	636.00		636.00	No Change

### **IV. CONSTRUCTION AND FACILITIES MANAGEMENT**

		<u>Final FY 2018</u>	Proposed FY 2019	<u>Comments</u>
A.	Schematic Engineering Review Fees			
	Fee: % Surcharge on Total Review Fees	79	% 8%	Increase
	Site plan and Subdivision Plat:			
	Site area up to two (2) Acres:	600.00	) 600.00	No Change
	Two to ten Acres:	1,500.00		No Change
	Over ten acres:	1,500.00	-	No Change
	plus a per acre charge of:	100.00		No Change No Change
	Perimeter Plat and Plat Waiver applications: Amendment to site plan:	300.00		No Change
	Temporary Use Permit:	300.00		No Change
	Conditional Use:			
	Abandonment of Right-Of-Way/Easement:	1,200.00	) 1,200.00	No Change
	Land Use Plan Amendment:	1,500.00	1,500.00	No Change
	Resolution Modification of Condition(s) of Approval (Engineering Related)	1,000.00	1,000.00	No Change
	Traffic Signalization Agreement	1,200.00		No Change No Change
	Park Agreement Review of Schematic Engineering Plans after third submittal	1,100.00 300.00		No Change
		500.00	500.00	C
В.	Final Engineering Plan Review (Based on Engineer's Cost Estimate)			
	Fee: % Surcharge on Total Review Fees	79		Increase
	Fee: For cost up to \$100,000.00	400.00		No Change No Change
	Fee: For cost between \$100,000.00 and \$300,000.00 Fee: For cost in excess of \$300,000.00	1,200.00 1,200.00	-	No Change
			of 2.00/1,000.00 of	
			of cost in excess of	
		300,000.0	0 300,000.00	
	Additional review after the third submittal requires a fee of:	1,000.00	) 1,000.00	No Change
	Each Revision after construction permit has been issued:	600.00		No Change
	Final Engineering plan approval is valid for six months. If construction permit is not secured withi	n		
	this time frame new review with fee will be required			

this time frame, new review with fee will be required.

C. Site Work and Construction Permits (Based on cost of construction from Contractor's Bid Documents)

Fee: % Surcharge on total permit fees	7.00%	8.00%	Increase
Fee: % Of the cost of construction up to \$500,000.00	7.00%	7.00%	No Change
Fee: Cost over \$500,000.00	7.00%	7.00%	No Change
Lake Excavation			
Fee: % Surcharge on permit fees	7.00%	8.00%	Increase
Fee: Per cubic yard of the excavated material	0.01	0.01	No Change
Re-inspection (Retesting)			
Fee:	200.00	200.00	No Change
Overtime Inspection			
Fee: for two hours	200.00	200.00	No Change
Service Agreement (Water and Sewer):	200.00	200.00	No Change
Hold Harmless Agreement:	400.00	400.00	No Change
Service letter for water and sewer availability:	100.00	100.00	No Change
	400.00	400.00	No Change

Commencement of any work for which a permit under this section is required, but has not been secured, will result in a fine of \$500 plus the permit fee will be doubled.

# **IV. CONSTRUCTION AND FACILITIES MANAGEMENT**

	<u>Final FY 2018</u>	Proposed FY 2019	<u>Comments</u>
<b>NOTE:</b> Resolution 07-214 authorized the City Manager, on October 1st of every year, beginning 2008, increase the fees in accordance with the Municipal Cost Index published by American City and Count unless otherwise instructed by the City Commission.			
Estoppel Certificate:		450.00	New
Water and Wastewater Impact Fees (*) On October 1 of every year, the fees are to be revised in accordance with the adjustment formu and escalation provisions of the City of Miramar Code Sec. 21-197	JIa		
a. Impact Fees Water	3,484.32	*	TB Increased
Wastewater	3,497.80	*	TB Increased
b. Developers who had balance ERC's in Assessment Program			
Water Wastewater	586.94 391.99	*	TB Increased TB Increased
Road Cut			
Fee: Per Lane up to 5 years old	5,000.00	5,000.00	No Change
Fee: Per Lane over 5 years old	3,500.00	3,500.00	No Change
Fee: Per Lane over 10 years old	2,000.00	2,000.00	No Change

		Final FY 2018	Proposed FY 2019	<u>Comments</u>
Mira	mar Cultural Center Fees and Charges			
NOTE:	Published rates may fluctuate according to market conditions.			
	Changes to these rates will be made by City Manager approval.			
A.	Banquet Hall Rates: (includes rent and service package*)			•
	Miramar Resident/Non-Profit Rates 1500 Sq.Ft Non Miramar Resident/Commercial/No-Profit Rates 1500 Sq.Ft	643.00 768.00	950.00 1,100.00	Increase Increase
	Miramar Resident/Non-Profit Rates 3000 Sq.Ft.	1,272.00	1,600.00	Increase
	Non Miramar Resident/Commercial Rates 3000 Sq.Ft. Miramar Resident/Non-Profit Rates 4500 Sq.Ft.	1,536.00 1,908.00	1,900.00 2,250.00	Increase Increase
	Non Miramar Resident/Commercial Rates 4500 Sq.Ft.	2,304.00	2,700.00	Increase
	Full Kitchen Rental Full Kitchen Rental add-on (with Banquet Hall rental only)		1,750.00 500.00	New New
	Additional Rental Hour Per Hour in Excess of 8 Hours	75.00	75.00	No Chang
	Overtime Fee (per hour)		120.00	New
В.	Town Center Plaza Rates:			N1-
	Town Center Town Center Plaza rental add-on (limited use and with Banquet Hall rental only)	500.00	2,500.00 500.00	New No Chang
~				
C.	Botanical Garden Rates Miramar Resident/Commercial /Non-Profit Rates	350.00	350.00	No Chang
	Non Miramar Resident/Commercial/No-Profit Rates	400.00	400.00	No Chang
D.	Town Center City Hall Chambers w/Lobby Rates:			
	Miramar Resident/Non-Profit Rates- Non Miramar Resident/Commercial Rates-	950.00 1,150.00		Moved Moved
	Additional Rental Hours per hour	75.00		Moved
	Staff Cost per hour for building maintenance MIS per hour	35.00 40.00		Moved Moved
	2 Janitorial Staff per hour	25.00		Moved
	Charge for Air Conditioner usage after city hours	815.00		Moved
D.	MCC Beverage Packages: Soda Bar	5.95	5.95	No Chang
	Soda & Juice Bar	9.95		No Chang
	Beer & Wine Open Bar Full Open Bar	19.95 24.95	19.95 24.95	No Chang No Chang
	Premium Open Bar	34.95		No Chang
Е.	Additional Banquet/ Food & Beverage Fees:			
	Credit Card Processing Fee	2%		No Chang
	Banquet Hall Service Fee Small Wares (per person)	15%	5 15% 5.00	No Chang New
	Insurance			Correctior
F.	<b>Theater Rental Rates</b> (includes rent, service package*, limited equipment and box office service			
	fee)			
	Package A -Miramar/Non-Profit Rate Theatre Rental up to 12 Hours Package A -Non-Miramar/Commercial Rate Theatre Rental up to 12 Hours	525.00	2,250.00 2,425.00	Increase New
	Package B - Miramar/Non-Profit Rate Theatre Rental up to 12 Hours	700.00	3,050.00	Increase
	Package B -Non-Miramar/Commercial Rate Theatre Rental up to 12 Hours Rental Rate per hour beyond 12 hours	100.00	3,225.00 100.00	New No Chang
	Rehearsal Day Miramar/Non-Profit Rate per 6 Hours, no performance, no audience	262.50	1,125.00	Increase
	Rehearsal Day Non-Miramar/Commercial Rate per 6 Hours, no performance, no audience	350.00	1,125.00	Increase
	Dance Studio - 12 hours	100.00	100.00	No Change

Service Package for rental for 6 hours of company presence including performance         600.00         No.00	V. CULIURAL		<u>Final FY 2018</u>	Proposed FY 2019	<u>Comments</u>
Service Package, per additional hour over 6 with company present but not including performance         75.00         75	Art Cla	issroom - 4 hours	100.00	100.00	No Change
Police If required per hour, 4 hour minimum       65.00/hour       65.00/hour       90.00         Additional Rental Hour in Excess of 6 hour Rehearsal rental or 12 hour performance rental       100.00       100.00       No.00         Sames Palage to be lifed at actual durges for Seathly, Foliat, Cleaning and Front of Hours if actual durges are in exceed down       60.00.00       Mo.00       No.00         Additional Rental Theater Fees:       60.00.00       Mo.00       Mo.00.00       Mo.00.00       Mo.00.00         Additional Rental Theater Fees:       60.00.00       Mo.00.00					No Change No Change
Public built of the status of or both instructure of the built of the bui	Police	if required per hour, 4 hour minimum	65.00/hour	65.00/hour	No Change No Change No Change
access of Service Procinge Harter Foes:         Additional Theater Foes:         00000         N           Add on Service Prackage*         00000         N           Insurance         20000         N           Credit Card Processing Fee         2%         2%         2%         2%           M         Meeting and Reception Package         24000         N         N           Meeting and Reception Package         2405         Deater Package         2400         Deater Package         2400         Deater Package         2400         Deater Package	Additic	Shar Kentar Hour in Excess of 6 hour Kenearsar rentar of 12 hour performance rentar	100.00	100.00	
Add on Service Package*       600.00       No         Insurance       400.00       No         Credit Card Processing Fee       2%       2%         4.       Meeting and Reception Package       82.50       Do         Meeting Package A       14.45       Package       82.50       Do         Meeting Package B       24.45       Do       Package       84.95       Do         Meeting Package C       84.95       Do       Package       90.00					
Insurance Industry Package (Minimum Packages) Meeting Package A (Meeting Package A (Meeting Packages A (Meeting Package C (Mee	5. Additio	onal Theater Fees:			
Credit Circl Processing Fee     24     24     24     24     24     24     24     24     24     064       Meeting Package A     34-95     04     04     04     04     04       Meeting Package A     34-95     04     04     04     04     04       Meeting Package A     34-95     04     04     04     04     04       Meeting Package B     34-95     04 <td< td=""><td>Add or</td><td></td><td></td><td></td><td>New</td></td<>	Add or				New
meccanis in increase both reader.         82.59         base           Hencendal Toockage A         14.455         base           Mecting Package A         14.455         base           Mecting Package C         38.95         base           Platinum Package C         38.95         base           Adl weedling package require a minimum of 75 guests. Custom Package, can be created upon request.         base           Lighting - In house         100.00/daily         100.00/daily         100.00/daily           Lighting - In house         100.00/daily         100.00/daily         100.00/daily         100.00/daily           Sound - In house         100.00/daily         100.00/daily         100.00/daily         100.00/daily         100.00/daily           Sound - In house         100.00/daily         100.00/daily         100.00/daily         100.00/daily         100.00/daily           Concert Sound package         100.00/daily         100.00/daily<			2%		No Change
Minesting Package A         11.445         Internet           Minesting Package A         12.445         Dei           Minesting Package C         34.45         Dei           Patimum Package (with food stations)         115.00         Dei           All weidding packages require a minimum of 75 guests. Custom Packages can be created upon request         Dio         Dio           All weidding packages require a minimum of 75 guests. Custom Packages can be created upon request         Dio         Dio           All weidding packages require a minimum of 75 guests. Custom Packages can be created upon request         Dio         Dio           All weidding packages require a minimum of 75 guests. Custom Packages can be created upon request         Dio         Dio           I guipment Rental (per day) & Labor:         250.00/ weekly         Soud)         Dio           Lighting - In house         100.00/day ger         Soud)         Soud)         Dio           Sound - in house         100.00/day in the custom package         100.00/day in the custom package         Soud)         Dio           Cancert Sound package         100.00/day in the custom package         Soud)			<u> 27 50</u>		Delete
Meeting Fackage C     1997       Platinum-Rackage (with food stattons)     115.00       All wedding package: require a minimum of 75 guests. Custom Packages can be created upon request     100.00/daily       All wedding package: require a minimum of 75 guests. Custom Packages can be created upon request     100.00/daily       I guignent Rental (per day) & Labor:     100.00/daily of 0.000       Lighting - In house     100.00/daily       Follow Spot     S0.00 /day per       Sound - In house     100.00/daily       Sound - In house     100.00/daily       Concert Sound package     100.00/daily       Concert Sound package     100.00/daily       Orchestra Shell     150.00       Conductor Podium     50.00       Orchestra Setilg     50.00       Vitte Scrim     35.00/day       Black Scrim     35.00/day       Sould Stattons     35.00/day       White Scrim     50.00       3 color Star Drop     50.00       Stattorphones     75.00	Meetir	<del>ng Package A</del>	<del>14.95</del>		Delete
All wedding packages require a minimum of 75 guests. Custom Packages can be created upon request         Permission           4.         Equipment Rental (per day) & Labor: Lighting - In house         100.00/daily         100.00/daily         00.00/daily         No Cr 250.00/ weekly         No Cr           Follow Spot         50.00 / weekly         250.00 / weekly         50.00         Cere Spot         Cere Spot         Cere Spot         Sourd         100.00/daily         No Cr         Sourd         Sourd         Sourd         Sourd         100.00/day         No Cr         Sourd					Delete Delete
Equipment Rental (per day) & Labor: Lighting - In house         100.00/daily         100.00/daily         No Cr           Follow Spot         S0.00 /day per spot.         S0.00 /day per spot.         S0.00 /day per spot.         S0.00 /day per spot.         S0.00 /day ver spot.         S0.00 /day ver spor spot.         S0.00 /day ver spot.					Delete Delete
Lighting - In house         100.00/daily         100.00/daily         No Cl 250.00/ weekly           Föllow Spot         50.06 /day per spot         50.06 /day per spot         50.00         Cörre           Sound - in house         100.00/day         100.00/day         100.00/day         No Cl           Sound - in house         100.00/day         100.00/day         100.00/day         No Cl           Concert Sound package         100.00/day         100.00/day         No Cl           Orchestra Shell         150.00         150.00         No Cl           Concluctor Podium         50.00         Sound         105.00         Corco           Orchestra Sating         50.00         Sound         100.00/day         35.00         Corco           Handheld Wireless Microphones         35.00/day         35.00         Corco					
Follow Spot         So.00 /day er spot         So.00 /day er		ig - In house	. ,		No Change
Sound - in house         100.00/day         100.00/day         No Cr           Concert Sound package         100.00/daily         100.00/daily         100.00/daily         No Cr           Orchestra Shell         100.00/daily         100.00/daily         No Cr           Conductor Podium         150.00         No Cr         150.00         No Cr           Orchestra Shell         150.00         Sound         35.00         No Cr           Conductor Podium         50.00         Sound         35.00         No Cr           Orchestra Seating         50.00         Sound         Sound         Orchestra Seating         Sound         Sound         Core         Sound         Sound         Core         Sound         Sound         Core         Sound         Sound         Core         Sound <td>Follow</td> <td></td> <td>-</td> <td></td> <td>Correction</td>	Follow		-		Correction
250.00/week         250.00/week         250.00/week         00.00/daily         100.00/daily         00.00/daily         00.00         00.00/daily         00.00         00.00/daily         00.00         00.00/daily         00.00         00.00         00.00         00.00         00.00         00.00         00.00         00.00         00.00         00.00         00.00         00.00         00.00         0					
Concert Sound package         100.00/daily         100.00/daily         No Crite           Orchestra Shell         150.00         150.00         150.00         No Crite           Conductor Podium         50.00         50.00         S0.00         S0.00         S0.00           Orchestra Seating         50.00         50.00         S0.00         S0.00 <td>Sound</td> <td>- in house</td> <td>•</td> <td></td> <td>No Change</td>	Sound	- in house	•		No Change
Orchestra Shell         150.00         No Cr           Conductor Podium         50.00         Corre           Orchestra Seating         50.00         No Cr           Drchestra Seating         50.00         No Cr           Lavalier Microphones         35.00/day         35.00         No Cr           Handheld Wireless Microphones         35.00/day         35.00         Corre           Black Scrim         35.00/day         35.00         Corre           White Scrim         50.00/day         50.00         Corre           Cyc         50.00/day         50.00         Corre           Scolor Star Drop         50.00         So.00         So.00         No Cr           S Color Star Drop         50.00         So.00         So.00         No Cr           Dry Ice Fog Machine         75.00         75.00         No Cr           Marley         100.00         100.00         No Cr           LCD Projector         75.00         75.00         No Cr           Fire hawk 35'X19' Movie Screen         50.00         80.00         No Cr           Fire hawk 35'X19' Movie Screen         250.00         250.00         No Cr           Fire hawk 35'X19' Movie Screen         250.00         250.00	Concer	rt Sound package	100.00/daily	100.00/daily	
Orchestra Seating         50.00         S0.00         No Cr           Lavalier Microphones         35.00/day         35.00         Corre           Handheld Wireless Microphones         35.00/day         35.00         Corre           Black Scrim         35.00/day         50.00         Corre           White Scrim         S0.00/day         50.00         Corre           Vire Scrim         S0.00/day         50.00         Corre           S0.00/day         S0.00         Corre         Corre           S0.00/day         S0.00         Corre         Corre           S0.00/day         S0.00         Corre         Corre           S0.00/day         S0.00         Corre         S0.00/day         S0.00           Vire Scrim         S0.00/day         S0.00         Corre         S0.00/day         S0.00           Cyc         S0.00/day         S0.00         Corre         S0.00/day         S0.00         Corre           S Color Star Drop         S0.00         S0.00         S0.00         No Cr         S0.00         No Cr           Little Blizzard Snow Machines         T5.00         T5.00         No Cr         S0.00         No Cr           Dry Ice Fog Machine         T5.00	Orches	stra Shell			
Lavalier Microphones         35.00/day         35.00 corre           Handheld Wireless Microphones         35.00/day         35.00 corre           Black Scrim         35.00/day         35.00 corre           White Scrim         50.00/day         50.00 corre           Vwite Scrim         50.00/day         50.00 corre           Scolor Star Drop         50.00 vocek         50.00 vocek           S Color Star Drop         50.00         50.00 voc           Little Blizzard Snow Machines         75.00         75.00 voc           Dry Ice Fog Machine         75.00         75.00 voc           Marley         100.00         100.00 voc           LCD Projector         150.00         150.00 voc           Fire hawk 35'X19' Movie Screen         250.00         250.00 voc           Fiber Optic Video Network         150.00/day         150.00 corre           S0 ong Internet Iand line         50.00/day         50.00 corre			50.00		
Handheld Wireless Microphones       35.00/day 125.00/week       35.00 / corre         Black Scrim       50.00/day       50.00       Corre         White Scrim       50.00/day       50.00       Corre         White Scrim       50.00/day       50.00       Corre         Scool Star Drop       50.00/day       50.00       Corre         3 Color Star Drop       50.00       50.00       No Crre         Little Blizzard Snow Machines       75.00       No Cr         Dry Ice Fog Machine       75.00       No Cr         Marley       100.00       100.00       No Cr         LCD Projector       150.00       No Cr       No Cr         Fast Fold Screen       50.00       50.00       No Cr         Fire hawk 35'X19' Movie Screen       250.00       250.00       No Cr         Fiber Optic Video Network       150.00/day       150.00       No Cr         S0 mg Internet land line       50.00/day       50.00       Core		-	35.00/day		
Black Scrim       50.00/day 150.00/week       50.00       Correction         White Scrim       50.00/day 50.00/day       50.00       Correction       Correcti	Handh	eld Wireless Microphones	35.00/day	35.00	Correction
White Scrim50.00/day 150.00/week50.00CorrectionCyc50.00/day 50.0050.00Correction3 Color Star Drop50.0050.00No Ch150.00/week50.0050.00No ChLittle Blizzard Snow Machines75.0075.00No ChDry Ice Fog Machine75.00150.00No ChMarley100.00100.00No ChLCD Projector150.00150.00No ChFast Fold Screen50.0050.00No ChFire hawk 35'X19' Movie Screen250.00250.00No ChFiber Optic Video Network150.00/day150.00Correction50 mg Internet land line50.00/day50.00Correction	Black S	Scrim	50.00/day	50.00	Correction
Cyc50.00/day 150.00/week50.00Correction3 Color Star Drop50.0050.00No CrLittle Blizzard Snow Machines75.0075.00No CrDry Ice Fog Machine75.0075.00No CrMarley100.00100.00No CrLCD Projector150.00150.00No CrFast Fold Screen50.0050.00No CrFire hawk 35'X19' Movie Screen50.00250.00No CrFiber Optic Video Network150.00/day150.00No Cr50 mg Internet land line50.00/day50.00Correction	White	Scrim		50.00	Correction
3 Color Star Drop       50.00       No Ch         Little Blizzard Snow Machines       75.00       75.00       No Ch         Dry Ice Fog Machine       75.00       75.00       No Ch         Marley       100.00       100.00       No Ch         LCD Projector       150.00       150.00       No Ch         Fast Fold Screen       50.00       50.00       No Ch         Fire hawk 35'X19' Movie Screen       250.00       250.00       No Ch         Fiber Optic Video Network       150.00/day       150.00       No Ch         50 mg Internet land line       50.00/day       50.00       Correg	Сус			50.00	Correction
Little Blizzard Snow Machines75.0075.00No CrDry Ice Fog Machine75.0075.00No CrMarley100.00100.00No CrLCD Projector150.00150.00No CrFast Fold Screen50.0050.00No CrFire hawk 35'X19' Movie Screen250.00250.00No CrFiber Optic Video Network150.00/day150.00Corre50 mg Internet land line50.00/day50.00Corre		r Star Dron		50.00	No Change
Marley100.00No CrLCD Projector150.00150.00No CrFast Fold Screen50.0050.00No CrFire hawk 35'X19' Movie Screen250.00250.00No CrFiber Optic Video Network150.00/day150.00Corre50 mg Internet land line50.00/day50.00Corre	Little B	Blizzard Snow Machines	75.00	75.00	No Change
Fast Fold Screen       50.00       No Ch         Fire hawk 35'X19' Movie Screen       250.00       No Ch         Fiber Optic Video Network       150.00/day       150.00       Corre         50 mg Internet land line       50.00/day       50.00       Corre					
Fire hawk 35'X19' Movie Screen       250.00       No Ch         Fiber Optic Video Network       150.00/day       150.00       Corre         50 mg Internet land line       50.00/day       50.00       Corre		-			
50 mg Internet land line 50.00/day 50.00 Corre	Fire ha	awk 35'X19' Movie Screen	250.00	250.00	No Change
50 mg Internet wireless line 100.00/day 100.00 <sup>Corre</sup> 250.00/week 250.00/week			100.00/day	100.00	Correction

		<u>Final FY 2018</u>	Proposed FY 2019	<u>Comments</u>
	Additional Wireless Router	50.00/day 150.00/week	50.00 150.00/week	Correction
	70" TV 8'x4' Riser (8", 16" or 24" available)	250.00 10.00/day		No Change Correction
	Lectern	25.00/day	25.00	Correction Correction
	Anchor system Outside Rental Fee (\$300 minimum)	50.00/day	5%-10%	Correction
	Outside Labor Fee (\$300 minimum)		5%-10%	Correction
	Merchandise Sales: Merchandise Sales and Exhibit Tables	50.00	50.00	No Change
J.	Box Office Fees:			
	Consignment Fee per ticket Facility Fee per ticket	10.50% 2.00	up to 10.5% 2.00	Increase No Change
	Convenience Fee per ticket (Internet and phone orders)	10.50% 2.00	up to 10.5% 1.00	Increase Decrease
	Walk Up Fee per ticket (box office window purchase) <del>Ticket Printing Fee Non Profit per ticket</del> —	<del></del>		Delete
	Ticket Printing Fee - Commercial - per ticket Box Office Service Fee (for Non-Profit Rental Clients)	0.50 The higher of 2.5% of Ticket	0.00	No Change Correction
	Box Office Service Fee (for Commercial Rental Clients)	ales or 500.00 <u>The higher of</u> <del>3.5% of Ticket</del> <del>ales or 500.00</del>		Delete
	Box Office Administrative Event -	<del></del>	- 0.47	Delete
	Credit card fee on ticket Service Fee (percentage of sales)	5.0% 15.0%	5.0% 10.0%	No Change Decrease
	Convenience Fee Consigned Tickets	<del>10.5%</del>		Delete
	Education & Gallery Services Resident Little Broadway Summer Camp Tuition		920.00	Correction
	Non-Resident Little Broadway Summer Camp Tuition Program Registration Fee		1,095.00 50.00	Correction New
	Resident Program Tuition		600.00	New
	Non-Resident Program Tuition Summer Camp Performance DVD	25.00		No Change
	Camp Fees - Miramar Resident per week for each of 7 weeks Camp Fees - Non Resident per week for each of 7 weeks	125.00 150.00		No Change No Change
	Registration fees (Additional to fees above) T-Shirts	45.00	45.00 8.00-16.00	No Change New
	Key Chains		5.00	New
	Mugs		10.00	New
	Marketing Services: Dedicated E-Blast for rental 3	00.00 - 450.00	300.00 - 450.00	No Change
	Front of the house transparency beginning 4 weeks prior to event	300.00	300.00	No Change No Change
	Lobby Loop Inclusion beginning 4 weeks prior to event (client supplies 30-second video) Lobby Banner beginning 4 weeks prior to event	300.00 300.00	300.00	No Change
	Social Media posts (4 – 1 per week) Marketing Package one of above	150.00 800.00		No Change No Change
Μ.	Production Staff Per Hour	27.00	27.00	No Change
Ν.	Production Service Fee	The higher of 6.0% of oduction costs p or \$200.00	The higher of 6.0% of production costs or \$200.00	No Change

		Final FY 2018	Proposed FY 2019	<u>Comments</u>
0.	Theater Service Package:			
	Service package to cover 6 hrs. including performance from company arrival	600.00	600.00	No Change
	Additional service fee charged per hr. beyond performance or event duration of 3 hrs.	150.00	150.00	No Change
	Additional service fee charge per non-performance hr. after company arrival	75.00	75.00	No Change

Business Taxes*	<u>Final FY 2018</u>	Proposed FY 2019	<u>Comme</u>
<u>A</u>			
Abstract, title, title insurance, prop closing	173.09	181.74	Increa
Activity coord./directorsRecreation	115.76	121.55	Increa
Adolescent/teen recreation centers	115.76	121.55	Increa
AdvertisingProducts and services	115.76	121.55	Increa
Ambulance service	115.76	121.55	Increa
Amusement centers	231.53	243.11	Increa
Amusement centers 1 to 25 machines	231.53	243.11	Increa
Amusement centers 26 to 50 machines	347.29	364.65	Increa
Amusement centers 51 to 75 machines	520.38	546.40	Increa
Amusement centers 51 to 75 machines	520.38	546.40	Increa
Amusement centers 76 to 100 machines	578.81	607.75	Increa
Amusement centers over 100 machinesEach machine	8.11	8.52	Increa
Amusement machinesDistributors	144.43	151.65	Increa
Amusement machinesEach machine as accessory use	34.73	36.47	Increa
Amusement park, per machine	115.76	121.55	Increa
Amusement parks 1	1,273.39	1,337.06	Increa
Animal grooming	115.76	121.55	Increa
AnimalClinic/hospital	115.76	121.55	Increa
AnimalExhibitions per day	144.43	151.65	Increa
AnimalExhibitions per week	347.29	364.65	Increa
Animal Kennel	231.53	243.10	Increa
Answering service	115.76	121.55	Increa
Antique shop	144.43	151.65	Increa
Apartment each unit	6.95	7.30	Increa
Archery/gun ranges	115.76	121.55	Increa
Armored car services	115.76	121.55	Increa
Astrologers/clairvoyants	173.09	181.75	Increa
Auction companies/store	810.34	850.85	Increa
Auctioneers	46.31	48.62	Increa

Auto dealer rental cars 1 to 25	<u>Final FY 2018</u> 115.76	<u>Proposed FY 2019</u> 121.55	<u>Comments</u> Increase
Auto dealer rentalEach additional car over 25	10.42	10.94	Increase
Auto detailing	115.76	121.55	Increase
Auto driving school	115.76	121.55	Increase
Auto paint and body	92.61	97.24	Increase
Auto shipping agency	115.76	121.55	Increase
Auto tag agencies	69.46	72.93	Increase
Auto wrecking	92.61	97.24	Increase
Bakery'sAs accessory use	115.76	121.55	Increase
Bakery'sRetail	115.76	121.55	Increase
Bakery'sWholesale	115.76	121.55	Increase
Ballrooms/dance club	115.76	121.55	Increase
Banquet/party caterers	46.31	48.62	Increase
Banquet/party caterersAs accessory use	57.88	60.77	Increase
Barber shopFor each access activity	34.72	36.46	Increase
Barber shopEach chair over 5 chairs	11.58	12.16	Increase
Barber shopUp to 5 chairs	115.76	121.55	Increase
Bar/lounge (w/live see night club)	231.53	243.11	Increase
Beauty shopFor each access activity	57.88	60.77	Increase
Beauty shop/nail salon over 5 operatorEach additional operator	11.58	12.16	Increase
Beauty shop/nail salon1 to 5 technicians/operators	115.76	121.55	Increase
Bicycle, scooters, mopeds etc. (sales, rental, repair)	115.76	121.55	Increase
Billiard halls, each table	17.37	18.24	Increase
Billing service	144.43	151.65	Increase
Bingo hall	288.86	303.30	Increase
Blood banks/storage facilities	231.53	243.10	Increase
Blueprinting	115.76	121.55	Increase
Boats for sale/rental	115.76	121.55	Increase
Boiler/machine/foundries-shops	162.07	170.17	Increase
Bondsmen professional (cash)	404.62	424.85	Increase
Bondsmen professional (surety)	173.09	181.75	Increase

	<u>Final FY 2018</u>	Proposed FY 2019	<u>Comments</u>
Bowling alleyEach lane	28.94	30.39	Increase
BrokerCemetery	144.43	151.65	Increase
Brokerage firmsCommodities	173.09	181.75	Increase
Brokerage firmsStocks, bonds	173.09	181.75	Increase
Brokerage firmsYachts	115.76	121.55	Increase
Brokers mortgage loans	173.09	181.75	Increase
BrokersCustoms/Futures/Option/Others	144.43	151.65	Increase
Burglar alarm/monitoring companies	115.76	121.55	Increase
Bus companiesIntrastate only	144.43	151.65	Increase
Bus companiesPer each bus	57.89	60.78	Increase
<u>C</u> Canteen wagon or cafeEach vehicle	115.76	121.55	Increase
Car wash	92.61	97.24	Increase
Carpenter shops	115.76	121.55	Increase
Carpet and rug cleaning	103.64	108.82	Increase
Carpet installation/Sale (no inventory)	115.76	121.55	Increase
Carpet sales (no inventory)	115.76	121.55	Increase
Cemetery/mausoleum	138.92	145.86	Increase
Check cashing store	231.53	243.10	Increase
Chemical toilets	115.76	121.55	Increase
Child care services	46.31	48.62	Increase
Concrete mixerEach truck	46.31	48.62	Increase
ConsultantsEach	173.09	181.75	Increase
ContractorsBuilding	138.92	145.86	Increase
ContractorsGeneral	138.92	145.86	Increase
ContractorsSpecialty	115.76	121.55	Increase
ContractorsSub building	115.76	121.55	Increase
Convalescent/nursing home	92.61	97.24	Increase
Country club	520.38	546.40	Increase
Credit bureaus	115.76	121.55	Increase
<u>D</u> Data processingService agency	144.43	151.65	Increase

	Final FY 2018	Proposed FY 2019	<u>Comments</u> Increase
Data processingSoftware development	173.09	181.74	Increase
DealersSecondhand firearms	231.53	243.11	Increase
	251.55	245.11	
DealersSecondhand goods/consignment	144.43	151.65	Increase
Delivery services	115.76	121.55	Increase
Delivery servicesPer each vehicle	23.15	24.31	Increase
Dialysis centers	231.53	243.11	Increase
Disc jockey (see entertainment)	115.76	121.55	Increase
			-
Dressmaking and alterations	115.76	121.55	Increase
Dry cleaning plant	115.76	121.55	Increase
Dry cleaning plant pickup station	115.76	121.55	Increase
Electric light and power companies	578.81	607.75	Increase
Employment agencies	144.43	151.65	Increase
EntertainmentMobile (clown, magician etc.)	115.76	121.55	Increase
, , , ,			
Escort service	347.29	364.65	Increase
Express companiesIntrastate business only	260.19	273.20	Increase
Exterminators	144.43	151.65	Increase
<u>E</u>			
Financial institutionsBanks and trust companies	288.86	303.30	Increase
			La
Financial institutionsBuilding and loan association	288.86	303.30	Increase
		<b>-</b>	Increase
Financial institutionsMoney lenders except banks	288.86	303.30	Increase

Financial institutionsMoney lenders except banks	288.86	303.30	Increase
Financial institutionsMortgage loan co	231.53	243.11	Increase
Financial institutionsPersonal finance co.	288.86	303.30	Increase
Fire extinguisher services	144.43	151.65	Increase
Flea market	1,736.44	1,823.26	Increase
Florist	115.76	121.55	Increase
Funeral home	288.86	303.30	Increase
Furniture refinishers	115.76	121.55	Increase
<u>G</u>			
Gas companiesSelling bottled gas	115.76	121.55	Increase
Gas companiesSelling thru pipeline	463.05	486.20	Increase
Golf course	463.05	486.20	Increase

Golf-driving ranges/miniature golf Gravel, sand, sod, dirtSales <u>H</u> Halls for hire Health clubs	138.92 115.76 173.09 144.43	145.87 Increase 121.55 Increase 181.74 Increase	
Gravel, sand, sod, dirtSales <u>H</u> Halls for hire	115.76 173.09	121.55 Increas	
<u>H</u> Halls for hire	173.09		3Se
<u>H</u> Halls for hire	173.09		
Halls for hire		181.74 Increas	
Halls for hire		181.74 Increas	
		181.74 Increas	
Health clubs	144.43		ase
Health clubs	144.43		
		151.65 Increas	3Se
Home health care services	115.76	121.55 Increas	JSE
		l	
Hospitals up to 50 beds	434.39	456.11 Increas	ise
Usersitely, Fach had some 50	F 70	6 08 Increas	200
HospitalsEach bed over 50	5.79	6.08 Increas	196
Hotels, lodging houses and motelsPer room	4.63	4.86 Increas	ase
	4.05	4.80	
<u>l</u>			
Ice cream vendors - Office only	115.76	121.55 Increas	3Se
Ice cream vendorsEach additional vehicle	23.15	24.31 Increas	ise
Import and/or export company	144.43	151.65 Increas	ISE
		151 65 Increas	260
Instructional classes	144.43	151.65 Increas	196
Insurance adjusterEach	69.46	72.93 Increas	ase
	09.40	72.95	
Insurance agency officeLocated in city	144.43	151.65 Increas	ase
Insurance agentTraveling	92.61	97.24 Increas	ase
Insurance companies	231.53	243.10 Increas	JSE
Insurance-title (with an office)	144.43	151.65 Increas	JSE
Interior decorators	138.92	145.86 Increas	ise

Janitorial	144.43	151.65	Increase
L			
Labor union organizations	288.86	303.30	Increase
Landscaping/gardening	144.43	151.65	Increase
Laundries self service	57.89	60.78	Increase
LaundromatEach machine	5.79	6.08	Increase
Lawn maintenance	144.43	151.65	Increase
Lawn maintenanceEach additional vehicle or truck	23.15	24.31	Increase
LeasingEquipment, trucks, tractors	231.53	243.11	Increase
LeasingFurniture, tools, electronics, equipment	231.53	243.11	Increase

Ī

Locksmiths       144.43       151.65       Increase         Mail order businesses       173.09       181.74       Increase         Mail order businesses       144.43       151.65       Increase         Mainfordure & manufacturing 11 to 25 people       173.09       181.74       Increase         Manufacture & manufacturing 11 to 25 people       173.09       181.74       Increase         Manufacture & manufacturing 1 to 10 people       115.76       121.55       Increase         Manufacture & manufacturing 1 to 10 people       115.76       121.55       Increase         Manufacture & manufacturing 1 to 10 people       115.76       121.55       Increase         Manufacture & manufacturing 1 to 10 people       115.76       121.55       Increase         Manufacture & manufacturing 2 beople       231.53       243.11       Increase         Matel and granite works       115.76       121.55       Increase         Matel and granite works       151.57       121.55       Increase         Metical dinics       231.53       243.11       Increase         Metical Jobo or fraction       15.05       15.80       Increase         Metical Jobo or fraction       15.05       15.80       Increase         Metical Joloo or fractio	Limousine service	<u>Final FY 2018</u> 231.53	<u>Proposed FY 2019</u> 243.11	<u>Comments</u> Increase
Matchine shops         173.09         181.74         Perturbe           Matchine shops         173.09         181.74         Perturbe           Mail order businesses         144.43         151.65         Perturbe           Maintennes companies         144.43         151.65         Perturbe           Manufacture & manufacturing 11 to 25 people         155.76         121.55         Perturbe           Manufacture & manufacturing 10 to 10 people         155.76         0.078         Perturbe           Manufacture & manufacturing cover 25 people         231.53         243.11         Perturbe           Manufacture & manufacturing cover 25 people         231.53         243.11         Perturbe           Manufacture & manufacturing code truck if transporting         57.89         60.78         Perturbe           Matche and grante works         115.76         121.55         Perturbe           Matage salons         144.43         151.65         Perturbe           Matage and prante works         231.53         243.11         Perturbe           Matage and prante works         15.05         15.80         Perturbe           Matage and prante works         15.05         15.80         Perturbe           Matage andis and tonal \$1.000         8.68         \$3.11 </td <td>Limousine servicePer each additional limousine</td> <td>23.15</td> <td>24.31</td> <td>Increase</td>	Limousine servicePer each additional limousine	23.15	24.31	Increase
Machine shops171.09181.74NoneMail order businesses144.43151.65NoneMainterance companies144.43151.65NoneManufacture & manufacturing 11 to 25 people157.7621.55NoneManufacture & manufacturing 11 to 10 people231.53243.11NoneManufacture & manufacturing 25 people231.53243.11NoneManufacture & manufacturing-izach truck if transporting57.8960.78NoneMatibe and granite works115.75121.55NoneMatibe and granite works231.53243.11NoneMatibe and granite works231.53243.11NoneMatibe and granite works231.53243.11NoneMatibe and granite works15.6515.80NoneMatibe and granite works231.53243.11NoneMatibe and granite works15.0515.80NoneMatibe and granite works15.0515.80NoneMatibe and granite works231.53243.11NoneMatibe and granite works15.0515.80NoneMatibe and granite works15.0515.80NoneMatibe and granite works15.7515.80NoneMatibe and granite works15.7515.80NoneMatibe and granite works15.7615.76NoneMatibe and granite works15.7615.76NoneMatibe and granite works15.7615.76NoneMatibe and granite works	Locksmiths	144.43	151.65	Increase
Mail order husinesses12.50012.500Mail order husinesses14.4.43151.65MersesMaintenance comparites14.4.43151.65MersesMaintacture & manufacturing 11 to 25 people15.76121.55MersesMaintacture & manufacturing over 25 people15.76121.55MersesMaintacture & manufacturing over 25 people15.76121.55MersesManufacture & manufacturing-Each truck H transporting57.8960.78MersesMarufacture & manufacturing-Each truck H transporting57.8960.78MersesMarufacture & manufacturing-Each truck H transporting23.153243.11KresesMarufacture & manufacturing-Each truck H transporting23.153243.11KresesMerchants retail stock value less than \$6,00023.153243.11KresesMerchants wholesale stock value less than \$90,000173.09181.74MersesMerchants wholesale stock value less than \$90,0008.66\$9.11MersesMerchants wholesale stock value dist stoma \$90,0008.66\$9.11MersesMerchants wholesale stock value dist stoma \$90,0008.66\$9.13MersesMerchants wholesale stock value dist stoma \$90,000173.09181.74MersesMerchants wholesale stock value dist stoma \$90,0008.66\$9.11MersesMerchants wholesale stock value dist stoma \$90,0008.66\$9.13MersesMerchants wholesale stock value dist stoma \$90,0008.66\$9.14MersesMerchants wholesale stock	M			-
Winter same setsMinter setMinter setMinter setMaintersance companies144.43151.65IncreaseManufacture & manufacturing 11 to 25 people155.76121.55IncreaseManufacture & manufacturing 1 to 10 people15.76121.55IncreaseManufacture & manufacturing 1 to 10 people231.53243.11IncreaseManufacture & manufacturing-Each truck if transporting57.8060.78IncreaseManufacture & manufacturing-Each truck if transporting231.53243.11IncreaseMassage salains144.43151.65IncreaseMatcial dinits231.53243.11IncreaseMedical dinits231.53243.11IncreaseMetchants retail stock value less than \$6,00015.0515.80IncreaseMetchants wholesale stock value less than \$90,000173.09181.74IncreaseMetchants wholesale stock additional \$1.0008.68\$9.11IncreaseMetchants wholesale stock additional \$10,0008.68\$9.11IncreaseMetsenger service69.4672.39IncreaseMobile home park137.309181.75IncreaseMobile home sales15.05121.55IncreaseMobile home sales15.75121.55IncreaseMobile home sales15.75121.55IncreaseMobile home sales15.75121.55IncreaseMobile home sales15.75121.55IncreaseMobile home sales15.75121.55In	Machine shops	173.09	181.74	Increase
Manufacture & manufacturing 11 to 25 people173.09181.74kommeManufacture & manufacturing 1 to 10 people115.76121.55kommeManufacture & manufacturing over 25 people231.53243.11kommeManufacture & manufacturing over 25 people231.53243.11kommeManufacture & manufacturing over 25 people231.53243.11kommeManufacture & manufacturing-Each truck if transporting57.8960.78kommeMathe and granite works115.76121.55kommeMathe and granite works115.76121.55kommeMedical clinics231.53243.11kommeMedical clinics231.53243.11kommeMedical clinics231.53243.11kommeMetchants retail stock value less than \$5,000231.53243.11kommeMetchant wholesale stock value less than \$90.0000.870.91kommeMetchant wholesale stock value less than \$90.0000.870.91kommeMetchant wholesale stock each additional \$1,0000.870.91kommeMetchant wholesale stock each additional \$1,0008.68\$9.11kommeMetchant wholesale stock each additional \$1,000115.76121.55kommeMetchant wholesale stock each additional \$1,0008.68\$9.11kommeMetchant wholesale stock each additional \$1,000115.76121.55kommeMotion first time park347.29364.65kommekommeMotion first time park137.30	Mail order businesses	144.43	151.65	Increase
Manufacture & manufacturing 1 to 10 people115.76121.55IncreaseManufacture & manufacturing 1 to 10 people231.53243.11IncreaseManufacture & manufacturing cover 25 people231.53243.11IncreaseManufacture & manufacturing tach truck if transporting57.8960.78IncreaseMarubacture & manufacturing tach truck if transporting115.76121.55IncreaseMarubacture & manufacturing tach truck if transporting231.53243.11IncreaseMassage salons144.43151.65IncreaseMedical clinics231.53243.11IncreaseMedical clinics231.53243.11IncreaseMedical clinics231.53243.11IncreaseMedical dlining 51,000 or fraction15.0515.80IncreaseMerchants retail stock value less than \$6,0000.870.91IncreaseMerchants wholesale stock each additional \$1,0008.68\$9.11IncreaseMerchant wholesale stock each additional \$1,0008.68\$9.11IncreaseMerchant wholesale stock each additional \$1,0008.68\$9.11IncreaseMessenger service60.457.23IncreaseMobile home park347.29364.65IncreaseMobile home park115.76121.55IncreaseMotion picture theatre up to 500 seats260.46273.48IncreaseMotion picture theatre 1,001 seats50.0356.40IncreaseMotion picture theatre-Candy and popcorn concession46	Maintenance companies	144.43	151.65	Increase
Manufacture & manufacturing over 25 people11.11011.110Manufacture & manufacturing etach truck if transporting57.8960.78IncreaseMarufacture & manufacturing etach truck if transporting57.8960.78IncreaseMarufacture & manufacturing etach truck if transporting115.76121.55IncreaseMarufacture & manufacturing etach truck if transporting144.43151.65IncreaseMassage salons144.43151.65IncreaseMedical clinics231.53243.11IncreaseMedical/dental labs231.53243.11IncreaseMerchants retail stock value less than \$6,00015.0515.80IncreaseMerchants retail stock value less than \$0,000173.09181.74IncreaseMerchants wholesale stock each additional \$1,0008.68\$9.11IncreaseMerchants wholesale stock each additional \$1,0008.68\$9.11IncreaseMerchants wholesale stock each additional \$1,0008.68\$9.11IncreaseMerchants wholesale stock each additional \$1,0008.68\$9.11IncreaseMerchant wholesale stock each additional \$1,0008.68\$9.11IncreaseMerchant wholesale stock each additional \$1,0008.68\$9.11IncreaseMerchant storage173.09181.74IncreaseMotol film storage173.09181.75IncreaseMotol film storage173.09181.75IncreaseMotol home park260.46273.48IncreaseMotol picture thea	Manufacture & manufacturing 11 to 25 people	173.09	181.74	Increase
Manufacture & manufacturing Each truck if transporting57.8960.78kenseeMarble and granite works115.76121.55increaseMarble and granite works115.76121.55increaseMassage salons144.43151.65increaseMedical clinics231.53243.11increaseMedical clinics231.53243.11increaseMedical clinics231.53243.11increaseMerchants retail stock value less than \$6,00015.0515.80increaseMerchants retail stock value less than \$00,000173.09181.74increaseMerchants wholesale stock value less than \$00,0008.68\$9.11increaseMerchant strotail stock value less than \$00,0008.68\$9.11increaseMerchant wholesale stock each additional \$1,0008.6772.93increaseMerchant wholesale stock each additional \$1,0008.68\$9.11increaseMerchant storage173.09181.74increaseMotion bit home park347.29364.65increaseMobile home park260.46273.48increaseMotion picture theatre up to 500 seats260.46273.48increaseMotion picture theatre 1,001 seats520.38566.40increase <td>Manufacture &amp; manufacturing 1 to 10 people</td> <td>115.76</td> <td>121.55</td> <td>Increase</td>	Manufacture & manufacturing 1 to 10 people	115.76	121.55	Increase
Marble and granite works115.76121.55IncreaseMarble and granite works115.76121.53IncreaseMassage salons144.43151.65IncreaseMedical clinics231.53243.11IncreaseMedical/dental labs231.53243.11IncreaseMerchants retail stock value less than \$6,000231.53243.11IncreaseMerchants retail stock value less than \$6,00015.0515.80IncreaseMerchants wholesale stock value less than \$90,000173.09181.74IncreaseMerchants wholesale stock each additional \$1,0000.870.91IncreaseMerchant wholesale stock each additional \$10,0008.68\$9.11IncreaseMerchant wholesale stock each additional \$10,0008.68\$9.11IncreaseMersenger service69.4672.93IncreaseMobile home park347.29364.65IncreaseMobile home sales173.09181.75IncreaseMotion picture theatre up to 500 seats260.46273.48IncreaseMotion picture theatre 1,001 seats520.38546.40IncreaseMotion picture theatre 1,001 seats520.38546.40IncreaseMotion picture theatre-Candy and popcorn concession46.3148.63IncreaseMoving company w/storage173.09181.74Increase	Manufacture & manufacturing over 25 people	231.53	243.11	Increase
Massage salons10.1011.00Massage salons144.43151.65IncreaseMedical clinics231.53243.11IncreaseMedical/dental labs231.53243.11IncreaseMerchants retail stock value less than \$6,000231.53243.11IncreaseAdditional \$1,000 or fraction15.0515.80IncreaseMerchants wholesale stock value less than \$6,000173.09181.74IncreaseMerchants wholesale stock value less than \$0,000173.09181.74IncreaseMerchant wholesale stock each additional \$1,0008.68\$9.11IncreaseMerchant wholesale stock each additional \$1,0008.68\$9.11IncreaseMessenger service69.4672.93IncreaseMessenger service69.4672.93IncreaseMobile home park347.29364.65IncreaseMobile home sales173.09181.75IncreaseMotion picture theatre up to 500 seats260.46273.48IncreaseMotion picture theatre 1,001 seats520.38546.40IncreaseMotion picture theatre 1,001 seats520.38546.40IncreaseMotion picture theatre -Candy and popcorn concession46.3148.63IncreaseMotion picture theatre-Candy and popcorn concession46.3148.63IncreaseMotion picture theatre-Candy and popcorn concession173.09181.74IncreaseMotion picture theatre-Candy and popcorn concession46.3148.63Increase <t< td=""><td>Manufacture &amp; manufacturing-Each truck if transporting</td><td>57.89</td><td>60.78</td><td>Increase</td></t<>	Manufacture & manufacturing-Each truck if transporting	57.89	60.78	Increase
Medical clinics1044511455Medical clinics231.53243.11IncreaseMedical/dental labs231.53243.11IncreaseMerchants retail stock value less than \$6,000231.53243.11IncreaseAdditional \$1,000 or fraction15.0515.80IncreaseMerchants wholesale stock value less than \$90,000173.09181.74IncreaseMerchant wholesale stock each additional \$10,0008.68\$9.11IncreaseMerchant storage173.09181.74IncreaseMuchan park347.29364.65IncreaseMobile home park260.46273.48IncreaseMotion picture theatre up to 500 seats260.46273.48IncreaseMotion picture theatre 1,001 seats520.38546.40IncreaseMotion picture theatre -Candy and popcorn concession <t< td=""><td>Marble and granite works</td><td>115.76</td><td>121.55</td><td>Increase</td></t<>	Marble and granite works	115.76	121.55	Increase
Medical/dental labs231.53243.11IncreaseMedical/dental labs231.53243.11IncreaseMerchants retail stock value less than \$6,000231.53243.11IncreaseAdditional \$1,000 or fraction15.0515.80IncreaseMerchants wholesale stock value less than \$90,000173.09181.74IncreaseMerchant wholesale stock each additional \$1,0000.870.91IncreaseMerchant wholesale stock each additional \$10,0008.68\$9.11IncreaseMerchant wholesale stock each additional \$10,0008.68\$9.11IncreaseMerchant wholesale stock each additional \$10,0008.68\$9.11IncreaseMerchant wholesale stock each additional \$10,0008.68\$9.11IncreaseMessenger service69.4672.93IncreaseMessenger service-Each vehicle23.1524.31IncreaseMobile home park347.29364.65IncreaseMobile home park115.76121.55IncreaseMotion picture theatre up to 500 seats260.46273.48IncreaseMotion picture theatre 501 to 1,000 seats320.38546.40IncreaseMotion picture theatre 1,001 seats520.38546.40IncreaseMotion picture theatre 1,001 seats520.38546.40IncreaseMotion picture theatre 1,001 seats173.09181.74IncreaseMotion picture theatre 1,001 seats520.38546.40IncreaseMotion picture theatre 1,001 seats173.09	Massage salons	144.43	151.65	Increase
Monterly further fullF1.1.5F1.1.5F1.1.1Merchants retail stock value less than \$6,000231.53243.11IncreaseAdditional \$1,000 or fraction15.0515.80IncreaseMerchants wholesale stock value less than \$90,000173.09181.74IncreaseMerchant wholesale stock each additional \$1,0008.68\$9.11IncreaseMerchant wholesale stock each additional \$1,0008.68\$9.11IncreaseMerchant wholesale stock each additional \$10,0008.68\$9.11IncreaseMerchant wholesale stock each additional \$10,0008.68\$9.11IncreaseMotion fing storage173.09181.74IncreaseMotion picture theatre to to 500 seats260.46273.48IncreaseMotion picture theatre 501 to 1,000 seats520.38546.40IncreaseMotion picture theatre-1,001 seats520.38546.40IncreaseMotion picture theatre-Candy and popcorn concession46.3148.63IncreaseMotion picture theatre-Can	Medical clinics	231.53	243.11	Increase
Additional \$1,000 or fraction15.0515.80IncreaseMerchants wholesale stock value less than \$90,000173.09181.74IncreaseMerchant wholesale stock each additional \$1,0000.870.91IncreaseMerchant wholesale stock each additional \$10,0008.68\$9.11IncreaseMerchant wholesale stock each additional \$10,0008.68\$9.11IncreaseMessenger service69.4672.93IncreaseMessenger service23.1524.31IncreaseMore film storage173.09181.74IncreaseMobile home park347.29364.65IncreaseMouments and tombstones115.76121.55IncreaseMotion picture theatre 1,001 seats520.38546.40IncreaseMotion picture theatre 1,001 seats520.38546.40IncreaseMoving company w/storage173.09181.74Increase	Medical/dental labs	231.53	243.11	Increase
Number13.0013.00Merchants wholesale stock value less than \$90,000173.09181.74IncreaseMerchant wholesale stock each additional \$1,0000.870.91IncreaseMerchant wholesale stock each additional \$10,0008.68\$9.11IncreaseMessenger service69.4672.93IncreaseMessenger serviceEach vehicle23.1524.31IncreaseMore film storage173.09181.74IncreaseMobile home park347.29364.65IncreaseMouments and tombstones115.76121.55IncreaseMotion picture theatre 1,001 seats200.84343.39456.11IncreaseMotion picture theatre 1,001 seats520.38546.40IncreaseMotion picture theatre -Candy and popcorn concession46.3148.63IncreaseMoving company w/storage173.09181.74Increase	Merchants retail stock value less than \$6,000	231.53	243.11	Increase
Micrealing winder built stock each additional \$1,000193.05101.14Merchant wholesale stock each additional \$1,0000.870.91IncreaseMerchant wholesale stock each additional \$10,0008.68\$9.11IncreaseMessenger service69.4672.93IncreaseMessenger serviceEach vehicle23.1524.31IncreaseMicro film storage173.09181.74IncreaseMobile home park347.29364.65IncreaseMobile home sales173.09181.75IncreaseMotion picture theatre up to 500 seats260.46273.48IncreaseMotion picture theatre 1,001 seats520.38546.40IncreaseMotion picture theatre -Candy and popcorn concession46.3148.63IncreaseMoving company w/storage173.09181.74Increase	Additional \$1,000 or fraction	15.05	15.80	Increase
Merchant wholesale stock each additional \$10,0008.68\$9.11IncreaseMessenger service69.4672.93IncreaseMessenger serviceEach vehicle23.1524.31IncreaseMicro film storage173.09181.74IncreaseMobile home park347.29364.65IncreaseMobile home sales173.09181.75IncreaseMotion picture theatre up to 500 seats260.46273.48IncreaseMotion picture theatre 501 to 1,000 seats220.38546.40IncreaseMotion picture theatre -Candy and popcorn concession46.3148.63IncreaseMoving company w/storage173.09181.74Increase	Merchants wholesale stock value less than \$90,000	173.09	181.74	Increase
Messenger service60.09.11Messenger service69.4672.93IncreaseMicro film storage23.1524.31IncreaseMicro film storage173.09181.74IncreaseMobile home park347.29364.65IncreaseMobile home sales173.09181.75IncreaseMotion picture theatre up to 500 seats260.46273.48IncreaseMotion picture theatre 501 to 1,000 seats260.46273.48IncreaseMotion picture theatre 1,001 seats520.38546.40IncreaseMotion picture theatre -Candy and popcorn concession46.3148.63IncreaseMoving company w/storage173.09181.74Increase	Merchant wholesale stock each additional \$1,000	0.87	0.91	Increase
Messenger serviceEach vehicle23.1524.31IncreaseMicro film storage173.09181.74IncreaseMobile home park347.29364.65IncreaseMobile home sales173.09181.75IncreaseMotion picture theatre up to 500 seats260.46273.48IncreaseMotion picture theatre 1,001 seats520.38546.40IncreaseMotion picture theatre -Candy and popcorn concession46.3148.63IncreaseMoving company w/storage173.09181.74Increase	Merchant wholesale stock each additional \$10,000	8.68	\$9.11	Increase
Messenger vervee-rach ventee12.13124.31Micro film storage173.09181.74IncreaseMobile home park347.29364.65IncreaseMobile home sales173.09181.75IncreaseMonuments and tombstones115.76121.55IncreaseMotion picture theatre up to 500 seats260.46273.48IncreaseMotion picture theatre 1,001 seats520.38546.40IncreaseMotion picture theatre -Candy and popcorn concession46.3148.63IncreaseMoving company w/storage173.09181.74Increase	Messenger service	69.46	72.93	Increase
Micro film storage173.09181.74IncreaseMobile home park347.29364.65IncreaseMobile home sales173.09181.75IncreaseMonuments and tombstones115.76121.55IncreaseMotion picture theatre up to 500 seats260.46273.48IncreaseMotion picture theatre 501 to 1,000 seats434.39456.11IncreaseMotion picture theatre 1,001 seats520.38546.40IncreaseMotion picture theatreCandy and popcorn concession46.3148.63IncreaseMoving company w/storage173.09181.74Increase	Messenger serviceEach vehicle	23.15	24.31	Increase
Mobile home park347.29364.65IncreaseMobile home sales173.09181.75IncreaseMonuments and tombstones115.76121.55IncreaseMotion picture theatre up to 500 seats260.46273.48IncreaseMotion picture theatre 501 to 1,000 seats434.39456.11IncreaseMotion picture theatre 1,001 seats520.38546.40IncreaseMotion picture theatre-Candy and popcorn concession46.3148.63IncreaseMoving company w/storage173.09181.74Increase	Micro film storage	173.09	181.74	Increase
Mobile home sales173.09181.75IncreaseMonuments and tombstones115.76121.55IncreaseMotion picture theatre up to 500 seats260.46273.48IncreaseMotion picture theatre 501 to 1,000 seats434.39456.11IncreaseMotion picture theatre 1,001 seats520.38546.40IncreaseMotion picture theatre-Candy and popcorn concession46.3148.63IncreaseMoving company w/storage173.09181.74Increase		347.29	364.65	Increase
Monuments and tombstones115.76121.55IncreaseMotion picture theatre up to 500 seats260.46273.48IncreaseMotion picture theatre 501 to 1,000 seats434.39456.11IncreaseMotion picture theatre 1,001 seats520.38546.40IncreaseMotion picture theatreCandy and popcorn concession46.3148.63IncreaseMoving company w/storage173.09181.74Increase		173.09	181.75	Increase
Motion picture theatre up to 500 seats260.46273.48IncreaseMotion picture theatre 501 to 1,000 seats434.39456.11IncreaseMotion picture theatre 1,001 seats520.38546.40IncreaseMotion picture theatreCandy and popcorn concession46.3148.63IncreaseMoving company w/storage173.09181.74Increase				Increase
Motion picture theatre 501 to 1,000 seats434.39456.11IncreaseMotion picture theatre 1,001 seats520.38546.40IncreaseMotion picture theatreCandy and popcorn concession46.3148.63IncreaseMoving company w/storage173.09181.74Increase				Increase
Motion picture theatre 1,001 seats520.38546.40IncreaseMotion picture theatreCandy and popcorn concession46.3148.63IncreaseMoving company w/storage173.09181.74Increase				Increase
Motion picture theatreCandy and popcorn concession46.3148.63IncreaseMoving company w/storage173.09181.74Increase				Increase
Moving company w/storage 173.09 181.74 Increase				Increase

	Final FY 2018	Proposed FY 2019	<u>Comments</u>
<u>N</u>			
Newspaper publishers bureau agency	144.43	151.65	Increase
Newspaper publishers daily	231.53	243.11	Increase
Newspaper publishers newsstandsVending machine.	11.58	12.16	Increase
Newspapers published weekly, semi-month or monthly	138.92	145.87	Increase
Newsstands	57.88	60.77	Increase
Night club	463.05	486.20	Increase
Nurseries trees/plants <u>P</u>	115.76	121.55	Increase
Packers or shippers	115.76	121.55	Increase
Packing houses	92.61	97.24	Increase
Parcel drop service	115.76	121.55	Increase
Parcel/messenger deliver	69.46	72.93	Increase
Parcel/messenger deliver per vehicle	11.58	12.16	Increase
Parking lots 1 to 25 cars	115.76	121.55	Increase
Parking lots over 26 cars	144.43	151.65	Increase
Pawnbrokers	463.05	486.20	Increase
PeddlersStreet vendors	115.76	121.55	Increase
Photo lab	144.43	151.65	Increase
Photographers	115.76	121.55	Increase
Photographers studioAccessory use	144.43	151.65	Increase
Photography studios	115.76	121.55	Increase
Piano tuners	46.31	48.63	Increase
Printing	144.43	151.65	Increase
Private schools less than 50 pupils	115.76	121.55	Increase
Private schools more than 50 pupils	173.09	181.74	Increase
Production studio	173.09	181.75	Increase
ProfessionalsEach	138.92	145.86	Increase
Promoters	288.86	303.30	Increase
<u>R</u> eal estate broker with no agents	138.92	145.87	Increase

Real estate broker with 2 to 4 agents	<u>Final FY 2018</u> 202.86	<u>Proposed FY 2019</u> 213.00	<u>Comments</u> Increase
Real estate broker with 5 to 25 agents	260.19	273.20	Increase
Real estate broker with 26 to 60 agents	375.95	394.75	Increase
Real estate broker with over 60 agents	607.48	637.85	Increase
Real estate property management	144.43	151.65	Increase
Rental clothing/uniforms	144.43	151.65	Increase
Rental furniture, tools, electronics, equipment	144.43	151.65	Increase
Repair watch and jewelry	115.76	121.55	Increase
RepairAppliances and electronics	115.76	121.55	Increase
RepairAutomotive	144.43	151.65	Increase
RepairBusiness machines	115.76	121.55	Increase
RepairHeavy equipment	144.43	151.65	Increase
RepairMiscellaneous	115.76	121.55	Increase
ReproductionXerox photocopy	115.76	121.55	Increase
Research laboratories	173.09	181.75	Increase
Restaurants 0 to 25 seats	115.76	121.55	Increase
Restaurants 101 or more	347.29	364.65	Increase
Restaurants 26 to 100 persons	231.53	243.11	Increase
Restaurants drive in	115.76	121.55	Increase
Retirement adult living 1 to 25 beds	173.09	181.74	Increase
Retirement adult living over 26 beds	347.29	364.65	Increase
RinksSkating, roller	231.53	243.11	Increase
<u>Sales office no stock</u>	115.76	121.55	Increase
Salesperson	115.76	121.55	Increase
Sanitation per truck	115.76	121.55	Increase
Secretarial service	173.09	181.74	Increase
Security companies	144.43	151.65	Increase
Septic tank cleaning	173.09	181.75	Increase
Service stations/fuelBase	115.76	121.55	Increase
Service stations/fuelEach additional pump	5.79	6.08	Increase
Sign shops	144.43	151.65	Increase

Jack Construction Force         17.39         18.13           Storage 1 to 50 units for rent         173.09         18.13         Totals           Storage 51 and over units for rent         347.29         364.65         Totals           Storage 51 and over units for rent         347.29         364.65         Totals           Storage 51 and over units for rent         347.29         364.65         Totals           Storage 51 and over units for rent         347.29         364.65         Totals           Storage 51 and over units for rent         347.29         364.65         Totals           Storage 51 and over units for rent         2,315.25         2,431.01         Totals           Swimming pool maintenance         144.43         151.65         Totals           Tanting salons 1 to 5 units         115.75         121.55         Totals           Tanting salons 4 as accassary use)         57.86         60.77         Totals           Tatado parlor         173.09         181.74         Totals           Tatados 1 to 3         115.76         121.55         Totals           Tatados 1 to 3         115.76         121.55         Totals           Tatados uer 3-Per each rab         131.57         121.55         Totals           Tat		Final FY 2018	Proposed FY 2019	<u>Comments</u>
concept of and over units for rent         347,29         364,65         ironase           Storage 31 and over units for rent         347,29         364,65         ironase           Storage warehouse         138,92         145,87         ironase           Storage materials         2,315,25         2,431,01         ironase           Swimming pool maintenance         144,43         151,65         ironase           Swimming pool maintenance         144,43         151,65         ironase           Swimming pool maintenance         115,76         121,55         ironase           Taming salons it to 5 units         115,76         121,55         ironase           Taming salons (as accessory use)         57,88         60,77         ironase           Tatico parlor         173,09         181,74         ironase           Tax preparation service         173,09         181,74         ironase           Tax preparation services         115,76         121,55         ironase           Tac	Snack bars as accessory use	69.46	72.93	Increase
and general set of a construction of a cons	Storage 1 to 50 units for rent	173.09	181.74	Increase
concyc         10001           storage-Blasting naterials         2,315,25         2,431,01         konses           swinning pool maintenance         144,43         151,65         konses           swinning pool maintenance         144,43         151,65         konses           swinning pool maintenance         144,43         151,65         konses           swinning solons 1 to 5 units         115,76         121,55         konses           Faming salons 4 as accessory use)         57,88         60,77         trosses           Faming salons 4 as accessory use)         57,88         60,77         trosses           fait preparation service         173,09         181,74         konses           fait preparation service         115,76         121,55         konses           fait preparation service         115,76         121,55         konses           fait preparation services         115,76         121,55         konses           footing service (wreaking, hauling, sakage)         9	Storage 51 and over units for rent	347.29	364.65	Increase
concerned control protocology     Control of Control       Swimming pool maintenance     144.43     151.65     horeas       Swimming pool maintenance     23.15     24.31     horeas       T     T     T     T       Taming solons 1 to 5 units     115.76     121.55     horeas       Taming solons 4 to 5 units     115.76     121.55     horeas       Taming solons 5 accessory use)     57.88     60.77     horeas       Taming solons 5 accessory use)     173.09     181.74     horeas       Tatioo parlor     173.09     181.74     horeas       Taxicop parlor     115.76     121.55     horeas       Taxicop parlor     115.76	Storage warehouse	138.92	145.87	Increase
Intensity         Intensity         Intensity         Intensity         Intensity           swimming pool maintenance-Each truck         23 13         24 31         Intensity           I         I         I         Intensity         Intensity         Intensity           Iaming salons 1 to 5 units         115 76         121 55         Intensity           Iaming salons (as accessory use)         57 88         60.77         Intensity           Iaming salons -Each additional unit over 5 units         11 58         121.65         Intensity           Iato parlor         173.09         181.74         Intensity           Iato parlor         115.76         121.55         Intensity           Iato additermists         69.46         72.93         Intensity           Iato	StorageBlasting materials	2,315.25	2,431.01	Increase
It       It         Taming salons 1 to 5 units       115.76       121.55       foreas         Taming salons (as accessory use)       57.88       60.77       foreas         Faming salons-Each additional unit over 5 units       11.58       121.55       foreas         fattoo parlor       173.09       181.74       foreas         fax preparation service       173.09       181.74       foreas         faxies 1 to 3       115.76       121.55       foreas         faxies over 3-Per each cab       23.15       24.31       foreas         faxies over 3-Per each cab       23.15       24.31       foreas         faxieermists       69.46       72.93       foreas         facter mists       69.46       72.93       foreas         facter mists       69.46       72.93       foreas         foreas       115.76       121.55       foreas         felecommunication services       115.76       121.55       foreas         felecommunication services       115.76       121.55       foreas         foreign service (wrecking, hauling, salvage)       92.61       97.24       foreas         foreas       157.68       60.77       foreas         fravel age	Swimming pool maintenance	144.43	151.65	Increase
Tanning salors 1 to 5 units     115.76     121.55     Increase       Tanning salors (as accessory use)     57.88     60.77     Increase       Tanning salors - Each additional unit over 5 units     11.58     12.16     Increase       Tathoo parlor     173.09     181.74     Increase       Fax preparation service     173.09     181.74     Increase       Fax icabls 1 to 3     115.76     121.55     Increase       Taskicabls 1 to 3     115.76     121.55     Increase       Fax icabls 0 over 3Per each cab     23.15     24.31     Increase       Taskicabls 1 to 3     115.76     121.55     Increase       Taskicable 1 to 3     24.31     Increase     Increase       Taskicable 1 to 3     24.31     Increase       Taskicable 1 to 3     24.31     Increase       Taskicable 1 to 4     115.76     121.55     Increase       Taskicable 1 to 4     115.76     121.55     Increase       Taskicable 1 to 4     115.76     121.	Swimming pool maintenanceEach truck	23.15	24.31	Increase
Faming salors 1 of 5000     121.05     121.05       Faming salors (as accessory use)     57.88     60.77     increase       Fattop parlor     173.09     181.74     increase       Fattop parlor     173.09     181.74     increase       Fax preparation service     173.09     181.74     increase       Faxicabs 1 to 3     115.76     121.55     increase       Faxicabs 1 to 3     115.76     121.55     increase       Faxicabs 2     23.15     24.31     increase       Faxicabs 2     69.46     72.93     increase       Faxicabs 3     115.76     121.55     increase       Faxicabs 4     115.76     121.55     increase       Faxicabs 4     115.76     121.55     increase </td <td><u>T</u></td> <td></td> <td></td> <td></td>	<u>T</u>			
anning autors (c) accessory del/     57.00     00.77       anning salors (c) accessory del/     11.5.8     12.16     Increase       factoo parlor     173.09     181.74     Increase       fax preparation service     173.09     181.74     Increase       fax preparation service     173.09     181.74     Increase       fax data preparation service     173.09     181.74     Increase       fax data service     115.76     121.55     Increase       fax data services     23.15     24.31     Increase       fax data mixture     69.46     72.43     Increase       fax data mixture     34.729     364.65     Increase       fax data mixture     23.153     24.31     Increase       fax data mixture     57.88     60.77     Increase       fax data mixture     46.31     48.63     Increase       fax data mixture     136.92     143.43     Increase       fax data mixture     46.31     48.63     Increase	Fanning salons 1 to 5 units	115.76	121.55	Increase
attop partor     173.09     181.74     Increase       iax preparation service     173.09     181.74     Increase       iax icabs 1 to 3     115.76     121.55     Increase       ielephone companies     115.76     121.55     Increase       relevision and radio station     231.53     243.11     Increase       rowing service (wrecking, hauling, salvage)     92.61     97.24     Increase       rowing service (wrecking, nauling, salvage)     92.61     97.24     Increase       rowing service (wrecking, nauling, salvage)     123.09     181.75     Increase       rowing service (wrecking, nauling, salvage)     123.09     181.74     Increase </td <td>Fanning salons (as accessory use)</td> <td>57.88</td> <td>60.77</td> <td>Increase</td>	Fanning salons (as accessory use)	57.88	60.77	Increase
Conception       10000       10000       10000         Fax preparation service       173.09       181.74       brcrease         Fax icabs 1 to 3       115.76       121.55       brcrease         Fax icabs 1 to 3       115.76       121.55       brcrease         Fax icabs 0 ver 3 - Per each cab       23.15       24.31       brcrease         Fax idermists       69.46       72.93       brcrease         relecommunication services       115.76       121.55       brcrease         relephone companies       347.29       364.65       brcrease         relevision and radio station       231.53       243.11       brcrease         revision service (wrecking, hauling, salvage)       92.61       97.24       brcrease         rravel agency       144.43       151.65       brcrease         rrucking or transport companies       173.09       181.75       brcrease         rrucking or transport companiesPer each truck       46.31       48.63       brcrease         rrucking or transport companiesPer each truck       23.15       24.31       brcrease         rrucking or transport companiesPer each truck       46.31       48.63       brcrease         ucktor       138.92       143.87       brcrease	Fanning salonsEach additional unit over 5 units	11.58	12.16	Increase
Dar per per dar here       17.505       101.74         Taxicabs 1 to 3       115.76       121.55       horeas         faxicabs 1 to 3       23.15       24.31       horeas         faxicabs over 3-Per each cab       23.15       24.31       horeas         faxicabs over 3-Per each cab       23.15       24.31       horeas         faxicabs over 3-Per each cab       115.76       121.55       horeas         faxicabs over 3-Per each cab       115.76       121.55       horeas         felecommunication services       115.76       121.55       horeas         felephone companies       347.29       364.65       horeas         felevision and radio station       231.53       243.11       horeas         forwing service (wrecking, hauling, salvage)       92.61       97.24       horeas         fravel agency       144.43       151.65       horeas         frucking or transport companies       173.09       181.74       horeas         fruck/Trailer rental or leasing       173.09       181.74       horeas         fruck/Trailer rental or leasing-each vehicle       23.15       24.31       horeas         unclassified       138.92       145.87       horeas	Fattoo parlor	173.09	181.74	Increase
Favice of Ye of S     115.00     115.00     115.00       Favice by Companies     69.46     72.93     increase       Felecommunication services     115.76     121.55     increase       Felephone companies     347.29     364.65     increase       Felevision and radio station     231.53     243.11     increase       Forwing service (wrecking, hauling, salvage)     92.61     97.24     increase       Fravel agency     144.43     151.65     increase       Fravel agency     144.43     151.65     increase       Fruck/Trailer rental or leasing     173.09     181.75     increase       Fruck/Trailer rental or leasing     173.09     181.74     increase       Luck/Trailer rental or leasing     173.09     181.76     increase	Tax preparation service	173.09	181.74	Increase
Faxicabs over 3Per each cab     23,15     24,31     Increase       faxidermists     69,46     72,93     Increase       felecommunication services     115,76     121,55     Increase       felephone companies     347,29     364,65     Increase       freevision and radio station     231,53     243,11     Increase       forwing service (wrecking, hauling, salvage)     92,61     97,24     Increase       fravel agency     144,43     151,65     Increase       frucking or transport companies     173,09     181,75     Increase       fruck/Trailer rental or leasing     173,09     181,74     Increase       fruck/Trailer rental or leasing     138,92     145,87     Increase				
Database of the Califordia     2.5.03     12.5.01       Faxidermists     69.46     72.93     Increase       Felecommunication services     115.76     121.55     Increase       Felemarketing sales     115.76     121.55     Increase       Felephone companies     347.29     364.65     Increase       Felephone companies     347.29     364.65     Increase       Felevision and radio station     231.53     243.11     Increase       Frowing service (wrecking, hauling, salvage)     92.61     97.24     Increase       Fransportation private school-Each vehicle     57.88     60.77     Increase       Fravel agency     144.43     151.65     Increase       Frucking or transport companies-Per each truck     46.31     48.63     Increase       Fruck/Trailer rental or leasing     173.09     181.74     Increase       Fruck/Trailer rental or leasing-each vehicle     23.15     24.31     Increase       Unclassified     138.92     145.87     Increase	Taxicabs 1 to 3	115.76	121.55	Increase
Telecommunication services     115.76     121.55     Increase       Telecommunication services     115.76     121.55     Increase       Telephone companies     347.29     364.65     Increase       Telephone companies     347.29     364.65     Increase       Television and radio station     231.53     243.11     Increase       Towing service (wrecking, hauling, salvage)     92.61     97.24     Increase       Transportation private schoolEach vehicle     57.88     60.77     Increase       Travel agency     144.43     151.65     Increase       Trucking or transport companies     173.09     181.75     Increase       Trucking or transport companiesPer each truck     46.31     48.63     Increase       Truck/Trailer rental or leasing-each vehicle     23.15     24.31     Increase       U     U     138.92     145.87     Increase	Faxicabs over 3Per each cab	23.15	24.31	Increase
Felephone companies115.76121.55IncreaseFelephone companies347.29364.65IncreaseFelephone companies347.29364.65IncreaseFelephone companies231.53243.11IncreaseFelephone companies92.6197.24IncreaseFowing service (wrecking, hauling, salvage)92.6197.24IncreaseFransportation private schoolEach vehicle57.8860.77IncreaseFravel agency144.43151.65IncreaseFravel agency138.92145.87IncreaseFravel agency138.92145.87IncreaseFravel agency138.92145.87IncreaseFravel agency138.92145.87IncreaseFravel agency138.92145.87Increase	<b>Faxidermists</b>	69.46	72.93	Increase
Felephone companies     347.29     364.65     Increas       Felephone companies     347.29     364.65     Increas       Felevision and radio station     231.53     243.11     Increas       Fowing service (wrecking, hauling, salvage)     92.61     97.24     Increas       Fransportation private schoolEach vehicle     57.88     60.77     Increas       Fravel agency     144.43     151.65     Increas       Fravel agency     138.92     148.63     Increas       Fravel agency     138.92     145.87     Increas	Telecommunication services	115.76	121.55	Increase
reception companies       500.00         relevision and radio station       231.53       243.11       Increase         rowing service (wrecking, hauling, salvage)       92.61       97.24       Increase         Transportation private school–Each vehicle       57.88       60.77       Increase         Travel agency       144.43       151.65       Increase         Trucking or transport companies       173.09       181.75       Increase         Trucking or transport companiesPer each truck       46.31       48.63       Increase         Truck/Trailer rental or leasing       173.09       181.74       Increase         Truck/Trailer rental or leasing-each vehicle       23.15       24.31       Increase         U       U       138.92       145.87       Increase	Telemarketing sales	115.76	121.55	Increase
Constrained for the forebold stationExtractfowing service (wrecking, hauling, salvage)92.6197.24Increasefransportation private schoolEach vehicle57.8860.77IncreaseIravel agency144.43151.65IncreaseIrucking or transport companies173.09181.75IncreaseIrucking or transport companiesPer each truck46.3148.63Iruck/Trailer rental or leasing173.09181.74IncreaseIruck/Trailer rental or leasing-each vehicle23.1524.31IncreaseIruck/Trailer rental or leasing-each vehicle138.92145.87Increase<	Telephone companies	347.29	364.65	Increase
Transportation private schoolEach vehicle       57.88       60.77       Increas         Travel agency       144.43       151.65       Increas         Trucking or transport companies       173.09       181.75       Increas         Trucking or transport companiesPer each truck       46.31       48.63       Increas         Truck/Trailer rental or leasing       173.09       181.74       Increas         U       U       U       138.92       145.87       Increas	Television and radio station	231.53	243.11	Increase
Travel agency       144.43       151.65       Increas         Trucking or transport companies       173.09       181.75       Increas         Trucking or transport companiesPer each truck       46.31       48.63       Increas         Truck/Trailer rental or leasing       173.09       181.74       Increas         Truck/Trailer rental or leasing-each vehicle       23.15       24.31       Increas         U       Unclassified       138.92       145.87       Increas	Towing service (wrecking, hauling, salvage)	92.61	97.24	Increase
Interligency       173.09       181.75       Increas         Irrucking or transport companies       46.31       48.63       Increas         Irruck/Trailer rental or leasing       173.09       181.74       Increas         Irruck/Trailer rental or leasing-each vehicle       23.15       24.31       Increas         U       138.92       145.87       Increas	Fransportation private schoolEach vehicle	57.88	60.77	Increase
Indexing of transport companies       Per each truck       46.31       48.63       Increas         Increase       173.09       181.74       Increase         Increase       173.09       145.87       Increase	Travel agency	144.43	151.65	Increase
Indexing of transport companies Fer each track     1000       Increas     173.09     181.74       Increas     23.15     24.31       Increas     1000       U     138.92     145.87	Trucking or transport companies	173.09	181.75	Increase
Truck/Trailer rental or leasing-each vehicle       23.15       24.31       Increas         U       Junclassified       138.92       145.87       Increas	Trucking or transport companiesPer each truck	46.31	48.63	Increase
U Unclassified 138.92 145.87 Increas	Truck/Trailer rental or leasing	173.09	181.74	Increase
Jnclassified 145.87 Increas	Truck/Trailer rental or leasing-each vehicle	23.15	24.31	Increase
	<u>U</u>			
Jniform service (towel, linen, diaper) 144.43 151.65 Increas	Jnclassified	138.92	145.87	Increase
	Jniform service (towel, linen, diaper)	144.43	151.65	Increase

Β.

Upholsterer	<u>Final FY 2018</u> 115.76	<u>Proposed FY 2019</u> 121.55	<u>Comments</u> Increase
v			
<u>v</u>			
Vehicle leasing companies	173.09	181.74	Increase
Vehicle showroom-new vehicles	173.09	181.74	Increase
Vehicle showroom-used vehicles	231.53	243.11	Increase
Vehicle upholstery/top shop	144.43	151.65	Increase
Vehicles window tinting	144.43	151.65	Increase
Vending distributor	144.43	151.65	Increase
VendingEach machine as accessory use	34.73	36.47	Increase
<u>W</u>			
			<u>In</u>
Window and house cleaning	92.61	97.24	Increase
Other Licenses			
Extended Hours License (2:00 am - 4:00 am)	250.00	262.50	Increase
Cottage Food License	10.00	10.50	Increase
Portable Storage Units	500.00	525.00	Increase
Note: *Business Tax increases are subject to provisions of Florida Statutes. Changes must be approved by Ordinance. Other Miscellaneous Fees			
Business Tax Receipt Application Process Fee (Non-Refundable) a. Commercial			
Administrative Charge	5.00	25.00	Increase
<ul> <li>Zoning and Building Permit Fee (including 7% surcharge)</li> <li>b. Home-Based</li> </ul>			Delete
Administrative Charge	5.00	10.00	Increase
c. Cottage Food Industry			1
Administrative Charge	5.00	10.00	Increase
Transfer Fee for Business Tax Receipts (moving business from one location to another within Miramar City Limits)	10.00	15.00	Increase
Name Change Fee for Business Tax Receipts	10.00	10.00	No Change
Lost Business Tax Receipt and/or extra copies	6.00	7.00	Increase
Notary Service (per page)	3.00	3.00	No Change
Lien Search Fee a. Process in 5 to 7 business days			Delete
Process in 3 to 5 business days	60.00	100.00	Increase
<del>c. Expedited Overnight Service</del>	<del></del>		Delete
Returned Check Fee			
a. Less than \$50.00	25.00	25.00	No Change
b. \$50.00 to \$300.00	30.00	30.00	No Change
c. Greater than \$300.00	40.00	40.00	No Change

Final FY 2018	Proposed FY 2019	<b>Comments</b>
Fee structure to be	Fee structure to be	No Change
determined by the	determined by the	
electronic	electronic	
processing company	processing company	
which is currently	which is currently	
set at 2%	set at 2%	
	Fee structure to be determined by the electronic processing company which is currently	Fee structure to be Fee structure to be determined by the determined by the electronic electronic processing company processing company which is currently which is currently

### VII. FIRE-RESCUE DEPARTMENT\*

	Final FY 2018	Proposed FY 2019	<u>Comments</u>
 Annual Inspection Fees          1.       ALF/Community Based Residential Facilities         a.       1 to 16 Persons         b.       > 16 Persons         c.       Plus each additional Licensed Clients	127.50 200.43 1.98	132.92 208.95 2.06	Increase Increase Increase
<ul> <li>Assembly Occupancies <ul> <li>a. 50 to 99 Persons</li> <li>b. 100 to 300 Persons</li> <li>c. 301 to 1,000 Persons</li> <li>d. 1,001 to 10,000</li> <li>e. Over 10,000 Persons</li> <li>f. Common Areas: up to 2 floors</li> <li>g. Each additional floor</li> <li>h. Surcharge for assembly occupancy for off duty hours monitoring of compliance with occupant loads limits and other critical Life Safety concerns</li> </ul> </li> </ul>	145.35 191.25 241.74 481.44 676.26 51.00 30.60 1.02/pers.	151.53 199.38 252.01 501.90 705.00 53.17 31.90 1.06/pers.	Increase Increase Increase Increase Increase Increase Increase Increase
<ul> <li>3. Automobile Wrecking Yards, Junk Yards</li> <li>a. Flat Fee</li> <li>4. Burn Permits</li> <li>a. Burning Sites, each use/per acre</li> </ul>	255.00 510.00	265.84 531.68	Increase
<ul> <li>5. Compressed Gases</li> <li><sup>a.</sup> Storage, handling or use of more than 1,000 cubic feet of flammable gas or 2,000 cubic feet of non-flammable gas at normal temperature and pressure</li> </ul>	321.30	334.96	Increase
<ul> <li>6. Commercial: Business / Retail/ Wholesale / Mercantile Occupancies</li> <li>a. Up to 1,000 Sq. Ft.</li> <li>b. &gt; 1,001 to 3,000 Sq. Ft.</li> <li>c. &gt;3,001 to 5,000 Sq. Ft.</li> <li>d. &gt;5,001 to 10,000 Sq. Ft.</li> <li>e. &gt;10,001 to 25,000 Sq. Ft.</li> <li>f. &gt;25,001 to 50,000 Sq. Ft.</li> </ul>	51.00 76.50 122.40 178.50 255.00 357.00	53.17 79.75 127.60 186.09 265.84 372.17	Increase Increase Increase Increase Increase Increase
<ul> <li>g. &gt;50,001 to 100,000 Sq. Ft.</li> <li>h. Over 100,000 Sq. Ft.</li> <li>i. Common Areas up to 2 Floors</li> <li>j. Each additional floor</li> </ul> 7. Apartments / Condominium / Multi-Residential	510.00 612.00 112.20 45.90	531.68 638.01 116.97 47.85	Increase Increase Increase Increase
<ul> <li>a. Minimum Base:</li> <li>b. Up to 2 Stories, per building</li> <li>c. 3 to 4 Stories per building</li> <li>d. 5 to 7 Stories, per building</li> <li>e. Stories above 7, each additional, per building</li> <li>f. Plus per unit, per building</li> <li>g. Common areas: up to 2 floors</li> </ul>	51.00 76.50 127.50 178.50 76.50 2.55 51.00	53.17 79.75 132.92 186.09 79.75 2.66 53.17	Increase Increase Increase Increase Increase Increase Increase
<ul> <li>h. Each additional floor</li> <li>* Total Fee = Minimum + Total Unit Cost (#units x 2.55)</li> <li>8. Day Care Centers &amp; Nursery Schools <ul> <li>a. 3 to 6 Children</li> <li>b. 7 to 12 Children</li> </ul> </li> </ul>	30.60 56.10 81.60 122.40	31.90 58.48 85.07	Increase Increase Increase Increase
<ul> <li>d. Additional Licensed Child over 12 Students</li> <li>9. Detention / Correction Facilities</li> <li>10. Dry Cleaning Establishment         <ul> <li>a. Up to 5,000 Sq. Ft.</li> </ul> </li> </ul>	1.83 612.00 153.00	127.60 1.91 638.01 159.50	Increase Increase Increase
b.       5,001 to 10,000 Sq. Ft.         c.       10,001 to 50,000 Sq. Ft.         d.       50,001 to 200,000 Sq. Ft.	255.00 401.88 505.92	265.84 418.96 527.42	Increase Increase Increase

	Final FY 2018	Proposed FY 2019	<u>Comments</u>
<ul> <li>e. over 200,000 Sq. Ft.</li> <li>11. Dust Explosion, Prevention of:</li> <li>a. Operating, handling or pulverizing of any material producing dust</li> </ul>	612.00 255.00	638.01 265.84	Increase
<ul> <li>12. Educational Facilities         <ul> <li>a. Minimum Flat Fee, Operating Grades K to 12</li> <li>b. Plus per Student</li> </ul> </li> </ul>	102.00 1.84	106.34 1.92	Increase Increase
<ul> <li>13. Emergency Vehicle Zone</li> <li>a. For establishment (one time fee)</li> <li>b. For modification as requested</li> </ul>	255.00 127.50	265.84 132.92	Increase Increase
<ul> <li>14. Enclosed Mall Common Areas</li> <li>a. Up to 10,000 Sq. Ft.</li> <li>b. over 10,000 Sq. Ft.</li> </ul>	357.00 481.95	372.17 502.43	Increase Increase
15. Explosives, Ammunition and Blasting Agents Manufacturing, keeping, storage and sale of explosives, ammunition and a. blasting agents.	510.00	531.68	Increase
<ul> <li>16. Fuel Terminals / Garage Mechanical Repairs/ Service Station         <ul> <li>a. Storage, handling or dispensing of flammable or combustible liquids at fuel terminals, garages, mechanical repair and service stations with tanks up to 5000 gallons each (up to 10 tanks)</li> <li>b. Each additional tanks</li> </ul> </li> </ul>	382.50	398.76 111.65	Increase
<ul> <li>b. Each additional tanks</li> <li>17. Fuel Terminal <ul> <li>a. With tanks over 5,000 gallons each (up to 10 tanks)</li> <li>b. Each additional tank</li> </ul> </li> </ul>	433.50 107.10	451.92 111.65	Increase Increase
<ol> <li>Fumigation and Insect Fogging         <ul> <li>Fumigation or thermal insecticidal fogging which is dangerous, noxious or</li> <li>poisonous to life or health of human beings or which constitute a fire</li> <li>hazard, per structure or application</li> </ul> </li> </ol>	76.50	79.75	Increase
<ul> <li>19. Garage, Mechanical Repair and Service Stations</li> <li>a. Without gas or fuel pumps: Use of any building, shed, or enclosure (less than 5,000 Sq. Ft.) as a place of business for mechanical repairs or servicing or repairing motor vehicles</li> </ul>	127.50	132.92	Increase
20. Gate Inspection a. Annual Inspection per access point	76.50	79.75	Increase
<ul> <li>21. Boilers <ul> <li>a. Fee in addition to Occupancy Inspection</li> </ul> </li> <li>22. Elevator <ul> <li>a. Fee in addition to Occupancy Inspection</li> </ul> </li> </ul>	20.40 25.50	21.27 26.58	Increase
23. Hazardous Chemicals/ Material	255.00	265.84	Increase
24.       Hospitals         a.       Up to 100 Beds         b.       Each additional Bed         c.       Common Areas up to 2 floors         d.       Each additional floor	612.00 2.55 112.20 45.90	638.01 2.66 116.97 47.85	Increase Increase Increase Increase
<ul> <li>25. Hotels / Motels / Dormitories / Lodging / Rooming Houses</li> <li>a. Per building up to 50 units under same management with/without meals, minimum</li> <li>b. Plus each additional unit over 50</li> <li>c. Common Areas: Up to 2 floors</li> </ul>	331.50 2.55 51.00	345.59 2.66 53.17	Increase Increase Increase
<ul> <li>d. Each additional floor</li> <li>26. Industrial / Manufacturing Occupancies</li> <li>a. Up to 1,000 Sq. Ft.</li> </ul>	30.60 112.20	31.90 116.97	Increase

I. FINL		Final FY 2018	Proposed FY 2019	<u>Comments</u>
	b. 1,001 to 5,000 Sq. Ft. c. 5,001 to 10,000 Sq. Ft.	153.00 204.00	159.50 212.67	Increase Increase
	d.       10,001 to 50,000 Sq. Ft.         e.       50,001 to 200,000 Sq. Ft.	306.00 408.00	319.01 425.34	Increase Increase
	f. Over 200,000 Sq. Ft.	510.00	531.68	Increase
27.	Industrial / Manufacturing Occupancies High Hazard as classified by NFPA Life Safety	596 50	C111 AD	Increase
	<ul> <li>a. Up to 5,000 Sq. Ft.</li> <li>b. For every 1,000 Sq. Ft. or portion there of</li> </ul>	586.50 25.50	611.43 26.58	Increase
28.	Lumber Yards and Wood Milling Plants	306.00	319.01	Increase
29.	Mobile Home and Recreational Vehicle Park a. 1 to 100 Sites	153.00	159.50	Increase
	b. Over 100 Sites and additional per site fee	2.04	2.13	Increase
30.	Nursing Homes         a.       Up to 100 Beds         b.       Each additional Bed	255.00 2.04	265.84 2.13	Increase
	c. Common Areas up to 2 floors d. Each additional floor	51.00 30.60	53.17 31.90	Increase Increase
31.	Other Residential Facility			
	a. 1 to 16 Persons b. > 16 Persons	127.50 200.43	132.92 208.95	
	<ul> <li>c. Plus each additional Licensed Clients</li> <li>d. Common Areas up to 2 floors</li> <li>e. Each additional floor</li> </ul>	2.04 51.00 30.60	2.13 53.17 31.90	Increase Increase Increase
32.	Storage / Parking Garage Occupancies	30.00	51.90	
	a. Up to 1,000 Sq. Ft. b. 1,001 to 5,000 Sq. Ft.	112.20 153.00	116.97 159.50	Increase Increase
	c.       5,001 to 10,000 Sq. Ft.         d.       10,001 to 25,000 Sq. Ft.	214.20 280.50	223.30 292.42	Increase
	e. 25,001 to 50,000 Sq. Ft. f. 50,001 to 100,000 Sq. Ft.	357.00 433.50	372.17 451.92	Increase Increase Increase
	g. 100,001 to 200,000 Sq. Ft. h. Over 200,000 Sq. Ft. i. Common Areas up to 2 floors	561.00 663.00 51.00	584.84 691.18 53.17	Increase
	j. Each additional floor	30.60	31.90	Increase
33.	Waste Material Handling Plants a. Up to 5,000 Sq. Ft.	204.00	212.67	Increase
	b.       5,001 to 10,000 Sq. Ft.         c.       10,001 to 50,000 Sq. Ft.         d.       50,001 to 200,000 Sq. Ft.	255.00 357.00	265.84 372.17	Increase Increase Increase
	d. 50,001 to 200,000 Sq. Ft. e. over 200,000 Sq. Ft.	510.00 765.00	531.68 797.51	Increase
34.	Welding Permit a. Welding or cutting operations, excluding job sites	204.00	212.67	Increase
35.	NFPA 704 Placarding			
	a.One time feeb.Replacing or Revising Placards	204.00 153.00	212.67 159.50	Increase
36.	Miscellaneous a. Not classed above (Minimum 4 hour fee)	127.50	132.91/hr	Increase
37.	Sparkler Sales		+52.1347111	
	a. Sale of sparklers requires submittal of site plan. Each use (30 day permit)	153.00	159.50	Increase
38.	Fireworks - Public display; Shooters Certification			lin norma e a
	a. Each use b. Annual Shooters Certification Compliance evaluation	306.00 153.00	319.01 159.50	Increase

II. FIF	E-RESCUE DEPARTMENT*	<u>Final FY 2018</u>	Proposed FY 2019	<u>Comments</u>
39. 40.	Pyrotechnic Display Photometric Evaluation a. Each Occupancy	255.00	265.84 132.92	Increase
41.	Special Request Inspection a. When requested, shall be charged per Inspector and per hour with a	129.00/hr	132.91/hr	Increase
42.	minimum of 4 hours Special Event Permit Fee a. Not including Inspection	510.00	531.68	Increase
<b>43</b> . 44.	Max Occupancy Certificate a. Each Occupancy Tents, Membrane Structures and other Covered Structures (maximum 30 day	127.50	132.92	Increase
	permit) a. Use of structure for outdoor assembly and exhibition	153.00	159.50	Increase
45.	Occupying a Commercial Building without a CO and/or BTR a. Will result in a fine of \$159.50 per occurrence and \$159.50 per day until the	153.00	159.50	Increase
46.	CO is obtained or building vacated and or BTR is issued Follow-up visits less than 30 minutes			
	<ul> <li>After initial inspection for verification of minor corrections and full compliance. Courtesy Inspection** (Only if in full compliance)</li> </ul>	No Charge	No Charge	No Change
47.	Follow-up visits greater than 30 minutes a. After initial inspection for verification of minor corrections and full compliance. Courtesy Inspection** (Only if in full compliance)	35.70	37.22	Increase
48.	compliance. Courtesy Inspection** (Only if in full compliance) Re-Inspection Origi	inal Inspection Fee Or	riginal Inspection Fee	No Change
49.	Additional Occupational Business Tax Receipt issued in Occupancy - Inspection Administration Fee			
	<ul> <li>Additional Occupational Business Tax Receipt (BTR) issued for a related operation within a single business entity under the same ownership in the same location or a license issued to an individual holding a professional license who operates as part of a group constituting a single business entity under the same ownership in the same location.</li> </ul>	20.40 per BTR	21.27 per BTR	Increase
50.	Verification Test Fees a. Fire Detection and Annunciation	76.50	79.75	Increase
54	b. Fixed Fire Suppression c. Smoke Evacuation System	76.50 204.00	79.75 212.67	Increase
51.	Fire Sprinkler System a. Sprinkler inspection up to 49 heads b. each additional head	306.00 0.77	319.01 0.80	Increase Increase
52.	Rough Inspection of Fire Suppression System (each request) a. Rough inspection up to 49 heads b. each additional head	255.00 0.77	265.84 0.80	Increase Increase
<b>F ()</b>	(Including Flush and Pressure Test)	257.00	777.47	Increase
53. 54.	Standpipe Test and Inspection / Recertification (each request) Fire stopping Inspection	357.00	372.17	morease
	a. Fire rated penetration inspections	306.00	319.01 319.01	Increase New
55.	Emergency Life Safety System a. Emergency Power Exit Lighting and Signs	255.00	265.84	Increase
56.	Miscellaneous a. Not classed above (Special Request - minimum 4 hours per Inspector)	127.50/hr	132.92/hr	Increase

v 11.		<u>Final FY 2018</u>	Proposed FY 2019	<u>Comments</u>
	57. Re-Test	100% of Original Fee	100% of Original Fee	No Change
	58. Re-Inspection / not ready	100% of Original Fee	100% of Original Fee	No Change
	59. Hydrant Use Permit a. Meters each site	153.00	159.50	Increase
	60. Hydrant Flow Test	357.00	372.17	Increase
В.	Emergency Medical Transport Services			
	<ol> <li>Ambulance Football Stand-by Detail for School Board         <ul> <li>School Board Contract (4 minimum)</li> <li>Each additional hour</li> </ul> </li> </ol>	550.00 137.50	550.00 137.50	No Change No Change
	<ol> <li>Ambulance Football Stand-by Detail (Private Payer)         <ul> <li>Each additional hour</li> </ul> </li> <li>Advanced Life Support services with patient transport         <ul> <li>Plus: Per mile</li> </ul> </li> </ol>	1,000.00 250.00 700.00 10.00	1,000.00 250.00 800.00 10.00	No Change No Change Increase No Change
	<ul> <li>Advanced Life Support II services with patient transport <ul> <li>a. Plus: Per mile</li> </ul> </li> <li>5. Oxygen Administration Fee</li> <li>6. Basic Life Support services with patient transport <ul> <li>a. Plus: Per mile</li> </ul> </li> </ul>	750.00 10.00 30.00 700.00 10.00	850.00 10.00 30.00 800.00 10.00	Increase No Change No Change Increase No Change
	7. CPR Heart saver Class per person (minimum 4 people)	50.00	50.00	No Change
	8. CPR Heart care Class per person (minimum 4 people)	75.00	75.00	No Change
	9. First Aid Class per person (minimum 5 people)	50.00	50.00	No Change
	10. Fire Safety/Extinguisher Training (minimum 4 people)	85.00	85.00	No Change
	11. Non Resident Fee		200.00	New
C.	Fire False Alarm Fees			
	1. Residential a. First	-	-	No Change
	b. Second c. Third d. Fourth e. Fifth	- 51.00 102.00 204.00	- 53.17 106.34 212.67	No Change Increase Increase Increase
	f. Sixth or more, each	408.00	425.37	Increase
	2. Commercial/Multi-Family a. First	_	-	No Change
	b. Second c. Third	- 102.00	- 106.34	No Change
	d.     Fourth       e.     Fifth       f.     Sixth or more, each	204.00 408.00 816.00	212.67 425.34 850.68	Increase Increase Increase
D	Fire Permits			
	1. Rescue Unit Vehicle	91.80/hr.	95.70/hr.	Increase
	2. Emergency Fire Watch			

VII.	FIRE-RESCUE DEPARTMENT*	<u>Final FY 2018</u>	Proposed FY 2019	<u>Comments</u>
	<ul> <li>When Fire Watch is required by Code or requested by owner, outside regular operating hours, the owner will be charged \$132.92 per hour Fire Fighter assigned with a minimum of 4 hours</li> </ul>	127.50/hr.	132.92/hr.	Increase
	b. Minimum fee	510.00/FF	531.68/FF	Increase
E.	Fire Plan Review Fees			
	1 Fire Pump Controller a. Up to 750 GPM	51.00	53.17	Increase
	b. Up to 1,000 GPM c. Up to 1,250 GPM	76.50	79.75 106.34	Increase
	d. Up to 1,500 GPM e. Up to 1,750 GPM	127.50 153.00	132.92 159.50	Increase Increase
	f. Up to 2,000 GPM	204.00	212.67	Increase
	2. Installation of Flammable Liquid Tanks a. Pump, Piping & Connections	127.50	132.92	Increase
	<ul> <li>b. 0 to 4,000 gallons</li> <li>c. Each Additional 1,000 gallon</li> <li>d. Emergency Shut Off</li> </ul>	255.00 51.00	265.84 53.17	Increase Increase Increase
	3. Medical Gas Systems	51.00	53.17	mercease
	a. System b. Each Additional Outlet	255.00 10.20	265.84 10.63	Increase Increase
	c. Smoke Evacuation System	540.60	563.47	Increase
	A. Security Bars     a. 8 or less	25.50	26.58	Increase
	b. Each Additional Opening	2.55	2.66	Increase
	<ol> <li>Review of Fire Suppression System Plans (Acceptance Test and Inspection-each request)</li> </ol>			
	a. 1 to 20 heads b. 21 to 49 heads	255.00 306.00	265.84 319.01	Increase
	c. Plus each head over 49	0.77	0.80	Increase
	6. Standpipe Systems a. Review of Standpipe System Plans	408.00	425.34	Increase
F.	Plan Review Fees			
	1. Process plans for work done without a permit			
	a. All Occupancies	Double Permit Fee	Double Permit Fee	No Change
	Preliminary Inspection Fees     a.   0 to 5,000 Sq. Ft.	127.50	132.92	Increase
	b. over 5,000 Sq. Ft 125.00 per Inspector/per hour	127.50	132.92	Increase
	<ol> <li>Up Front Processing Fee</li> <li>a. Upon receipt of permit application a nonrefundable upfront fee shall be paid.</li> </ol>			No Change
	Fee shall be credited towards final permit fee 30% o	permit	0% of the cost of a new permit	ine onenge
	<ol> <li>Review of Non-applicable Plans</li> <li>a. Review of plans to determine if they require further Life Safety Review</li> </ol>	20.40	21.27	Increase
	5. Process Lost Plan	20.+0	21.2,	
		riginal permit fee - 127.50 minimum 127.50	Original permit fee - 130.31 minimum 132.92	Increase
	a. All Occupancies	Over 1/2 hr.work-	Over 1/2 hr.work- Driginal fee - Major plan	No Change
	revisio	ons, re-works, or as re	visions, re-works, or as uilt plans submitted will	
		charged an original review fee	be charged an original review fee	

VII.	FIRE-RESCUE DEPARTMENT*	Final FY 2018	Proposed FY 2019	<u>Comments</u>
	<ul> <li>7. Site Plan Review <ul> <li>a. All Occupancies</li> <li>Water Main Extensions; Up to \$1,000.00 cost</li> <li>b. For each additional \$1,000 or fraction thereof estimated costs</li> </ul> </li> <li>8. Technical Professional Services</li> </ul>	1st Hour 255.00/each additional hour or portion thereof 127.50	212.67 130.31 2.09 1st Hour 265.84/each additional hour or portion thereof 125.00	New Correction New Increase
	9. Special Request Plans Review (Expedite, etc.)	255.00 per hour with a minimum of 2 hours/each additional hour or portion thereof 127.50 in addition to the applicable plan review, inspection or re- inspection fee	125.00 in addition to the	Increase
	<ol> <li>Minimum Fee for Building/Construction (not classified) Permits         <ul> <li>This minimum fee for permits is applicable to all items that have not been delineated in this schedule.</li> </ul> </li> <li>Review of New Building or Additions         <ul> <li>Minimum permit fee</li> <li>For each 100 Sq. Ft. or fraction part up to 200,000 Sq. Ft.</li> <li>For each additional 100 Sq. Ft. or fraction &gt; 200,000 Sq. Ft.</li> </ul> </li> </ol>	255.00 255.00 5.10 3.57	265.84 265.84 5.32 3.72	Increase Increase Increase Increase
	<ol> <li>Review of Industrial / Storage /Parking Garage (Group E F as per FBC)         <ul> <li>Minimum permit fee</li> <li>For each 100 Sq. Ft. or fraction part up to 200,000 Sq. Ft.</li> <li>For each additional 100 Sq. Ft. or fraction &gt; 200,000 Sq. Ft.</li> </ul> </li> <li>Review of All Other Commercial (Non-specified)         <ul> <li>Minimum permit fee</li> <li>Minimum permit fee</li> <li>For each 100 Sq. Ft. or fraction part up to 200,000 Sq. Ft.</li> </ul> </li> </ol>	250.00 7.75 3.75 255.00 5.10 3.57	260.63 8.08 3.91 265.84 5.32 3.72	Increase Increase Increase Increase Increase Increase
	<ul> <li>14. Greenhouse / Agriculture / Buildings / Screen Enclosures / Trailer Additions <ul> <li>a. Minimum permit fee</li> <li>b. For each 100 Sq. Ft. or fractional part of floor area</li> </ul> </li> <li>15. Water Towers / Pylons / Bulk Storage - Tank <ul> <li>Foundations / Seawalls / Rigid Canopies /</li> <li>Buckheads / Marquees / Unusual Limited - Use Building <ul> <li>a. Minimum permit fees</li> </ul> </li> </ul></li></ul>	153.00 2.30 255.00	159.50 2.40 265.84	Increase Increase
	<ul> <li>b. For each \$1,000.00 of estimated costs or fractional part.</li> <li>16. Review of Alterations &amp; Repairs to Safety Systems, Building &amp; Other Structures <ul> <li>a. Minimum permit fees</li> <li>b. Up to \$1,000.00 of estimated costs or fractional. For each additional</li> <li>\$1,000.00 of estimated costs or fractional part thereof</li> </ul> </li> <li>17. Temporary Certificate of Occupancy Fee (TCO)</li> </ul>	5.10 255.00 10.71 Fee + 53.04	5.32 265.84 11.17 Fee + 55.29	Increase Increase Increase
	<ul> <li>a. A Fee equivalent to the Life Safety inspection fee +\$55.29 Administration Fee. Subsequent requests will be charged at the same rate</li> <li>18. Minimum Fees for Plan Review for Building Permit <ul> <li>a. This fee includes fire plan review only up to 5000 Sq. Ft.</li> <li>b. each additional Sq. Ft. over 5000.</li> </ul> </li> <li>19. Life Safety Re-inspection and Partial Inspection for Certificate of Occupancy</li> </ul>	Life Safety Inspection Fee + 53.04 255.00 min fee + .07/Sft. 178.50	Life Safety Inspection Fee + 55.29 265.84 min fee + .07/Sft. 186.09	Increase Increase No Change Increase

			<u>Final FY 2018</u>	Proposed FY 2019	<u>Comments</u>
	20.	Review of Fire Alarm Plan (Review and one FLS Inspection)			
		<ul> <li>a. 1 to 6 devises</li> <li>b. 6 to 100 devises</li> <li>c. Plus each devise over 100</li> </ul>	204.00 306.00 2.55	212.67 319.00 2.66	Increase Increase Increase
		Early Warning System a. Minimum Fee b. Plus each devise over 100	306.00 2.55	319.01 2.66	Increase Increase
	22.	Smoke Control System	540.60	563.58	Increase
	23.	Review of Special Extinguishing System	357.00	372.17	Increase
		Fire Department Pumper a. Use of fire department pumper or similar equipment required or requested for testing and or inspection of any fire protection systems	1,530.00	1595.03/hr	Increase
	25. 26.	for testing and or inspection of any fire protection systems. Review of Fire Pump Plans Fire Pump Test and Inspection / Recertification	357.00 306.00	372.17 319.00	Increase
		Generator Acceptance Test and Inspection Emergency Evacuation Plan Review	255.00 127.50	265.84 132.92	Increase Increase
G	Onora	tions/Training Division			
G.		i <b>tions/Training Division</b> Fire Suppression Unit	500.00/hr.	500.00/hr.	No Change
	2.	Medical Rescue Unit	250.00/hr.	250.00/hr.	No Change
		Single Resource (Batt/Staff) Unit	100.00/hr.	100.00/hr.	No Change
		<ul> <li>Extra duty detail</li> <li>a. Extra duty detail is charged per hour per personnel assigned with a minimum of 4 hours.</li> </ul>	75.00/hr.	75.00/hr.	No Change
		<ul> <li>Event detail hours begins one hour before and terminate one hour after the event conclusion.</li> </ul>	300.00/FF	300.00/FF	No Change

(\*) Beginning October 1, 2016 and on each October 1 thereafter, fire rescue fees (excluding section B and G herein) shall be adjusted to reflect the cost of doing business, measured by fluctuation in the Consumer Price index (CPI) (All Urban Consumers, Miami, Fort Lauderdale, Florida) as published by the U.S. Department of Labor, Bureau of Labor, Statistics or its successor agency based on there percentage change in the CPI from the previous June to June of the year in which the adjustment is affected. The rate schedule shall be adjusted annually unless otherwise amended by an action of the City Commission. It shall not be necessary to amend this article or any part thereof by ordinance or resolution, nor to cause publication or conduct a public hearing prior to the annual adjustment of the rate schedule pursuant to this subscription. The annual adjustment for fire fees as authorized above shall be kept on the file in the City Clerk's office.

## VIII. INFORMATION TECHNOLOGY DEPARTMENT

		Final FY 2018	Proposed FY 2019	<u>Action</u>
Α.	Audio Visual / Information Technology (per hour)	40.00	40.00	No Change
В.	Audio Visual / Information Technology / Overtime / Weekend (per hour)	60.00	60.00	No Change

## IX. OFFICE OF MARKETING AND PUBLIC RELATIONS DIVISION

		Final FY 2018	Final FY 2018	Proposed FY 2019	Proposed FY 2019	<u>Comments</u>
Α.	Marketing Services Price List		///		///	
		Promotion Charge	Design Fee (if	Promotion Charge	Design Fee (if	
	Service		applicable)		applicable)	
	Administrative Fee			250.00		New
	Banner	300.00	50.00/hour	300.00	50.00/hour	No Change
	E-mail Marketing	300.00	50.00/hour	300.00	50.00/hour	No Change
	Flyer	300.00	50.00/hour	300.00	50.00/hour	No Change
	Press Release	300.00	50.00/hour	300.00	50.00/hour	No Change
	Social Media	300.00	50.00/hour	300.00	50.00/hour	No Change
		Contact OMPR for	75.00/hour	Contact OMPR for	75.00/hour	
	Videography	pricing		pricing		No Change
		Contact OMPR for	75.00/hour	Contact OMPR for	75.00/hour	
	Voiceover	pricing		pricing		No Change
	Website Placement	300.00	50.00/hour	300.00	50.00/hour	No Change
	Rush Fee (within 24-48 hours)	150.00		150.00		No Change
	General Design Fee Per Hour		50.00/hour		50.00/hour	No Change
	Marketing Services Price List					
	Sponsored Social Media	<del>50.00/hour</del>				Delete
	Press Release	<del>50.00/hour</del>				Delete
	E-mail Marketing	<del>50.00/hour</del>				Delete
	Website Placement	<del>50.00/hour</del>				Delete
	Banner	<del>50.00/hour</del>				Delete
	Flyer	<del>50.00/hour</del>				Delete

**Terms and Conditions** OMPR reserves the right to deny any request for marketing services. OMPR will make every effort to ensure that we provide the client with all requested services within a timely manner. Prices exclude printing services. Design Fee minimum of one (1) hour. Internal Clients: OMPR will request quotes. External Clients: Client will request quotes as needed.

Final FY 2018	Final FY 2018	Proposed FY	Proposed FY 2019
		2019	

<u>Comments</u>

Resident Non-Resident Reside

ent	Non-Resident	
ent	Non-Resident	

Alter in Proceedings of Control (1) Alter C	Rental Fees																						
alicen: 34 even Keriet   1,25.00   1,200.00		<del>(1 field</del>	<del>1) - P</del> e	<del>er Day</del>	Z									 125.0	0	1	25.04	Ð					Delete
al noon: A bour Area (Norma Function (Norma Function) allows and Associated (Commerchand) Anotae and anotae (Commerchand) Anotae Ano	Ballroom - Security Deposit													400.0	0	4	100.0	0	500.0	0	500.0	0	Increase
alices:         475.00         90.00	Ballroom - 8 Hour Rental		<b>.</b> .	、 、																			Increase
allesser, - Baser sender Converse Manner Land ()         -1.99.00         N/A         >Door           allesser, - Baser sender Converse Manner Land ()         120.00         12														-							-		
alkase : index		1997 T. 1997 T																	500.0	U	500.0	U	Delete
air Control State         14500	allroom - 8 hour rental (Commerci	<del>al Non  </del>	Mirar	<del>nar ba</del>	<del>ised)</del>									₩/	A.	<del>1,</del> 3	<del>80.0</del>	θ					Delete
alicon Britour (Arr. per vent (No Event age Included) 200.00 100.00 100.00 100.00 No Com alicon Project (Note (No Event ) Deport 100 No Com alicon Charact Chain - Security Deport 100 No Com andrel - Security Deport 100 No Event 100 No Com andrel - Security Deport 100 No Event 100 No Com andrel - Security Deport 100 No Event 100	Ballroom - Additional Hours													100.0	0	1	20.0	0					Ū
Jake Date Security Deposit         SDL00         S			as Incl	ludod)	۱.									100.0	n N	1	00 0	<b>∩</b>					
alloom         50.00         50.00         50.00         50.00         10.00         No.00           anddroin         50.00         50.00         15.00         10.00         No.00           anddroin         50.00         50.00         15.00         10.00         No.00           anddroin         50.00         50.00         50.00         10.00         No.00           anddroin         50.00         50.00         50.00         50.00         10.00         No.00           anddroin         50.00         50.00         50.00         50.00         10.00         No.00           anddroin         25.00         30.00         10.00         No.00         50.00         50.00         10.00         No.00           aschall         50.00         50.00         50.00         50.00         10.00         No.00         No.00         10.00         No.00         10.00         No.00         10.00         No.00         10.00         No.00         10.00         No.00         10.00         No.00<				iuueu)	1									100.0	v <b>u</b>	L	.00.0	U					
andddell       Security Deposit       Sp000       Sp000<														50.0	0		50.0	0			50.0	ı 0	
anderell Weekerster Anderell Weekerster Andere Weekerster Andere Weekerster Andere Andere Weekerster Andere Weekerst	Ballroom Chiavari Chairs (Each)													6.0	0		6.0	0					No Chang
andshell Weaklays (Mon-Thru) & Hour Rental         900.00         100.00         New Additional Hour in the stand Additional Hour is andshell Weaklays (Mon-Thu) Each Additional Hour is addited by Pair Manifeshaning (Mon-Thu)         150.00         50.00         New Additional Hour is additional Hour is additional Hour is addited by Pair Manifeshaning (Mon-Thu)         150.00         25.00         30.00         New Additional Hour is additis additis Hour Hour Hour Hour Hour Hour Hour Hour		ur Pontr	<b>-1</b>																				
add.Bid.Webkedb.Jirt.Sub.List.WithUbg.Div.List.WithUbg.																							
akebu (Sobbit Heil Field Paris (Uning/Parity)         2500         3000         2500         3000         2500         8000         No Dam           akebba (Sobbit Heil Field Parity)         3000         2500         3000         5000         No Dam           akebba (Sobbit Heil Field Parity)         3000         5000         5000         5000         80000         8000         8000				our																			
sebal Should Ratine Ber Hour         25.00         30.00         25.00         30.00         Ne Cenn seterbal Should Machine Ber Hour           seterbal Should Should Ratine Ber Hour         500.00         500.00         500.00         500.00         150.00				Hour																			New
asterlaul (Sinophing Machine) Per Hour         40.00         142.00         142.00         142.00         142.00         142.00         142.00         150.00		Painting	g)																				
saketball Gymnasium - Berunty Deposit         500.00         500.00         500.00         10000		our												۷۵.۷	v		JU.U	v					
asketball ourdoor Own Fer Hour         800.00         960.00         800.00         960.00         Normal           asketball verinax Machine Per Hour         40.00         35.00         42.00         Normal           titt Hall Commission Chambers A Geurity Depositi         190.00         190.00         190.00         Normal           titt Hall Commission Chambers M Genre Hour         40.00         190.00         190.00         Moreal           titt Hall Commission Chambers M Genre Fer Hour         75.00         190.00         190.00         Moreal           titt Hall Commission Chambers M Genre Fer Hour         75.00         190.00         190.00         Moreal           titt Hall Commission Chambers M Genre Fer Hour         75.00         190.00         190.00         Normal           titt Hall Commission Chambers M Genre Fer Hour         75.00         190.00         190.00         Normal           titt Hall Commission Chambers M Genre Fer Hour         25.00         30.00         25.00         30.00         Normal           titt Hall Commission Chambers M Genre Fer Hour         25.00         30.00         120.00         120.00         120.00         120.00         120.00         100.00         Normal           titt Hall Commission Chambers M Genre Hour         25.00         30.00         50.														500.0	)0	5	500.0	0					
sixetball vertions watchine Per Hour         35,00         42,00         New           asketball vertinax Machine Per Hour         40,00         42,00         New           ty Hall Commission Chambers Security Deposit         300,00         New         1,000,00         New           ty Hall Commission Chambers Ach Additional Hour         75,00         75,00         More All         New           ty Hall Commission Chambers Ach Additional Hour         40,00         100,00         New           ty Hall Commission Chambers Ach Additional Hour         50,00         815,00         815,00         Newed           ty Hall Commission Chambers Ach Additional Hour         50,00         100,00         New         100,00         New           ty Hall Coby Security Deposit         100,00         New         100,00         New         100,00         New           ty Hall Loby Ich Additional Hour         50,00         100,00         100,00         100,00         New           ty Hall Coby Ich Additional Hour         25,00         100,00         120,00         New           ty Hall Coby Ich Per Hour         25,00         100,00         120,00         New           rick Field Per Hour Rental         00,00         65,00         65,00         00,00         No Cean <tr< td=""><td>Basketball Gymnasium - Per Hour</td><td></td><td></td><td></td><td></td><td></td><td></td><td></td><td></td><td></td><td></td><td></td><td></td><td></td><td></td><td></td><td></td><td></td><td></td><td></td><td></td><td></td><td></td></tr<>	Basketball Gymnasium - Per Hour																						
sketel Verlina van Andrine Per Hour         40,00         42,00         New           ity Hall Commission Chambers - Security Deposit         300,00         300,00         New           ity Hall Commission Chambers (A Hour Rental) w/Front Desk Staff (Non-Profit-Res Rate)         1,100,00         New         New           ity Hall Commission Chambers MS Service Per Hour         40,00         40,00         Rever, Inter           ity Hall Commission Chambers AC Service for Non-Office Hours         815,000         600,00         600,00         New           ity Hall Commission Chambers AC Service for Non-Office Hours         500,00         600,00         New         New           ity Hall Lomby Security Deposit         100,00         100,00         New         New         New           ity Hall Lobby Cach Additional Hour         500,00         600,00         600,00         No. Cham           ity Hall Lobby Cach Additional Hour         50,00         600,00         600,00         No. Cham           ity Hall Lobby Sech Additional Hour         50,00         600,00         600,00         No. Cham           ity Hall Lobby Sech Additional Hour         25,00         30,00         25,00         30,00         25,00         No. Cham           ity Hall Lobby Sech Additional Hour         60,00         50,00         60,		al												800.0	0	ç	960.0	0					_
thy Hall Commission Chambers (4 Hour Rental) w/Front Desk Staff (Non-Profit Res Rate)         1,320.00         Moved. Intra- towed. Intra- Inter In		our																					
Ity Hall Commission Chambers Each Additional Hour         75.00         Kored           ity Hall Commission Chambers MUS Service Per Hour         40.00         40.00         Kored           ity Hall Commission Chambers AVC Service for Non-Office Hours         1815.00         815.00         815.00         815.00         815.00         80.00         Newed           ity Hall Lobby Servirty Deposit         500.00         600.00         Newe	City Hall Commission Chambers - Se	curity E	Depos	it															300.0	0	300.0	0	New
titt Hall Commission Chambers Kall Additional Hour       75,00       75,00       Moed         titt Hall Commission Chambers MIS Service Per Hour       40,00       40,00       Noed         titt Hall Commission Chambers MIS Service Per Hours       100,00       100,00       New         titt Hall Cobry Security Deposit       100,00       100,00       New         titt Hall Lobby K.K Service for Non-Office Hours       75,00       75,00       New         titt Hall Lobby K.H dott Rentall       150,00       128,00       New         titt Hall Lobby K.H dott Rentall       120,00       128,00       New         titte Heil Per Hour       25,00       30,00       22,00       No.00       New         titte Heil Per Hour       50,00       65,00       60,00       No.00       New         titte Heil Per Hour       60,00       65,00       60,00       No.00       New         titte Heil Per Hour       60,00       65,00       60,00       No.00       No.00         titte Heil Per Hour       60,00       65,00       60,00       No.00       No.00         titte Heil Per Ber Lour Per Hour       25,00       30,00       226,00       20,00       226,00       No.00       No.00         titte Heil Per Ber Lining/Paning)	City Hall Commission Chambers (4 H	lour Re	ntal) v	w/Fro	nt De	esk St	aff (	Non	-Pro	fit-Re	es Ra	ate)							1,100.0	0	1,320.0	0	
tip Hall Commission Chambers A/C Service for Non-Office Hours       10000       40.00       Moore distance         tip Hall Commission Chambers A/C Service for Non-Office Hours       100.00       New distance       500.00       600.00       New distance         tip Hall Lobby (A Hour Rental)       500.00       250.00       30.00       75.00       New distance         omputer Room Per Hour       75.00       30.00       25.00       30.00       New distance         rick et Field Ps Hour Rental       100.000       50.00       60.00       No. Cean distance         rick et Field Ps Hour       50.00       60.00       50.00       60.00       No. Cean distance         rick et Field Ps Hour       60.00       65.00       60.00       No. Cean distance       125.00       30.00       No. Cean distance         ootball Field with Lights Per Hour       60.00       65.00       60.00       No. Cean distance       15.00       180.00       No. Cean distance         ootball Field with Lights Per Hour       200.00       240.00       48.00       No. Cean distance       15.00       180.00	Tity Hall Commission Chambers Fac	h Addit	ional	Hour															75 0	n	75 0		
ity Hall Lobby - Security Deposit       100.00       100.00       100.00       New         ity Mall Lobby (Al Hour Rental)       15000       15000       180.00       New         ity Hall Lobby Each Additional Hour       25.00       30.00       15000       180.00       New         ity Hall Lobby Cach Additional Hour       25.00       30.00       15000       180.00       New         ricket Field Per Hour       25.00       30.00       50.00       60.00       10.00       120.00       New         ricket Field Per Hour       25.00       30.00       60.00       65.00       66.00       New         ricket Field Per (Lining/Painting)       200.00       240.00       240.00       30.00       Ne Chan         ootball Field Prep (Lining/Painting)       200.00       240.00       100.00       100.00       New         antoral Field Prep (Lining/Painting)       200.00       240.00       100.00       New         antoral Field Prep (Lining/Painting)       200.00       75.00       90.00       New         antoral Field Prep (Lining/Painting)       200.00       75.00       90.00       New         uhtipurpose Room - Security Deposit       75.00       90.00       10.00       10.000       New <tr< td=""><td></td><td></td><td></td><td></td><td></td><td></td><td></td><td></td><td></td><td></td><td></td><td></td><td></td><td></td><td></td><td></td><td></td><td></td><td></td><td></td><td></td><td></td><td>Moved</td></tr<>																							Moved
ty Hall Lobby (4 Hour Rental)         500.00         600.00         New           ty Hall Lobby (2ach Additional Hour         75.00         75.00         New           omputer Room Per Hour         150.00         120.00         180.00         New           ricket Field Per Hour         25.00         30.00         50.00         New           ricket Field Per Hour         50.00         60.00         50.00         60.00         New           ricket Field Per Hour         50.00         65.00         65.00         60.00         New           orball Field without Lights Per Hour         60.00         65.00         65.00         New           orball Field without Lights Per Hour         25.00         30.00         New         New           orball Field without Lights Per Hour         25.00         30.00         New         New           orball Field without Lights Per Hour         25.00         30.00         New         New           orball Field without Lights Per Hour         50.00         75.00         New         New           orball Field Prey (Lining/Painting)         20.00         240.00         New         New           orball Field Prey (New New/Holdsy)         75.00         90.00         New         New	City Hall Commission Chambers A/C	Service	e for N	Non-O	ffice	Houi	ſS												815.0	0	815.0	0	Moved
in Hall Lobby Each Additional Hour         75.00         75.00         75.00         75.00         New           induct Room Rer Hour         25.00         30.00         25.00         30.00         New           incket Field Per Hour         25.00         30.00         120.00         New         New           incket Field Per Ultning/Painting         100.00         120.00         New         New           incket Field Per Ultning/Painting         25.00         60.00         65.00         New           ootball Field with uith uithights Per Hour         60.00         55.00         60.00         New           ootball Field Per P (Lining/Painting)         200.00         240.00         New         New           actball Field Per P (Lining/Painting)         200.00         240.00         New         New           actball Field Per P (Lining/Painting)         200.00         240.00         New         New           actball Field Per P (Lining/Painting)         200.00         25.00         30.00         New           attrip uitry all Per P (Per Sin (Subject to Typel of Rental)         120.00         140.00         New           Autip uitry all Per P (Per Sin (Subject to Typel of Rental)         122.00         115.00         100.00         New <t< td=""><td>City Hall Lobby - Security Deposit</td><td></td><td></td><td></td><td></td><td></td><td></td><td></td><td></td><td></td><td></td><td></td><td></td><td></td><td></td><td></td><td></td><td></td><td></td><td></td><td></td><td></td><td></td></t<>	City Hall Lobby - Security Deposit																						
onguter Room Per Hour         150.00         150.00         180.00         New           nricker Field Per Hour         25.00         30.00         25.00         30.00         No. Change           nicker Field Per Journg/Painting)         50.00         60.00         50.00         60.00         No. Change           ield Rental Beyond Intended Ose Per Hour         125.00         60.00         65.00         60.00         No. Change           ootball Field with Lights Per Hour         60.00         65.00         60.00         85.00         No. Change           ootball Field without Lights Per Hour         25.00         30.00         25.00         30.00         No. Change           ootball Field without Lights Per Hour         20.00         240.00         240.00         No. Change           ootball Field Perg (inc. Linng/Painting)         40.00         48.00         No. Change         150.00         180.00         No. Change           anthorial Field Perg (inc. Linng/Painting)         40.00         75.00         90.00         No. Change         150.00         180.00         No. Change           anthorial Field Perg (inc. Linng/Painting)         40.00         75.00         90.00         No. Change         150.00         180.00         No. Change           anthorial Field		r																					
nicket Field - 8 Hour Rental       100.00       120.00       100.00       120.00       No Cham         nicket Field Prep (Linig/Painting)       50.00       60.00       50.00       60.00       No Cham         ield Rental Beyond Intended Use Per Hour       125.00       125.00       125.00       No Cham         ootball Field with Lights Per Hour       60.00       65.00       66.00       No Cham         ootball Field Without Lights Per Hour       25.00       30.00       126.00       No Cham         ootball Field Prep (Linig/Painting)       40.00       48.00       No Cham       No Cham         and Room Per Hour       150.00       120.00       240.00       No Cham         and Room Per Hour       150.00       180.00       Ne Cham         anter Room Per Hour       150.00       180.00       Ne Cham         anter Room Security Deposit       75.00       90.00       75.00       90.00       No Cham         Aultipurpose Room - 3 Hour Rental       1125.00       140.00       250.00       100.00       Increase         Aultipurpose Room - 3 Hour Rental Non-Profit/Weekday       75.00       75.00       100.00       Increase         Aultipurpose Room - Security Deposit       125.00       140.00       125.00       140.0	Computer Room Per Hour																						
ricket Field Prep (Lining/Painting)       50.00       60.00       50.00       60.00       No Cham         ield Behals Beyond Intended Use Per Hour       60.00       65.00       60.00       65.00       60.00       60.00       No Cham         ootball Field With Ughts Per Hour       60.00       25.00       30.00       25.00       30.00       No Cham         ootball Field Prep (Ining/Painting)       200.00       240.00       48.00       48.00       No Cham         ootball Field Prep (Re: Lining/Painting)       20.00       240.00       48.00       No Cham         and Room Pr Hour       150.00       180.00       Nov Cham         and Room Pr Hour       75.00       90.00       75.00       90.00       Nov Cham         Autipurpose Room - 3 Hour Rental Non-Profit/Weekday       75.00       90.00       75.00       90.00       Nor Cham         Autipurpose Room - 3 Hour Rental Non-Profit/Weekday       125.00       140.00       125.00       140.00       125.00       140.00       New         Autipurpose Room - 3 Hour Rental Non-Profit/Weekday       125.00       N/A       Delete       140.00       New       140.00       New       140.00       New       140.00       New       140.00       New       140.00       New	Cricket Field Per Hour													25.0	0		30.0	0	25.0	0	30.0	1 O	No Chang
ield Rental Beyond Intended Use Per Hour       125.00       125.00       New Jobal Field with Lights Per Hour       60.00       65.00       60.00       65.00       No Cham on the	Cricket Field - 8 Hour Rental																						
corbail Field with Lights Per Hour         60.00         65.00         60.00         65.00         No Cham           corbail Field Without Lights Per Hour         2500         300.00         240.00         260.00         120.00         100.00         100.00         100.00		er Hour	r											50.0	U		60.0	U					
cotball Field Prep (Lining/Painting)         200.00         240.00         200.00         240.00         No Cham           cotball Field Prep (Lining/Painting)         40.00         48.00         40.00         48.00         No Cham           iame Room Per Hour         150.00         180.00         Ne cham           iame Room Per Hour         150.00         180.00         Ne           nutripul Field Per Person (Subject to Type of Rental)         125.00         140.00         250.00         265.00         increase           Multipurpose Room - 3 Hour Rental Non-Profit/Weekday         75.00         75.00         100.00         100.00         increase           Multipurpose Room - 3 Hour Rental Non-Profit/Weekday         112.00         112.00         115.00         increase           Multipurpose Room - 3 Hour Rental Non-Profit/Weekday         125.00         N/A         Delete           Multipurpose Room - Ear Adultional Hour         125.00         N/A         Delete           Multipurpose Room - Ear Adultional Hour         125.00         N/A         Delete           Multipurpose Room - Ear Adultional Hour         125.00         N/A         Delete           Multipurpose Room - Ear Adultional Hour         125.00         N/A         Delete           Multipurpose Room - Ear Adultional Hour <td>Football Field with Lights Per Hour</td> <td></td> <td>60.0</td> <td>0</td> <td></td> <td>65.0</td> <td>0</td> <td></td> <td></td> <td></td> <td></td> <td></td>	Football Field with Lights Per Hour													60.0	0		65.0	0					
cotball Field Prep (Re-Lining/Painting)         40.00         48.00         40.00         48.00         No Cham           iame Room Per Hour         20.00         150.00         180.00         New           aniltorial Fee Per Hour Per Person (Subject to Type of Rental)         20.00         20.00         No Cham           Aultipurpose Room - Security Deposit         75.00         90.00         No Cham           Aultipurpose Room - 3 Hour Rental         125.00         140.00         250.00         100.00         100.00         Increase           Aultipurpose Room - 3 Hour Rental Non-Profit/Weekday         75.00         75.00         100.00         100.00         Increase           Aultipurpose Room - 3 Hour Rental Non-Profit/Weekend/Holiday         112.00         115.00         115.00         Increase           Aultipurpose Room - Er 3 Hours (Commercial Miramar based)         -125.00         N/A         Delete           Aultipurpose Room - Each Additional Hour         125.00         140.00         New           atio - Security Deposit         75.00         90.00         New           atio Large         150.00         60.00         60.00         No Cham           avilion Medium         Stotod         65.00         78.00         65.00         78.00         No Cham	Football Field without Lights Per Ho	ur												25.0	0		30.0	0	25.0	0	30.0	0 1	No Chang
ame Room Per Hour       150.00       180.00       New         anitorial Fee Per Hour Per Person (Subject to Type of Rental)       20.00       75.00       90.00       75.00       90.00       New         Autipurpose Room - Security Deposit       75.00       90.00       75.00       90.00       100.00       Increases         Autipurpose Room - 3 Hour Rental Non-Profit/Weekday       75.00       75.00       100.00       100.00       Increases         Autipurpose Room - 3 Hour Rental Non-Profit/Weekday       112.00       112.00       115.00       100.00       Increases         Autipurpose Room - 3 Hour Rental Non-Profit/Weekday       125.00       N/A       Delete         Autipurpose Room - 3 Hour Rental Non-Profit/Weekday       125.00       N/A       Delete         Autipurpose Room - Each Additional Hour       125.00       140.00       New         Autipurpose Room - Each Additional Hour       125.00       140.00       New         atio Acdium       115.00       138.00       New       138.00       New         atio Acdium       175.00       210.00       New       115.00       138.00       No Chan         avilion Medium       Veekday       55.00       78.00       55.00       78.00       78.00       78.00       78.00<	Football Field Prep (Lining/Painting)																						
anitorial Fee Per Hour Per Person (Subject to Type of Rental)         20.00         New           Aultipurpose Room - Security Deposit         75.00         90.00         75.00         90.00         No Chan           Aultipurpose Room - 3 Hour Rental         125.00         140.00         250.00         100.00         Increase           Aultipurpose Room - 3 Hour Rental Non-Profit/Weekday         75.00         75.00         100.00         100.00         Increase           Aultipurpose Room - 3 Hour Rental Non-Profit/Weekday         75.00         N/A         Delete           Aultipurpose Rooms - 2 Hours (Commercial Non Miramar based)         N/A         140.00         New           Aultipurpose Room - Each Additional Hour         125.00         N/A         Delete           Aultipurpose Room - Each Additional Hour         125.00         140.00         New           atio Arge         75.00         90.00         New           atio Arge         75.00         90.00         New           atio Arge         75.00         90.00         New           atio Iarge         75.00         90.00         New           avilion Medium - Weekday         65.00         78.00         65.00         78.00         No Chan           avilion Large - Security Deposit <t< td=""><td></td><td>ng)</td><td></td><td></td><td></td><td></td><td></td><td></td><td></td><td></td><td></td><td></td><td></td><td>40.0</td><td>IU</td><td></td><td>48.0</td><td>U</td><td></td><td></td><td></td><td></td><td>T</td></t<>		ng)												40.0	IU		48.0	U					T
Aultipurpose Room - 3 Hour Rental         125.00         140.00         250.00         265.00         Increase           Aultipurpose Room - 3 Hour Rental Non-Profit/Weekend/Holiday         112.00         112.00         115.00         100.00         Increase           Aultipurpose Room - 3 Hour Rental Non-Profit/Weekend/Holiday         112.00         112.00         115.00         115.00         Increase           Aultipurpose Rooms - Per 3 Hours (Commercial Miramar based)         -125.00         N/A         Delete           Aultipurpose Room - Each Additional Hour         125.00         N/A         Delete           Aultipurpose Room - Each Additional Hour         125.00         N/A         Delete           Icto - Security Deposit         75.00         90.00         New           atio Medium         115.00         138.00         New           avilion Medium - Security Deposit         50.00         60.00         50.00         60.00         No Chang           avilion Medium - Weekday         65.00         78.00         90.00         No Chang           avilion Large - Security Deposit         75.00         90.00         No Chang           avilion Large - Weekday         85.00         102.00         No Chang           avilion Large - Weekday         85.00         102.00 <td></td> <td>Subject</td> <td>: to Ty</td> <td>pe of</td> <td>Rent</td> <td>al)</td> <td></td>		Subject	: to Ty	pe of	Rent	al)																	
Aultipurpose Room - 3 Hour Rental Non-Profit/Weekday         75.00         75.00         100.00         100.00         Increase           Aultipurpose Room - 3 Hour Rental Non-Profit/Weekend/Holiday         112.00         112.00         115.00         115.00         Increase           Aultipurpose Rooms - Per 3 Hours (Commercial Miramar based)         -125.00         N/A         Delete           Aultipurpose Rooms - Per 3 Hours (Commercial Non-Miramar based)         N/A         140.00         New           Aultipurpose Room - Each Additional Hour         125.00         140.00         New           letball Court Per Hour         35.00         42.00         New           atio - Security Deposit         75.00         90.00         New           atio Large         75.00         60.00         50.00         60.00         No Chang           avilion Medium - Security Deposit         50.00         65.00         78.00         No Chang           avilion Medium - Weekend/Holiday         115.00         138.00         No Chang           avilion Large - Security Deposit         75.00         90.00         No Chang           avilion Large - Weekday         85.00         102.00         85.00         102.00         No Chang           avilion Large - Weekday         175.00         210.0																							No Chang
Aultipurpose Room - 3 Hour Rental Non-Profit/Weekend/Holiday         112.00         112.00         115.00         Increase           Aultipurpose Rooms - Per 3 Hours (Commercial Miramar based)         -125.00         N/A         -140.00         Delete           Aultipurpose Rooms - Per 3 Hours (Commercial Non Miramar based)         N/A         -140.00         Delete           Aultipurpose Room - Each Additional Hour         125.00         140.00         New           letball Court Per Hour         35.00         42.00         New           atio - Security Deposit         75.00         90.00         New           atio Large         115.00         138.00         New           avilion Medium - Security Deposit         50.00         60.00         50.00         60.00         No Chang           avilion Medium - Weekday         65.00         78.00         65.00         78.00         No Chang           avilion Large - Security Deposit         75.00         90.00         No Chang           avilion Large - Security Deposit         75.00         90.00         No Chang           avilion Large - Security Deposit         75.00         90.00         No Chang           avilion Large - Weekday         155.00         138.00         102.00         No Chang           avil	Multipurpose Room - 3 Hour Rental		иот:+ /\	Maalu	d = 1 /																		Increase
Hultipurpose Rooms         Per 3 Hours (Commercial Miramar based)         125.00         N/A         140.00         Delete           Aultipurpose Rooms         Per 3 Hours (Commercial Non Miramar based)         N/A         140.00         Delete           Aultipurpose Room - Each Additional Hour         125.00         140.00         New           International Court Per Hour         35.00         42.00         New           atio - Security Deposit         75.00         90.00         New           atio Medium         115.00         138.00         New           atio Large         175.00         20.00         New           avilion Medium - Weekday         65.00         78.00         66.00         No Chang           avilion Medium - Weekday         65.00         78.00         138.00         No Chang           avilion Large - Security Deposit         75.00         90.00         No Chang           avilion Large - Veekday         115.00         138.00         102.00         No Chang           avilion Large - Weekday         85.00         102.00         No Chang           avilion Large - Weekday         175.00         210.00         No Chang           avilion Large - Weekday         175.00         210.00         No Chang <t< td=""><td></td><td></td><td>-</td><td></td><td></td><td>- Holid</td><td>av</td><td></td><td></td><td></td><td></td><td></td><td></td><td></td><td></td><td></td><td></td><td></td><td></td><td></td><td></td><td></td><td></td></t<>			-			- Holid	av																
Aultipurpose Room - Each Additional Hour       125.00       140.00       New         letball Court Per Hour       35.00       42.00       New         atio - Security Deposit       75.00       90.00       New         atio Medium       115.00       138.00       New         atio Large       115.00       60.00       50.00       60.00       No Chang         avilion Medium - Security Deposit       50.00       60.00       78.00       78.00       No Chang         avilion Medium - Weekday       65.00       78.00       78.00       No Chang         avilion Large - Security Deposit       115.00       138.00       No Chang         avilion Large - Weekday       75.00       90.00       75.00       90.00       No Chang         avilion Large - Weekend/Holiday       115.00       138.00       102.00       No Chang         avilion Large - Weekend/Holiday       175.00       210.00       No Chang         avilion Large - Weekend/Holiday       175.00       210.00       No Chang         avilion Corporate - Security Deposit       200.00       240.00       240.00       No Chang         avilion Corporate - Weekday       350.00       420.00       350.00       240.00       No Chang <td></td> <td>Τ</td> <td></td> <td>T</td> <td>Delete</td>																				Τ		T	Delete
New       35.00       42.00       New         atio - Security Deposit       75.00       90.00       New         atio Medium       115.00       138.00       New         atio Large       175.00       210.00       New         avilion Medium - Security Deposit       50.00       60.00       50.00       No Chang         avilion Medium - Weekday       65.00       78.00       65.00       78.00       No Chang         avilion Medium - Weeked/Holiday       115.00       138.00       118.00       No Chang         avilion Large - Security Deposit       75.00       90.00       75.00       90.00       No Chang         avilion Large - Weekday       85.00       102.00       85.00       102.00       No Chang         avilion Large - Weekend/Holiday       175.00       210.00       No Chang         avilion Large - Weekend/Holiday       175.00       210.00       No Chang         avilion Corporate - Security Deposit       200.00       240.00       240.00       No Chang         avilion Corporate - Weekday       350.00       420.00       No Chang	<del>Multipurpose Rooms Per 3 Hours (</del>	( <del>Comme</del>	ercial	Non f	Mirar	<del>nar b</del>	ase	<del>4)</del>						₩/	A	1	<del>.40.0</del>	θ					Delete
atio - Security Deposit       75.00       90.00       New         atio Medium       115.00       138.00       New         atio Large       175.00       210.00       New         avilion Medium - Security Deposit       50.00       60.00       50.00       60.00       No Chang         avilion Medium - Weekday       65.00       78.00       65.00       78.00       No Chang         avilion Medium - Weekend/Holiday       115.00       138.00       No Chang         avilion Large - Security Deposit       75.00       90.00       75.00       90.00       No Chang         avilion Large - Weekday       85.00       102.00       85.00       102.00       No Chang         avilion Large - Weekend/Holiday       175.00       210.00       175.00       210.00       No Chang         avilion Large - Weekend/Holiday       175.00       210.00       175.00       210.00       No Chang         avilion Corporate - Security Deposit       200.00       240.00       240.00       No Chang         avilion Corporate - Weekday       350.00       420.00       No Chang		al Hour	<b>^</b>																				
atio Medium atio Large115.00138.00Newatio Large175.00210.00Newavilion Medium - Security Deposit50.0060.0050.0060.00No Changeavilion Medium - Weekday65.0078.0065.0078.00No Changeavilion Medium - Weekend/Holiday115.00138.00115.00138.00No Changeavilion Large - Security Deposit75.0090.0075.0090.00No Changeavilion Large - Weekend/Holiday175.00210.00102.00No Changeavilion Large - Weekend/Holiday175.00210.00175.00210.00No Changeavilion Large - Weekend/Holiday175.00210.00175.00210.00No Changeavilion Corporate - Security Deposit200.00240.00200.00240.00No Changeavilion Corporate - Weekday350.00420.00350.00420.00No Change																							
avilion Medium - Security Deposit50.0060.0050.0060.00No Changeavilion Medium - Weekday65.0078.0065.0078.00No Changeavilion Medium - Weekend/Holiday115.00138.00115.00138.00No Changeavilion Large - Security Deposit75.0090.0075.0090.00No Changeavilion Large - Weekday85.00102.0085.00102.00No Changeavilion Large - Weekend/Holiday175.00210.00175.00210.00No Changeavilion Large - Weekend/Holiday175.00210.00175.00210.00No Changeavilion Corporate - Security Deposit200.00240.00240.00No Changeavilion Corporate - Weekday350.00420.00350.00420.00No Change	Patio Medium																						
avilion Medium - Weekday65.0078.0065.0078.00No Changeavilion Medium - Weekend/Holiday115.00138.00115.00138.00No Changeavilion Large - Security Deposit75.0090.0075.0090.00No Changeavilion Large - Weekday85.00102.0085.00102.00No Changeavilion Large - Weekend/Holiday175.00210.00175.00210.00No Changeavilion Large - Weekend/Holiday175.00210.00175.00240.00No Changeavilion Corporate - Security Deposit200.00240.00240.00240.00No Changeavilion Corporate - Weekday350.00420.00350.00420.00No Change	Patio Large																						
avilion Medium - Weekend/Holiday       115.00       138.00       115.00       138.00       No Change avilion Large - Security Deposit         avilion Large - Weekday       75.00       90.00       75.00       90.00       No Change avilion Large - Weekday         avilion Large - Weekend/Holiday       85.00       102.00       85.00       102.00       No Change avilion Large - Weekend/Holiday         avilion Corporate - Security Deposit       200.00       240.00       200.00       240.00       No Change avilion Corporate - Weekday	Pavilion Medium - Security Deposit																						Π
avilion Large - Security Deposit75.0090.0075.0090.00No Changeavilion Large - Weekday85.00102.0085.00102.00No Changeavilion Large - Weekend/Holiday175.00210.00175.00210.00No Changeavilion Corporate - Security Deposit200.00240.00200.00240.00No Changeavilion Corporate - Weekday350.00420.00350.00420.00No Change		v																					
avilion Large - Weekday85.00102.0085.00102.00No Changeavilion Large - Weekend/Holiday175.00210.00175.00210.00No Changeavilion Corporate - Security Deposit200.00240.00240.00240.00No Changeavilion Corporate - Weekday350.00420.00350.00420.00No Change	Pavilion Large - Security Deposit																						
avilion Corporate - Security Deposit 200.00 240.00 240.00 240.00 No Chang avilion Corporate - Weekday 350.00 420.00 420.00 No Chang	Pavilion Large - Weekday													85.0	0						102.0	0 I	
avilion Corporate - Weekday 350.00 420.00 420.00 No Chan	Pavilion Large - Weekend/Holiday																						_
		IC																				_	
	Pavilion Corporate - Weekend/Holic	Jay																			840.0		No Chang

X	PARKS AND RECREATION DEPARTMENT	<u>Final FY 2018</u>	<u>Final FY 2018</u>	Proposed FY 2019	Proposed FY 2019	<u>Comments</u>
		Resident	Non-Resident	Resident	Non-Resident	
	Soccer Field Prep (Lining/Painting) Soccer Field Prep (Re-Lining/Painting) Soccer Field with Lights Per Hour Soccer Field without Lights Per Hour Soccer Field without Lights Per Hour Splash Pad Party Rental - 3 Hours Stadium - Security Deposit Stadium - Security Deposit Stadium - 4 Hour Rental Stadium - 4 Hour Rental Stadium - 8 Hour Rental Stadium - VIP 2nd Floor Press Box Rental Stadium - VIP 2nd Floor Press Box Rental Stadium - Concession Area (Only with Stadium Rental) Ansin Stadium Events - Clean Up Details (Per Person/Per Hour) Town Center Plaza Parking (Per Car) * Parking fees vary depending on event type (i.e. concerts, football	100.00 40.00 60.00 25.00 300.00 750.00 750.00 1,500.00 500.00 200.00 200.00 2,500.00	120.00 48.00 65.00 30.00 300.00 750.00 840.00 1,800.00 500.00 200.00 200.00 2,500.00 3.00	100.00 40.00 60.00 25.00 300.00 750.00 750.00 1,500.00 500.00 200.00	120.00 48.00 65.00 30.00 300.00 750.00 840.00 1,800.00 500.00 200.00 2,500.00 *	No Change No Change No Change No Change No Change No Change No Change No Change Delete No Change
	games, track meets, or other special events)					Increase
	Lights for any field permit (Per Hour) Stage rental - Additional Days - Non-Profit, Per Day	<u></u>	<u></u>			Delete Delete
	Stage rental - Additional Days - Profit, Per Day Stage rental - Daily - Non-Profit Stage rental - Daily - Drofit	100.00 400.00	<u> </u>			Delete Delete
	Stage rental - Daily - Profit Stage rental - Extended (3 days) - Non-Profit Stage rental - Extended (3 days) - Profit	<u></u>	<u> </u>			Delete Delete
	** Currently Stage is only rented on City property or City endorsed events.					Delete Delete
В.	Facility Usage/Membership Fees         Cricket Cages Daily Per Participant Fee         Dream Big Program - Registration Fee (Residents Only)         Dream Big Program - Monthly (Residents Only)         Fitness Room - Annual Membership	12.00	14.00 350.00	12.00 30.00 10.00 175.00	14.00 350.00	No Change New New No Change
	Fitness Room - Family Annual Membership - (4 Same Household Members) Fitness Room - Senior Annual Membership (65 or Over) Fitness Room - Corporate Membership (Annual - 4 Transferrable Passes) Fitness Room - Daily Admission Fitness Room - Monthly Admission	250.00 100.00 325.00 5.00 20.00	500.00 200.00 325.00 10.00 25.00	250.00 100.00 325.00 5.00 20.00	500.00 500.00 200.00 325.00 10.00 25.00	No Change No Change No Change No Change No Change No Change
	Fitness Room - Towels Miramar Regional Park Admission (Ages 5 and Under Free)(Weekends/Holidays)	5.00 1.50 3.00	5.00 1.50 5.00	5.00 1.50 3.00	5.00 1.50 5.00	No Change No Change
	Rec Pass Daily Admission Rec Pass Annual Admission Splash Pad User Fee	25.00	30.00	30.00 2.00	35.00 2.00	No Change Increase New
	Track Daily Admission Per Particpant	FREE	2.00	FREE	2.00	No Change
C.	Program Fees Program Registration Fee	<u> </u>	<del>30.00</del>			Delete
	Adult Basketball League Per Team Adult Boot Camp (11 week program - 2 times per week)	300.00 50.00	<b>300.00</b> 60.00	425.00 65.00	425.00 80.00	Increase Increase
	Advanced Boot Camp (one additional day per week for entire program) Adult Softball League Per Team	<u> </u>	<del></del>			Delete Delete
	Adult Volleyball League Per Team Adult Indoor Soccer League Per Team	<del>375.00</del> <del>375.00</del>	<del></del>			Delete Delete
	Before and After Care Weekly Fee Volleyball Clinic Session			15.00 50.00	15.00 60.00	New New
	Youth Indoor Soccer League Per Participant Youth JR NBA Basketball League Per Participant	27 00	10.000	95.00 60.00	115.00 72.00	New New
	Youth Mini Basketball League Per Participant Youth Mini Sports League Per Participant	35.00	42.00	40.00 40.00	50.00 50.00	Increase New
	Youth NFL Flag Football League Per Participant Youth Pee Wee Basketball League - Ages 4-7 Per Participant	35.00 50.00	42.00 60.00	60.00 60.00	72.00 72.00 50.00	Increase Increase
	Youth Rec Basketball Association Ages 15-17 Per Participant Youth Soccer League - Ages 6-12 Per Participant Youth Volleyball League Per Participant	35.00	42.00	40.00 35.00 80.00	50.00 42.00 96.00	New No Change New
	Summer Swim Camp (Per Week)	—— <del>25.00</del> 115.00	<del>30.00</del> 138.00	80.00 * *	90.00 * *	Delete New Increase


^	PARKS AND RECREATION DEPARTIVIENT	<u>Final FY 2018</u>	Final FY 2018	Proposed FY 2019	Proposed FY 2019	<u>Comments</u>
		Resident	Non-Resident	Resident	Non-Resident	
	Summer Sports Camp (Per Week) Miramar Youth Enrichment/Sunset Lakes/Ansin Sports Complex <del>Summer Teen Camp (Per Week) Miramar Youth Enrichment/Sunset Lakes/Ansin Sports</del>	105.00 — <del>125.00</del>	126.00 <del>150.00</del>	*	*	Increase
	<del>Complex</del> Winter Camp (Per Week)	65.00	70.00	*	*	Delete Increase
	Spring Camp (Per Week) Pee Wee Tennis League	65.00 	70.00 <u>42.00</u>	*	*	Increase Delete
	*Prices will vary depending on market rates					
D.	Contractual Programs					
	Revenue Share Percentage Contract Processing Fee (Resident/Non-Resident)	30% 200.00	30% 200.00	30% 200.00	30% 200.00	No Change No Change
E.	Aquatic Fees	75.00	100.00	75.00	100.00	
	Course - CPR - Cardiopulmonary Resuscitation Course - Lifeguard Certification	75.00 170.00	100.00 200.00	75.00 170.00	100.00 200.00	No Change No Change
	Course - WSI - Water Safety Instructor Certification Funbrella Rentals - Small - Weekdays *	250.00 20.00	300.00 24.00	250.00 25.00	300.00 35.00	No Change Increase
	Funbrella Rentals - Small - Weekends * Funbrella Rentals - Large - Weekdays *	50.00 35.00	60.00 42.00	55.00 40.00	75.00 50.00	Increase Increase
	Funbrella Rentals - Large - Weekends *     * Funbrella Rental Fees Do Not Include Pool Admission Fee	75.00	90.00	80.00	100.00	Increase
	Miramar Aquatic Complex - Adult Admission Miramar Aquatic Complex - Child Admission	2.00 1.00	3.00 1.50	2.00 1.00	3.00 1.50	No Change No Change
	Miramar Aquatic Complex - Senior (65 and Over) Miramar Aquatic Complex Monthly Pass - Adult	1.00 25.00	1.50 30.00	1.00 25.00	1.50 30.00	No Change No Change
	Miramar Aquatic Complex Monthly Pass - Child Miramar Aquatic Complex Monthly Pass - Senior (65 and Over)	15.00	18.00	15.00 15.00	18.00 18.00	No Change New
	Private Swimming Lessons Regional Park Main Pool - Adult Admission	100.00 3.50	120.00 4.50	100.00 3.50	120.00 4.50	No Change No Change
	Regional Park Main Pool - Child Admission Regional Park Main Pool - Senior Admission (65 and Over)	2.50 2.50	3.50 3.50	2.50 2.50	3.50 3.50	No Change No Change
	Regional Park Monthly Pass - Adult Regional Park Monthly Pass - Child	30.00 25.00	40.00 30.00	30.00 25.00	40.00 30.00	No Change No Change
	Regional Park Monthly Pass - Senior (65 and Over) Regional Park Splash Pad w/ Pavillion - Security Deposit			25.00 100.00	30.00 100.00	New New
	Regional Park Splash Pad w/ Pavillion - Weekday 1/2 day Rental (M-F) Regional Park Splash Pad w/ Pavillion - Weekend/Holidays 1/2 day Rental (Sat- Sun)			60.00 100.00	100.00 140.00	New
	Regional Park Splash Pad w/ Pavillion - Weekday Full Day Rental (M-F) Regional Park Splash Pad w/ Pavillion - Weekend/Holidays Full Day Rental (Sat- Sun)	10.00	12.00	100.00 140.00	140.00 200.00	New New
	Regional Park Water Playground - Child Admission Regional Park Water Playground - Adult Admission Regional Park Water Playground - Senier Admission (65 and Over)	10.00 7.00 4.00	12.00 9.00 6.00	12.00 8.00	14.00 11.00	Increase Increase
	Regional Park Water Playground - Senior Admission (65 and Over) Swim Instruction/Classes Per Session	35.00	45.00	4.00 35.00	6.00 45.00	No Change No Change
	Swim Team Per Participant Per Month Water Aerobics Class Per Session Per Participant Water Aerobics Class Per Session - Senior (65 and Over)	50.00 35.00	60.00 45.00	60.00 35.00	80.00 45.00	Increase No Change
	Water Polo Per Participant Per Month			20.00 60.00	30.00 80.00	New New
F.	Special Events					
г.	Application Fee - For-Profit Application Fee - Non-Profit	200.00 100.00	250.00 150.00	200.00 100.00	250.00 150.00	No Change No Change
	Events (Up to 1,000 in Attendance)	100.00	130.00	100.00	150.00	No change
	Alcohol Vendor Fee Food Tent Vendor Fee		300.00 150.00		300.00 150.00	No Change
	Food Truck Vendor Fee Merchandise Vendor Fee		100.00 75.00		100.00 75.00	No Change No Change
	Events (1,001 - 3,000 in Attendance) Alcohol Vendor Fee		450.00		450.00	No Change
	Food Tent Vendor Fee Food Truck Vendor Fee		300.00 200.00		300.00 200.00	No Change No Change
	Merchandise Vendor Fee		150.00		150.00	No Change No Change
	Events (3,001 - 5,000 in Attendance) Alcohol Vendor Fee		600.00		600.00	No Change

	<u>Final FY 2018</u>	<u>Final FY 2018</u>	Proposed FY 2019	Proposed FY 2019	<u>Comments</u>
	Resident	Non-Resident	Resident	Non-Resident	
Food Tent Vendor Fee		500.00		400.00	Decrease
Food Truck Vendor Fee		400.00		300.00	Decrease
Merchandise Vendor Fee		250.00		250.00	No Change
Events (Over 5,000 in Attendance)					
Alcohol Vendor Fee		750.00		750.00	No Change
Food Tent Vendor Fee		600.00		500.00	Decrease
Food Truck Vendor Fee		500.00		400.00	Decrease
Merchandise Vendor Fee		300.00		350.00	Increase
Ticket Surcharge	0.05	0.05	0.50	0.50	
Ticket Cost \$1.00 to \$14.99 Ticket Cost \$15.00 to \$29.99	0.05	0.05	0.50 1.00	0.50 1.00	Correction
Ticket Cost \$30.00 to \$49.99	2.00	2.00	2.00	2.00	No Change
Ticket Cost \$50.00 and \$74.99	3.00	3.00	3.00	3.00	No Change No Change
Ticket Cost \$75.00 and Over	5.00	3.00	4.00	4.00	New
Vendor Application Fee	<del>75.00</del>		т.00		Delete
		, 2.00			Poloto
G. <del>Amphitheater</del>					
Amphitheater – Rental Fee (Actual fees will vary based on the type of event, participation and other					

variables including final negotiations with the management company)

## XI. POLICE DEPARTMENT

		<u>Final FY 2018</u>	Proposed FY 2019	<u>Comments</u>
A.	Background Check	10.00	10.00	No Change
B.	Burglary Alarm Fees			
	1. Alarm Registration Fee	50.00	50.00	No Change
	2. False Alarm Fee -			
	For 3 false alarms within a 12-month period (1 to 3 alarms)	50.00	50.00	No Change
	Additional 3 false alarms within a 12-month period (4 to 6 alarms)	75.00	75.00	No Change
	Additional 3 false alarms within a 12-month period (7 to 9 alarms)	125.00	125.00	No Change
	Each additional 3 false alarms thereafter within a 12-month period <b>(over</b> 9 alarms)	250.00	250.00	No Change
C.	Fingerprinting Costs (per card)			
C.	1. Residents	10.00	10.00	No Change
	2. Non-Residents	15.00	15.00	No Change
D.	Photographs			
	<ol> <li>Digital Photographs on a CD/DVD (Flat rate per CD/DVD - regardless of photo count)</li> </ol>	6.00	6.00	No Change
	<ol> <li>Digital Copies of Photos from Film Negatives - on CD/DVD (Flat rate per film roll digitized)</li> </ol>	15.00	15.00	No Change
	3. Photo Printing - on standard copy paper (per page)	0.15	0.15	No Change
E.	Parking Fines *			
	1. Parking in Disable fine	250.00	253.00	Increase
	2. Parking near Fire Hydrant	100.00	100.00	No Change
	3. Parking in Fire Lane or Fire Zone	100.00	100.00	No Change
	4. All Other Violations	30.00	30.00	No Change
F.	Police Reports (per page)			
	1. Non-Certified Copies (per page)	0.15	0.15	No Change
	2. Certified Copies (per page)	1.00	1.00	No Change
G.	Foreclosure Registry - mortgage lenders tracking	200.00	200.00	No Change
Н.	Civil Penalty Surcharge		15.00	New



\* Fees listed above are in accordance with City Ordinance, state statute may be different.

## XII. PUBLIC WORKS DEPARTMENT

		<u>Final FY 2018</u>	Proposed FY 2019	<u>Comments</u>
A.	Franchise Fees			
Λ.				
	1. Franchise Fee - Residential (Per month, per unit)	1.99	1.99	No Change
	2. Franchise Fee - Commercial	Varies	Varies	No Change
	3. Franchise Fee - Industrial	Varies	Varies	No Change
	4. Franchise Fee - Multi - Family	Varies	Varies	No Change
В.	Administration Fees			
	1. Administration Fee - Residential (Per month, per unit)	0.20	0.20	No Change
	2. Administration Fee - Commercial	Varies	Varies	No Change
	3. Administration Fee - Industrial	Varies	Varies	No Change
	4. Administration Fee - Multi - Family	Varies	Varies	No Change
C.	Waste Reduction Fees			
	1. Waste Reduction Fee/Industrial/per Haul	5.00	5.00	No Change
	2. Waste Reduction Fee/Commercial/Varies	Varies	Varies	No Change
	3. Waste Reduction Fee/Residential (Per month, per unit)	0.28	0.28	No Change
	4. Waste Reduction Fee/Multi-Family/per Varies	Varies	Varies	No Change
D.	Cost Avoidance Collection			
	1. Cost Avoidance Collection/Residential/ (Per month, per unit)	2.15	2.52	Increase
	2. Cost Avoidance Collection/Commercial/Varies	Varies	Varies	No Change
	3. Waste Reduction Fee/Multi-Family/Varies	Varies	Varies	No Change
Б	Denosit Senitation			
E.	Deposit - Sanitation			
		2 months	2 months	No Change
	Commercial Sanitation, including roll off	service	service	No change
		Service	service	
F.	Sanitation (Garbage)			
	1. Sanitation Monthly Charge	18.75	18.75	No Change
	2. Sanitation Only Monthly Charge	18.75	18.75	No Change
G.	Stormwater Assessment Fees (annually)	84.00	84.00	No Change
_				
Н.	Stormwater Assessment Fees (monthly)	7.00	7.00	No Change
١.	Late Charges:			
	Commercial/ Residential/ Sanitation Roll Off Accounts - 10% of current balance	10%	10%	No Change

Minimum Charge	7.5	7.5	No Change	
Maximum Charge	300.00	300.00	No Change	

## XIII. SOCIAL SERVICES DEPARTMENT

		<u>Final FY 2018</u>	<u>Final FY 2018</u>	Proposed FY 2019	Proposed FY 2019	<u>Comments</u>
		Resident	Non-Resident	Resident	Non-Resident	
Α.	Early Childhood Fees					
	1.   Preschool Registration   yearly     2.   Information   weakly	100.00	120.00	100.00	120.00	No Change No Change
	2.Infant: (3 to 12 months)weekly3.Wobblers: (12 to 18 months)weekly		240.00 222.00	200.00 185.00	240.00 222.00	No Change
	4. Toddlers: (18 to 24 months)weekly5. 2-year oldweekly		210.00 186.00	175.00 155.00	210.00 186.00	No Change No Change
	6.3 to 4 year oldweekly7.Prekindergarten: without VPKweekly8.Prekindergarten: with VPKweekly	160.00	174.00 192.00 126.00	145.00 160.00 105.00	174.00 192.00 126.00	No Change No Change No Change
	<ol> <li>9. VPK AM 7:00 a.m. or PM Extended Care 12:30 p.m. to 2:00 p.m. weekly</li> </ol>		48.00	40.00	48.00	No Change
	10. Preschool Graduation yearly	50.00	60.00	50.00	60.00	No Change
	11. After-School Registration yearly	50.00	60.00	50.00	60.00	No Change
	12. After-School program    monthly      13. VPK Special Activity Fee	ı 160.00	192.00	160.00 10.00	192.00 12.00	No Change New
	13. After-School program with transportationmonthly14. School Year Camp Registrationyearly	v 180.00 10.00	216.00 12.00	180.00 25.00	216.00 30.00	No Change
	15. Spring Camp & Winter Campeach16. Camp Dayseach	150.00 30.00	180.00 36.00	150.00 30.00	180.00 36.00	No Change No Change
	17. Summer Camp weekly	125.00	150.00	125.00	150.00	No Change
	18.Preschool Graduate Summer Campweekly19.Jump Start Prekindergarten Summer Campweekly		150.00 72.00	125.00 60.00	150.00 72.00	No Change No Change
	20. Late Pick Up Fee - \$1 per minute after program closes minute * Childcare fees are subject to annual review			1.00	1.00	New
В.	Adult Day Care Center Fees					
	<ol> <li>Full time care 6 to 8 hours per day</li> <li>Part time care up tp 6 hours per day</li> </ol>	70.00 55.00	84.00 66.00	70.00 55.00	NA NA	Decrease Decrease
	3. Application fees	<del></del>	<del>60.00</del>			Delete
C.	Rental Fees - Multi-Service Complex					
	1. Banquet Hall Rental Fees Non-Profit 8 hours					
	Prime Rental Rate Non-Prime Rental Rate	1,035.00 475.00	NA NA	1,035.00 475.00	NA NA	No Change No Change
	Deposit Extra Hours	400.00 100.00	NA NA	400.00 100.00	NA NA	No Change No Change
	Commercial: Miramar Based Rental Rate	1,150.00	NA	1,150.00	NA	No Change
	Deposit Extra Hours	400.00 100.00	NA	400.00 100.00	NA	No Change No Change
	Commercial: Non-Miramar Based Rental Rate	1,340.00	NA	1,340.00	NA	No Change
	Deposit Extra Hours	400.00	NA	400.00 120.00	NA	No Change No Change
	Resident/ Non-Resident Rental Rate	1,150.00	1,380.00	1,150.00	1,380.00	No Change
	Deposit Extra Hours	400.00	400.00 120.00	400.00	400.00 120.00	No Change No Change
	Bar Rental per even		100.00	100.00	100.00	No Change
	2. Multi-Purpose Room Rental Fees Non-Profit per hour	r				
	Prime Rental Rate Non-Prime Rental Rate	r 112.00 75.00	NA	112.00 75.00	NA	No Change No Change
	Deposit	75.00	NA	75.00	NA	No Change

## XIII. SOCIAL SERVICES DEPARTMENT

	<u>Final FY 2018</u>	Final FY 2018	Proposed FY 2019	Proposed FY 2019	<u>Comments</u>
	Resident	Non-Resident	Resident	Non-Resident	
Commercial: Miramar Based per hour					
Rental Rate	125.00	NA	125.00	NA	No Change
Deposit	75.00	NA	75.00	NA	No Change
Commercial: Non-Miramar Based per hour					
Rental Rate	140.00	NA	140.00	NA	No Change
Deposit	90.00	NA	90.00	NA	No Change
Resident/ Non-Resident per hour					
Rental Rate	125.00	140.00	125.00	140.00	No Change
Deposit	75.00	90.00	75.00	90.00	No Change
Bar Rental per event	100.00	-	100.00	-	No Change
3. Small Meeting Room Rental Fees					
<u>Non-Profit</u>					
Prime Rental Rate (Per hr. Min 4 hours) per hour		NA	62.50	NA	New
Non Prime Rental Rate (Per hr. Min 4 hours)	31.35		31.35	NA	No Change
Deposit	50.00	NA	50.00	NA	No Change
Commercial: Miramar Based					
Rental Rate (Per Hr. Min. 4 Hrs.)	62.50		62.50		No Change
Deposit	50.00		50.00		No Change
Commercial: Non Miramar Based					
Rental Rate (Per Hr. Min. 4 Hrs.)	75.00		75.00		No Change
Deposit	60.00		60.00		No Change
<u>Resident/ Non-Resident</u>					
Rental Rate	62.50	75.00	62.50	75.00	No Change
Deposit	50.00	60.00	50.00	60.00	No Change
4. Audio Visual Equipment Rental Fee			150.00	150.00	New

	Final FY 2018	Proposed FY 2019	<u>Commen</u>
Utility Billing Division           1. Account Termination (Close Account) Fee	25.00	25.00	No Chan
			No Chan
2. After-Hour Turn on Fee	135.00	135.00	ine endin
3. Deposit Owners	125.00	125.00	No Chan
Tenants 1 inch Meter	165.00 192.50		No Char No Char
1.5 inch Meter	475.00	475.00	No Chai
2 inch Meter 3 inch Meter	660.00 1,100.00	660.00 1,100.00	No Cha No Cha
4 inch Meter*	3,000.00	3,000.00	No Cha
6 inch Meter* *These deposit rates may be revised by the Utilities Director as required	6,000.00	6,000.00	
Temporary/Hydrant Meters			
5/8 inch Meter	425.00	425.00	
1 inch Meter 1.5 inch Meter	600.00 700.00	600.00 700.00	No Cha No Cha
2 inch Meter	1,000.00	1,000.00	No Cha
4. New Account Set-up Fee	25.00	25.00	No Cha
5. Return Check Fee			
Less than \$50.00	25.00		No Cha
\$50.00 to \$300.00	30.00 40.00 or 5% of	30.00 40.00 or 5% of	No Cha • No Cha
	check amount; whichever is	check amount; whichever is	
Greater than \$300.00	greater	greater	•
6. Service Calls			
Wastewater Blockages - Resident's Responsibility (After Hours)	75.00 135.00	75.00 135.00	No Cha No Cha
Wastewater blockages using specialized equipment	170.00	170.00 255.00	No Cha
(After Hours)	255.00	255.00	INU CITE
7. Sewer Base Charges Residential	18.11	18.65	Increa
Multi-Unit	14.07	14.78	Increa
5/8" Commercial** 1" Commercial**	18.11 63.25	19.02 66.41	Increa Increa
1 1/2" Commercial**	90.30	94.82	Increa Increa
2" Commercial** 3" Commercial**	216.63 541.77	227.47 568.86	Increa
4" Commercial** ** Sewer Volumetric Charge (per 1,000 gallons of metered water usage)	812.61 4.23	853.24 4.44	Increa Increa
8. Tampering Fees: Lock meter due - to unauthorized meter turn on	125.00	125.00	No Cha
Broken lock	50.00 150.00***	50.00 150.00***	
Pull meter - due to unauthorized service connection with resulting damages*** Service Fee - due to unauthorized service connection with meter bypass	200.00	200.00	
***Plus a per hour rate for staff time and materials			
9. Suspend Service - Turn On/Turn Off Fee (\$25.00 each) per customer request	50.00	50.00	

10. Turn On/Turn Off Fee (\$25.00 each) - due to account delinquency	<u>Final FY 2018</u> 50.00	Proposed FY 2019 Comm 50.00 No Cha	
11. Water Utility Tax (10% of water service charge)	10%	10% No Cha	nange
<ul> <li>12. Water Rates - Base Charges - Residential Single Unit Service Monthly water service charge</li> <li>Water rate for each 1,000 gallons to first 5,000 gallons</li> <li>Water rate for each 1,000 gallons to next 10,000 gallons</li> <li>Water rate for each 1,000 gallons to next 15,000 gallons</li> </ul>	15.47 3.07 3.76 4.72	15.93 Increa 3.16 Increa 3.87 Increa 4.86 Increa	ease ease
13. Water Rates - Base Charges - Residential Multi Unit Service Monthly water service charge per unit Each 1,000 gallons	12.16 3.27	12.77 Increa 3.43 Increa	
14. Water Rates - Base Charges - Commercial 5/8 inch**** 1 inch**** 1 inch**** 2 inch**** 2 inch**** 3 inch**** 4 inch**** ****Volume charges (per 1,000 gallons) > Monthly charges for meters greater than 4 inches will be determined by the Utilities	15.47 54.18 77.34 181.94 464.00 695.97 3.27 5 Director	16.24       Increase         56.89       Increase         81.21       Increase         191.04       Increase         487.21       Increase         730.77       Increase         3.43       Increase	ease ease ease ease ease
15. Backflow Fees	35.00	35.00 No Cha	nange
16. Late Charges			
a. Utility Bill - 10% of current balance Minimum Charge Maximum Charge	10% 7.50 300.00	10% No Cha 7.50 No Cha 300.00 No Cha	nange
NOTE: As authorized by Code Section 21-223(b) monthly availability charges and volumetric rates are subject to an annual index adjustment equal to one percent.			
<ul> <li>17. Meter Cost for Residential and Commercial New Developments <ul> <li>a. 5/8 Inch Single Meter (includes Box)</li> </ul> </li> <li>b. 1 inch Single Meter</li> </ul>	445.00	445.00 No Cha	iange
Meter Single Box	500.00 117.40	500.00 No Cha 117.40 No Cha	nange

MXU	105.00	105.00	No Change
Total 1 Inch Single Meter	722.40	722.40	No Change
c. 1.5 Inch Single Meter			
Meter	820.00		No Change
Single Box	117.40		No Change
MXU	105.00	105.00	No Change
Gaskets	2.00		No Change
Nuts/Bolts	11.00		No Change
Total 1.5 Inch Single Meter	1,055.40	1,055.40	No Change
d. 2 Inch Single Meter			
Meter	970.00	970.00	No Change
Single Box	117.40	117.40	No Change
MXU	105.00	105.00	No Change
Gaskets	2.00	2.00	No Change
Nuts/Bolts	12.00	12.00	No Change
Total 2 Inch Single Meter	1,206.40	1,206.40	No Change

	Final FY 2018	Proposed FY 2019	<u>Comments</u>
e. 3 Inch Single Meter Meter	1,246.00	1,246.00	No Change No Change
Single Box MXU	117.40 105.00	117.40 105.00	No Change
Gaskets Nuts/Bolts	5.00 24.00	24.00	No Change No Change
Total 3 Inch Single Meter	1,497.40	1,497.40	No Change
Notes: 1. \$50.00 Administrative fee applies if replacing Lost or Damaged Meter Box			
<ul> <li>2. Fees for meters larger than 3 inches will be determined by the Utilities Director</li> <li>B. Wastewater Fees - Wastewater Reclamation Facility</li> </ul>			
1. Industrial User			
<ul> <li>The City of Miramar shall base permit fees on flow to the WWRF, except in the case of categorical users. The fee schedule is based on permits of one-year duration.</li> <li>Fees for extended or multi-year permits will be adjusted accordingly. The fee schedule is as follows:</li> </ul>			No Chongo
≤ 5,000 gpd 5,001 gpd ≤x≤ 25,000 gpd	150.00 500.00	150.00 500.00	No Change No Change
≥ 25,000 gpd Categorical Users	2,000.00 2,000.00		No Change No Change
<ul> <li>b. There will be a one-time administrative fee for new permittees to establish compliance histories.</li> </ul>	500.00	500.00	No Change
c. The permittee shall be solely responsible for renewing its permit in a timely manner. Failure on the part of the City to send renewal notices in no way relieves the permittee of its responsibility to renew.			
Permit renewal fee for one year permits	75.00	75.00	No Change
d. All permits expire at midnight on the date listed on the cover page. Expired permits will not be renewed. Industrial Users whose permits lapse will be treated as new permittees, subject to administrative fee in order to re-apply.			
Administrative Fee	500.00	500.00	No Change

Any laboratory analytical fees necessary to administer a permit will be assessed to each permittee on a cost-of-analysis basis.

e. The City of Miramar may agree to receive and treat wastes from industrial users which may contain non-toxic constituents with concentrations in excess of those concentrations set forth as domestic, as specified in Section 21-1.02 (c) of the City of Miramar Sewer Use Ordinance. These constituents are Biological Oxygen Demand (BOD), Total Suspended Solids (TSS), Total Phosphorus (TP), and Oil and Grease (O&G). The following surcharge rates shall apply accordingly:

Daily Max Value

at 0.15/lb

at 0.15/lb No Change

BOD concentrations in excess of 500 mg/l

TSS concentrations in excess of 600 mg/l		019Comments5/lbNo Change60/lbNo Change
TP concentrations in excess of 45 mg/l		0/lb No Change
O&G concentrations in excess of 200 mg/I		
2. Laboratory Testing Fees		
West Water Plant Laboratory - Testing Fees		
Parameter		
a. <u>Microbiological</u>		
Total Coliform Fecal Coliform		0.00No Change0.00No Change
Standard Plate Count (HPC)		).00 No Change
b. <u>Inorganics</u>		
Aluminum		0.00 No Change
Antimony Arsenic		0.00 No Change 0.00 No Change
Barium		0.00 No Change
Beryllium Cadmium		0.00 No Change 0.00 No Change
Chromium		0.00 No Change
Copper Iron		0.00 No Change 0.00 No Change
Lead		).00 No Change
Manganese Mercury		0.00 No Change 0.00 <sup>No Change</sup>
Molybdenum		0.00 No Change
Nickel Selenium		0.00 No Change 0.00 No Change
Silver		).00 No Change
Thallium Vanadium		0.00 No Change 0.00 No Change
Zinc		0.00 No Change
Alkalinity Chloride		0.00 No Change 0.00 No Change
Chlorine Residual (field)	6.00 6	5.00 No Change
Color Fluoride		0.00 No Change 0.00 No Change
Nitrate	10.00 10	0.00 No Change
Nitrite Odor		0.00 No Change 5.00 No Change
Orthophosphate		).00 No Change
pH Sulfate		5.00 No Change 0.00 No Change
Surfactants – MBAS	68.00 68	3.00 No Change
Temperature (field) Total Dissolved Solids (TDS)		5.00 No Change 5.00 No Change
Total Organic Carbon		3.00 No Change
c. <u>Organics</u>	20.00 20	3.00 No Change
Trihalomethanes (THMs) Vol. Organic Comp (VOCs) by EPA 524.2		3.00 No Change
Group II Unreg. By EPA 524.2		No Change0.00No Change
SOC's by EPA 525.2	429.00 429	.UU ING Change

EDB/DBCP by EPA 504.1 Herbicides by EPA 515.1/515.2 3. Environmental Water Pricing - Testing Fees	65.00 185.00		
<b>-</b>			No Change
(Crown drugton, Cruton, Waster, Wasternaton)			
(Groundwater, Surface water, Wastewater)			
Parameters			
a. <u>Microbiological</u>			
Total Coliform Fecal Coliform	30.00 30.00		No Chang No Chang
b. <u>Inorganics</u>			
Aluminum Antimony	9.00 9.00	9.00	No Chang
Arsenic Barium	9.00 9.00		No Chang
Beryllium	9.00	9.00	No Chang
Cadmium Chromium	9.00 9.00		
Cobalt	9.00	9.00	No Chang
Copper Iron	9.00 9.00		No Chang No Chang
Lead	9.00	9.00	No Chang
Manganese	9.00		No Chang
Mercury Molybdenum	15.00 9.00		No Chang No Chang
Nickel	9.00		No Chang
Selenium Silver	9.00 9.00		No Chang No Chang
Thallium	9.00	9.00	) No Chang
Vanadium Zinc	9.00 9.00		) No Chang ) No Chang
Alkalinity	10.00	10.00	No Chang
Ammonia-N Biochomical Oxygon Domand, BOD	15.00 10.00		No Chan No Chan
Biochemical Oxygen Demand, BOD BOD, Carbonaceous (cBOD)	10.00	10.00	No Chan
Chemical Oxygen Demand, COD	10.00		No Chang
Chloride Chlorine Residual (field)	10.00 6.00		No Chan No Chan
Color	10.00		No Chan
Conductivity Fluoride	10.00 10.00		No Chang No Chang
Hardness	10.00	10.00	No Chang
Nitrate-N Nitrite-N	10.00 10.00		) No Chang ) No Chang
Odor	5.00	5.00	No Chang
Oil & Grease	116.00	116.00	) No Chang No Chang
Orthophosphate pH	10.00 5.00	5.00	No Chang
Sulfate	10.00		No Chang No Chang
Sulfides (field) Surfactants – MBAS	6.00 68.00		No Chang No Chang
Temperature (field) Total Dissolved Solids (TDS)	6.00 10.00	6.00	
Total Nitrogen/TKN Total Organic Carbon	20.00 28.00		No Chang No Chang

	Final FY 2018	Proposed FY 2019	<u>Comments</u>
Total Phenols	70.00	70.00	No Change
Total Phosphates	20.00	20.00	No Change
Total Suspended Solids (TSS)	10.00	10.00	No Change
Total Petroleum by FLPRO	50.00	50.00	No Change
Turbidity	8.00	8.00	No Change
c. <u>Organics</u>			
Base, Neutrals, Acids (BNAs) by EPA 625	150.00	150.00	No Change
Purgeables by EPA 624	60.00	60.00	No Change
EPA 601 or 602 only	130.00	130.00	No Change
Pesticides by EPA 625	150.00	150.00	No Change

Automatic annual rate adjustment. The city will institute annually, effective with bills rendered on and after October 1, 2008, and each year thereafter an automatic increase to the monthly service availability charges and volumetric rates as contained in section 21-223(b), to be applied to such rates which are in effect immediately prior to the effective date of each annual increase. The annual index adjustment shall be one (1) percent, to the monthly service availability charges and volumetric rates for the eastern service area. With respect to the wastewater treatment service from the City of Hollywood and others, on behalf of the eastern city area, any increase or decrease in the cost of such purchases to the city shall result in an automatic adjustment to such applicable rates as identified in section 21-223(b), and shall be a pass-through to the consumer equal to the dollar amount of such increase or decrease in such costs as billed by the City of Hollywood or others as determined by the city. All other adjustments in excess of those identified above will be changed by a resolution as adopted by the City Commission.

## ATTACHMENT 1

# **CITY OF MIRAMAR**

# SCHEDULE OF USER FEES

## FOR

## **PROGRAMS, FACILITIES & SERVICES**



BEAUTY AND PROGRESS EST 1955

2018

### CITY OF MIRAMAR FEE BOOKLET

#### USER FEE SCHEDULE TABLE OF CONTENTS PAGE NUMBER I. CITY CLERK Α. Copy of City Code 4 B. Copy of Land Development Code 4 C. DVDs and/or CDs 4 D. Election Fees 4 Ε. Notary Fees 4 F. Passport Photos 4 Passport Processing Fee 4 G. Н. Photocopies 4 COMMUNITY AND ECONOMIC DEVELOPMENT - BUILDING PERMITS AND INSPECTION п. General Permit Fees 5 Α. Plan Examination Fees 6 В. Miscellaneous Fees C. 6 III. COMMUNITY AND ECONOMIC DEVELOPMENT - PLANNING AND REDEVELOPMENT A.-B. Application Fees 8 C. Impact Fees 14 IV. CONSTRUCTION AND FACILITIES MANAGEMENT 15 Α. Schematic Engineering Review Fees Final Engineering Plan Review B. 15 C. Site Work and Construction Permits 15 D. Lake Excavation 15 Ε. Re-inspection Fee 16 Overtime Inspection 16 F. G. Water and Wastewater Impact Fees 16 н. Road Cut 16 V. CULTURAL AFFAIRS Banquet Hall Rates 17 A. Botanical Garden Rates Β. 17 Town Center City Hall Chambers w/ Lobby Rates 17 C. D. Theater Rental Rates 17 Merchandise Sales 18 Ε. Box Office Fees F. 18 MCC Catering - Beverage Package G. 18 Meeting and Reception Package 18 н. Education & Gallery Services Ι. 19 J. Production Staff Per Hour 19 К. Production Service Fee 19 Production Equipment Rental L. 19 М. Theater Service Package 20 VI. FINANCIAL SERVICES DEPARTMENT A. Business Taxes 21 В. Other Miscellaneous Fees 33 VII. FIRE-RESCUE DEPARTMENT Annual Inspection Fees 35 A. Emergency Medical Transport Services 40 Β. C. Fire False Alarm Fees 41 Fire Permits D. 41 Fire Plan Review Fees Ε. 41 Plan Review Fees F. 42 **Operations/Training Division** G. 45 VIII. INFORMATION TECHNOLOGY A. Audio Visual / Information Technology 46 В. Audio Visual / Information Technology / Overtime/Weekend 46 IX. OFFICE OF MARKETING AND PUBLIC RELATION Α. Marketing Services Price List 47

47

В.

Value Package

		SCHEDULE TABLE OF CONTENTS	PAGE NUMBER
х.		KS AND RECREATION FEES	
	A.	Rental Fees	48
	В. С.	Membership Fees	49
	с. D.	Program Fees	49
		Contractual Programs	50
	E.	Aquatic Fees	50
	F.	Special Events	51
	G.	Amphitheater	51
XI.	POL	ICE DEPARTMENT	
	Α.	Background Check	52
	В.	Burglary Alarm Fees	52
	C.	Fingerprinting Costs	52
	D.	Photographs	52
	Ε.	Parking Fines	52
	F.	Police Reports	52
XII.		LIC WORKS	
	Α.	Franchise Fees	53
	В.	Administration Fees	53
	C.	Waste Reduction Fees	53
	D.	Cost Avoidance Collection	53
	Ε.	Deposit - Sanitation	53
	F.	Sanitation (Garbage)	53
	G.	Stormwater Assessment Fees (Annually)	53
	Н.	Stormwater Assessment Fees (Monthly)	54
	Ι.	Late Charges	54
XIII.	SOC	IAL SERVICES	
	Α.	Early Childhood Fees	55
	В.	Adult Day Care Center Fees	55
	C.	Rental Fees Multi-Service Complex	55
xıv		ITY DEPARTMENT	
	Α.	Utility Billing Division	58
	В.	Wastewater Fees - Wastewater Reclamation Facility	60
	ADO	OPTION SCHEDULE	
	A.	Resolution Schedule	65

١.	CITY CLERK	
Α.	Copy of City Code*	311.20
В.	Copy of Land Development Code*	224.35
C.	DVDs and/or CDs	6.00
D.	Election Fees	
	a. Background Check and Fingerprinting	25.00
	b. Qualifying Fee (this requires a charter amendment to increase)	25.00
	c. 1% Assessment fee; based on Commission and Mayor's Salary**	
Ε.	Notary Fees (per page)	3.00
F.	Passport Photos	14.00
-		25.00
G.	Passport Processing fee**,***	25.00
Н.	Photocopies**	
	a Single cide: State Foos	0.15
	a. Single side; State Fees	0.15
	b. Double-sided copies; State Fees	0.20
	b. Double-sided copies, state i ees	0.20
	* Indicates Fees Listed above that must be amended by Ordinance,	
	except State mandated fee.	
	** Indicates State mandated fees.	

\*\*\* Beginning Monday April 2, 2018, the U.S. Department of State Passport Services increased the Passport Processing Fee to \$35.00.

### II. COMMUNITY AND ECONOMIC DEVELOPMENT - BUILDING PERMITS AND INSPECTION

A. General Permit Fees

These fees shall be as stated below:

Mi	nimu	m Fee for all General Permits	75.00
1.		Permit fees (building, electrical, mechanical, and plumbing) for new construction, additions, and repairs For the purpose of determining cost, the Building Official may utilize an executed contract, the latest edition of <i>RS Means Sq. Ft. Building Construction Costs</i> , <i>Building Construction Cost Data</i> , or other relevant information, at the Building Official's discretion.	
	a.	Permit fee is equal to a percentage of the cost of construction	1.75%
	b.	All other permit fees to be 1.75% of in place of construction cost or executed contract (i.e. landscaping, carnivals, tents and etc.)	1.75%
	C.	Low voltage permit fee, including CCTV, Burglar Alarm, Access Control, etc. This fee does not include Fire Alarm Systems.	40.00
2.		Replacement Fees	
2.	a.	Permit Card	25.00
	b.	Log Inspection	75.00
3.		Renewal Fees	
	a.	Renewal or extension of Temporary Certificate of Occupancy	550.00
	b.	Renewal of Partial Certificate of Occupancy	550.00
4.		Overtime Inspections for each inspector of each trade	75.00
	a.	Minimum 4 hours plus one hour travel	
	b.	Extended day minimum 2 hours plus one	
5.		Testing Inspection Fee for Fire Alarms, Fire Suppression, or Smoke Evacuation	150.00
6.		Change of contractor, plan, qualifier, and renewal of expired permit shall be a 5% of each individual permit application with a minimum fee of \$80.25 whichever is greater.	5% of each individual permit application with a minimum of \$80.25 whichever is greater
7.		Re-inspection fees	
1.			

a.	1st and 2nd re-inspection (same inspection type)	75.00
b.	Each inspection thereafter (same inspection type) plus	75.00
	re-inspection fine	100.00

### II. COMMUNITY AND ECONOMIC DEVELOPMENT - BUILDING PERMITS AND INSPECTION

	8.		Work started without permit shall be double fee plus a fine of	200.00
В.		Plar	n Examination Fees	
	1.		Plan Examination Fee equal percentage of estimated construction cost	0.75%
		а.	These shall be 0.75% of the estimated cost of construction. Plan examination fees cover the initial plan review plus two reviews after the designer has made corrections.	
		b.	After the third review, a fee of four times the original plan review fee shall be incurred. Maximum fee per each \$1,000,000.00 cost of construction shall be \$1,000.00.	
	2		Mastings assured of the initial along environment with the insurance of assuring her	
	2.		Meetings requested after initial plan review and prior to issuance of permit by architects, engineers, or their duly authorized agents \$75.00 minimum per hour per discipline.	
	3.		Plan revisions, minimum per hour, per discipline and permitting	75.00
	4.		Application Processing Fee	75.00
	_			
	5.		Open Building Code Violation and Lien Searches	85.00
C.		Mis	scellaneous Fees	
	1.		Certificate of Occupancy, temporary certificate of occupancy, and certificate of completion, minimum	
				75.00
		a.	3% of permit fee for Residential or whichever is greater	3%
		b.	5% of permit fee for Commercial or whichever is greater	5%
	2	_	A desirate the Construction City France	70/
	2.	a. h	Administrative Surcharge City Fees Administrative Fees - Notary Fees - per page	7%
		b.	Administrative rees - Notary rees - per page	3.00
	3.		Broward County Surveillance Fee shall be job value / 1000 x (round off figure to the next \$1,000.00)	0.35
	Δ		Florida State Construction Fund for shall be source fact v.0.005	0.005
	4.		Florida State Construction Fund fee shall be square foot x 0.005	0.005
	5.		Florida State Radon Tax shall be square foot x 0.005	0.005
	5.			0.000
	6.		Training and Continuing Education Fees shall be 2 cents per \$100.00 of estimated value (20 cents per \$1000.00)	

### II. COMMUNITY AND ECONOMIC DEVELOPMENT - BUILDING PERMITS AND INSPECTION

7.		Removing, defacing, or obscuring Posted Notices shall be subject to a \$100.00 fine	100.00
8.		Building confirmation letter	200.00
9.		Pool Safety Barrier Down Fine	100.00
10			15.00
10.		Garage Sale Permit <sup>1</sup>	15.00
11.		Building Division Records Request	
11.	a.	Fees for administrative research – (may be applied after the first 30 minutes of	75.00 per hour
		research)	
12.		Photocopies and CD/DVD	
	a.	Single-sided (Letter size – 8.5" x 11") copy	.15 per copy
	b.	Double-sided (Letter size – 8.5" x 11")	.20 per copy
	c.	11"x17" copy	1.00 per copy
	d.	24"x36" copy	5.00 per copy
	e.	CD/DVD (if information is available in digital format) PDF or TIFF	6.00
		All permit fees and inspection fees collected are non-refundable	
		<sup>1</sup> Note: All Building Fees are subject to the Administrative Surcharge of 7%,	
		except as otherwise noted	
		http://www.commdev.miramar-fl.gov/building/	
		Contract Processing Fee (Resident/Non-Resident)	

А.	Application Fees	Application Fee <sup>1,</sup> <sup>2</sup> Base Fee (with 7% Surcharge)	Legal Deposit	Consultant Deposit (Optional)
1.	Application Type Abandonment of Right-of-Way (AR)	2,500.00 (2,675.00)	1,000.00	1,000.00
		2,500.00 (2,075.00)	1,000.00	1,000.00
2.	Alcohol Beverage License Review (ABL) - permanent	100.00 (107.00)	-	-
3.	Alcohol Beverage License Review (ABL) - Temporary (1 to 3 day license)	50.00 (53.50)	-	-
4.	Temporary Alcohol Consumption Permit (TAC)	50.00 (53.50)	-	-
5.	Appeal of Decision / Determination (APP)	1,000.00 (1,070.00)	1,000.00	
6.	Applicant Continuance Request (Plus re-advertising)	1,000.00 (1,070.00)	500.00	-
7.	Applicant Extension Request for Expiring Approvals [Site Plan SPX; Conditional Use CUX; Variance VRX]	1,000.00 (1,070.00)	500.00	-
8.	Re-approval of Expired Conditional Use (RCU)	same as Conditional Use	-	-
9.	Re-approval of Expired Site Plan (RSP)	same as Site Plan or Site Plan Amendment	-	-
10.	Re-approval of Expired Variance (RVR)	same as Variance	-	-
11.	Res`olution Modification of Condition(s) of Approval (RM)	1,000.00 (1,070.00)	1,000.00	-
В.	Application Fees			
	Community Appearance Board (CAB) NOTE: Consultant Deposits are REQUIRED for all CAB applications.			
1.	(1) Small Scale (Repainting) (RPT)	50.00 (53.50)	-	-
	(2) Medium Scale	500.00 (535.00)	500.00 <sup>1</sup>	1 500.00
	(3) Large Scale	1,000.00 (1,070.00)	500.00	1000.00 (Commercial up to 10,000 SF)
				1,500.00 (Commercial 10,000+ SF)
				1,500.00 (Residential)
2.	Comprehensive Plan Amendment (CPA) (Text)	7,500.00 (8,025.00)	1,000.00	3,000.00

		Application Fee <sup>1,</sup> <sup>2</sup> Base Fee (with 7% Surcharge)	Legal Deposit	Consultant Deposit (Optional)
3.	Land Use Plan (Map) Amendment (LUPA)	<10.0 acres: 6,500.00 (6,955.00)	1,000.00	3,000.00
		10.0-40 acres: 9,000 (9,630.00)	-	4,000.00
		40+ acres: 12,000 (12,840.00)	-	5,000.00
4.	Conditional Use (CU)	3,000.00 (3,210.00)	1,000.00	1,500.00
5.	Declaration of Covenants and Restrictions	50.00 (53.50)	250.00	-
6.	Developer's Agreements (DAG)	2,500.00 (2,675.00)	1,000.00	1,000.00
7.	Development of Regional Impact (DRI)	7,500.00 (8,025.00)	-	5,000.00
		NOPC (substantial deviation): 5,000.00 (5,350.00)	-	4,000.00
		NOPC (non- substantial deviation): 4,000.00 (4,210.00)	-	3,000.00
8.	Engineering Roadway Plan (DRC)	500.00 (535.00)	-	
9.	Flexibility Allocation or Reserve Unit (FR)	3,000.00 (3,210.00)	1,000.00	
10.	Land Development Code Amendment (LDC)	5,000.00 (5,350.00)	1,500.00	3,000.00
11.	Miscellaneous Legal Cost Recovery Review	N/A	1,000.00	-
12.	Nonconforming Use Expansion (NUE)	N/A	500.00	•
13.	Plat (SUB)	Residential: 4,000.00 (4,280.00)	1,000.00	3,500.00
		Non-Residential: 3,000.00 (3,210.00)	-	-
14.	Plat Note Amendment / Delegation Request / Non Vehicular Access Line (NVAL) letter	1,000.00 (1,070.00)	1,000.00	-
15.	Plat Exemption (PE)	1,500.00 (1,605.00)	500.00	1,000.00
16.	Plat Waiver (PW)	1,500.00 (1,605.00)	500.00	1,000.00
17.	Rezoning (ZR)	2,500.00 (2,675.00)	1,000.00	4,000.00
18.	Site Plan (SP)	Residential: 2,500.00 + 75.00/dwelling unit		6,7

		Application Fee <sup>1,</sup> <sup>2</sup> Base Fee (with 7% Surcharge) Non-Residential: 3,000.00 + 75.00/1,000 s.f.	Legal Deposit -	Consultant Deposit (Optional) - <sup>6,7</sup>
		Resubmittal Fee (upon 4th submittal): Residential: 2,500.00 Non-Residential: 3,000.00	-	-
19.	Site Plan Amendment (SPA)	Minor: 1,000.00 (1,070.00)	-	-
		Major: Residential: 1,500.00 (1,605.00) plus 75.00 per dwelling unit and/or 75 per additional 1,000 s.f.	500.00	3,000.00
		Major: Non- Residential: 2,000.00 (2,140.00) plus 75.00 per dwelling unit and/or 75 per additional 1,000 s.f.	500.00	3,000.00
		Resubmittal Fee (upon 3rd Submittal): 2,500.00	-	3,000.00
20.	Temporary Sign Permit (TSP)	50.00 (53.50)	-	-
21.	Temporary Use (TUP)	Minor Special Events: 75.00 (80.25)	500.00	-
		Commercial: 500.00 (535.00)	500.00	-
		PODS (50.00), PODS Company Annual Permit Fee (500.00)	500.00	-
22.	Trafficways (TRW)	7,500.00 (8,025.00)	1,000.00	5,000.00
23.	Tree Removal/Relocation Permit (Commercial)	75.00 (80.25 for 1- 6 trees); 6.00 for each additional tree	-	-

	Application Fee <sup>1,</sup> <sup>2</sup> Base Fee (with 7% Surcharge)	Legal Deposit	Consultant Deposit (Optional)
24. Tree Removal/Relocation Permit (Residential)	50.00 (53.50 for 1- 2 trees); 6.00 for each additional tree	-	-

25.	Tree Removal/Relocation Permit (Residential)	75.00 (80.25 for 3- 6 trees); 6.00 for each additional tree	-	-
26.	Zoning Relief Procedure (ZRP)	500.00 (535.00)	1,000.00	-
27.	a. Homeowner Variance (HVR) - Public Hearing	250.00	150.00 (homeowner)	
	b. Homeowner Variance (HVR) - Administrative		1,000.00 all others	1,000.00
	c. Variance (VAR)	2,140.00	2,140.00	1,000.00
28.	Cure Plan Variance (CVR)	2,000.00 (2,140.00)	1,000.00	1,000.00
29.	Vacation of Easement (VE)	2,500.00 (2,675.00)	1,000.00	1,000.00
30.	Zoning Confirmation Letter (ZL)	50.00 (53.50) minor letters	-	-
		200.00 (214.00) more complex letter	-	-
31.	Flood Determination Letters (FL)	25.00	-	-
32.	Recording Fees (Broward County)	18.50 per first 2 pages	-	-
33.	DRC Site Plan/CAB Revision (SPR/CAR)	75.00 (80.25) upon <sup>13</sup> initial submittal; 75.00 (80.25) for each additional hour of staff review time or portion thereof	-	-
34.	Zoning Certificate of Use (ZCU)	150.00	-	-

35.	Telecommunication Development Applications	Application Fee <sup>1,</sup> <sup>2</sup> Base Fee (with 7% Surcharge) Site Plan Amendment: 2,000.00 (includes site plan base fee + 7% + Engineering Review fee for Site Plan Amendment (107.00) (2,247.00)	Legal Deposit 8,000.00 for proposed tower; 2,500.00 for antenna array for co-location or exception pursuant to LDC Section 814.7	Consultant Deposit (Optional) Required for CAB: 500.00 Optional for Site Plan Amendment: 2,000.00 (for Site Plan Amendment and any Variance(s) and Conditional Uses, if applicable)
		CAB: 500.00 (535.00)	-	-
36.	Telecommunication Required Consultant Review	-	-	1,000.00
37.	Traffic Study Review	1,000.00 (1,070.00)	1,000.00	Deposit included in original cost- recovery deposit for Rezoning, Plat, or Site Plan
38.	Mailing List Preparation	1,000.00 + Actual Cost of Mailout	-	-
39.	Community Meeting Fee	150.00 per hour (minimum 1/2 hour)	-	-
40.	No-Fee Operational License (NOL)	-	-	-
41.	Special Surveys (GIS)	Initial fee of 500.00; hourly rate of 75.00 per hour for every hour of staff time	-	-
42.	Assisted Living Facility (ALF) Research and Letter	50.00 (53.00)	-	-
43.	Copies:			
	(1) 8 1/2 x 11"	.15 per sheet	-	-
	(2) 8 1/2 x 11" double-sided	.20 per 2-sided sheet	-	-
	(3) 11 x 17"	1.00 per sheet	-	-
	(4) 24 x 36"	5.00 per sheet	-	-
44.	Maps: (1) Zoning District Map	3.00 per page	_	
		18.00 per set of 6	-	-
		pages		
	(2) Land Use Plan Map	3.00 per page	-	-

	Application Fee <sup>1,</sup> <sup>2</sup> Base Fee (with <b>7% Surcharge)</b> 9.00 per set of 3 pages	Legal Deposit	Consultant Deposit (Optional) -
Fees for administrative research and any other applications not referenced herein – (may be applied after the first 30 minutes of research)	75.00 per hour	-	-
Letter of Stipulation (LS) (Zoning) plus Recording Fees	10.00	-	-
Envelopes for mailed notices (500 per box)	45.00 per Box (may be pro-rated)	-	-
Extended Hours License (Alcoholic Beverages)	250.00	250.00	-
Charitable Clothing Donation Bin (Temporary Use Permit)	75.00 (80.25)	-	-
Compliance Plan (CDBG-Funded commercial façade renovation program fee for DRC/CAB review)	500.00 (535.00)	300.00	-
NOTE			
NOTES <sup>1</sup> Except as otherwise noted, an additional 7% surcharge shall be added to the fee ( <i>Per Ordinance 00-13</i> ).			
<sup>2</sup> Mixed-use development in the TOC will receive a 50% reduction in application costs. This does not apply to completely residential or commercial projects.			
<sup>3</sup> Revisions that do not require a change in the location of the building or change in the pattern or location of traffic circulation.			
<sup>4</sup> Applies only to those amendments meeting criteria for exception to City Commission approval pursuant to LDC 311 Table 4. Site plan amendments requiring City Commission approval are required to submit fees associated with a new site plan.			
<sup>5</sup> Exempt from the 7% surcharge.			
<sup>6</sup> Subject to Traffic Study review fee of \$1,070.00.			
<sup>7</sup> Mixed-use project applications will be subject to the higher rate with respect to differing residential and non-residential rates. The base fee shall be \$2,500.00 plus the rate for commercial square footage plus the rate for dwelling units.			
<sup>8</sup> Nonprofit organizations may request a fee waiver.			
<sup>9</sup> TUPs for minor special events or sidewalk sales for businesses.			
<sup>10</sup> Subject to Staff determination based on amount of research involved.			
<ul> <li><sup>11</sup> If required to go to City Commission for approval.</li> <li><sup>12</sup> For letters of Stipulation, Variances, etc. Subject to change (Broward County's</li> </ul>			
For letters of stipulation, variances, etc. subject to change (Broward County's Fee).			
<sup>13</sup> For minor revisions (as determined by staff) to an approved site plan and/or CAB application, that do not involve Fire or Engineering issues; subject to Broward County landscaping inspector review time, if applicable.			
<sup>14</sup> Subject to Community Meeting Facility Fee for nighttime meetings required by the application process.			

# III. COMMUNITY AND ECONOMIC DEVELOPMENT - PLANNING AND REDEVELOPMENT

Impact Fees		
	Residential (per dwelling unit)	Commercial (per non- residential square foot)
All impact fees are subject to an additional 3% administrative fee (Section 2-225.5 o he City of Miramar Code).	f	
a. Impact Fees		
Police	479.00	0.3
Fire Protection	442.00	0.4
<ol> <li>Recreation (applies to dwelling units only)</li> </ol>		
1 bedrooms	475.00	
2 bedrooms	876.00	
3 bedrooms	1,277.00	
4 bedrooms	1,678.00	
5 bedrooms	2,079.00	
6 bedrooms	2,480.00	
Each additional bedroom over 6 bedrooms	401.00	

c. Community Parks Land Dedication Requirement (applies to dwelling units only not

covered by an approved Park Agreement)	с ,
1 bedrooms	753.00
2 bedrooms	1,389.00
3 bedrooms	2,025.00
4 bedrooms	2,661.00
5 bedrooms	3,298.00
6 bedrooms	3,934.00
Each additional bedroom over 6 bedrooms	636.00

## **IV. CONSTRUCTION AND FACILITIES MANAGEMENT**

#### A. Schematic Engineering Review Fees

Fee: % Surcharge on Total Review Fees	7%
Site plan and Subdivision Plat:	
Site area up to two (2) Acres:	600.00
Two to ten Acres:	1,500.00
Over ten acres:	1,500.00
plus a per acre charge of:	100.00
Perimeter Plat and Plat Waiver applications:	500.00
Amendment to site plan:	300.00
Temporary Use Permit:	300.00
Conditional Use:	
Abandonment of Right-Of-Way/Easement:	1,200.00
Land Use Plan Amendment:	1,500.00
Resolution Modification of Condition(s) of Approval (Engineering Related)	1,000.00
Traffic Signalization Agreement	1,200.00
Park Agreement	1,100.00
Review of Schematic Engineering Plans after third submittal	300.00

#### B. Final Engineering Plan Review (Based on Engineer's Cost Estimate)

Fee: % Surcharge on Total Review Fees	7%
Fee: For cost up to \$100,000.00	400.00
Fee: For cost between \$100,000.00 and \$300,000.00	1,200.00
Fee: For cost in excess of \$300,000.00	1,200.00 +
	2.00/1,000.00
	of cost in excess
	of 300,000.00
Additional review after the third submittal requires a fee of:	1,000.00
Each Revision after construction permit has been issued:	600.00

Final Engineering plan approval is valid for six months. If construction permit is not secured within this time frame, new review with fee will be required.

#### C. Site Work and Construction Permits (Based on cost of construction from Contractor's Bid Documents)

	Fee: % Surcharge on total permit fees	7.00%
	Fee: % Of the cost of construction up to \$500,000.00	7.00%
	Fee: Cost over \$500,000.00	7.00%
D.	Lake Excavation	
	Fee: % Surcharge on permit fees	7.00%
	Fee: Per cubic yard of the excavated material	0.01

# **IV. CONSTRUCTION AND FACILITIES MANAGEMENT**

Ε.	Re-inspection (Retesting)	
	Fee:	200.00
		200.00
F.	Overtime Inspection	
1.	Fee: for two hours	200.00
	Service Agreement (Water and Sewer):	200.00
		400.00
	Hold Harmless Agreement: Service letter for water and sewer availability:	100.00
	Encroachment Agreement:	400.00
	Commencement of any work for which a permit under this section is required, but have been secured, will result in a fine of \$500 plus the permit fee will be doubled.	as not
	<b>NOTE:</b> Resolution 07-214 authorized the City Manager, on October 1st of every year, beginning to increase the fees in accordance with the Municipal Cost Index published by American Cit	
	County, unless otherwise instructed by the City Commission.	
G.	Water and Wastewater Impact Fees	
	On October 1 of every year, the fees are to be revised in accordance with the adjustment for	rmula
	and escalation provisions of the City of Miramar Code Sec. 21-197	ninula
	a. Impact Fees	
	a. Impact Fees Water	3,484.32
		3,484.32 3,497.80
	Water	
	Water Wastewater	
	Water Wastewater	
	Water Wastewater b. Developers who had balance ERC's in Assessment Program	3,497.80
	Water Wastewater b. Developers who had balance ERC's in Assessment Program Water	3,497.80 586.94
Н.	Water Wastewater b. Developers who had balance ERC's in Assessment Program Water	3,497.80 586.94
Н.	Water Wastewater b. Developers who had balance ERC's in Assessment Program Water Wastewater	3,497.80 586.94
н.	Water Wastewater b. Developers who had balance ERC's in Assessment Program Water Wastewater	3,497.80 586.94
н.	Water Wastewater b. Developers who had balance ERC's in Assessment Program Water Wastewater Road Cut	3,497.80 586.94 391.99
н.	Water Wastewater b. Developers who had balance ERC's in Assessment Program Water Wastewater Road Cut Fee: Per Lane up to 5 years old	3,497.80 586.94 391.99 5,000.00

NOTE:	Published rates may fluctuate according to market conditions.	
	Changes to these rates will be made by City Manager approval.	
A.	Banquet Hall Rates	
А.	Miramar Resident/Non-Profit Rates 1500 Sq.Ft	643.00
	Non Miramar Resident/Commercial/No-Profit Rates 1500 Sq.Ft	768.00
	Miramar Resident/Non-Profit Rates 3000 Sq.Ft.	1,272.00
	Non Miramar Resident/Commercial Rates 3000 Sq.Ft.	1,536.00
	Miramar Resident/Non-Profit Rates 4500 Sq.Ft.	1,908.00
	Non Miramar Resident/Commercial Rates 4500 Sq.Ft.	2,304.00
	Additional Rental Hour Per Hour in Excess of 8 Hours	75.00
	Iown Center Plaza rental add-on (limited use and with Banquet Hall rental only)	500.00
	Banquet Hall Service Fee (all events)	15%
	Credit Card Processing Fee	2%
В.	Botanical Garden Rates	
	Miramar Resident/Commercial /Non-Profit Rates	350.00
	Non Miramar Resident/Commercial/No-Profit Rates	400.00
С.	Town Center City Hall Chambers w/Lobby Rates:	
	Miramar Resident/Non-Profit Rates	950.00
	Non Miramar Resident/Commercial Rates	1,150.00
	Additional Rental Hours per hour	75.00
	Staff Cost per hour for building maintenance	35.00
	MIS per hour	40.00
	2 Janitorial Staff per hour	25.00
	Charge for Air Conditioner usage during office city hours	815.00
D.	Theater Rental Rates	
	Miramar/Non-Profit Rate Theatre Rental up to 12 Hours	525.00
	Non-Miramar/Commercial Rates Theatre Rental up to 12 hours	700.00
	Rental Rate per hour beyond 12 hours Rehearsal Day Miramar/Non-Profit Rate per 6 Hours, no performance, no audience	100.00
		262.50
	Rehearsal Day Non-Miramar/Commercial Rate per 6 Hours, no performance, no audience	350.00
	Dance Studio – 12 hours	100.00

	Service Package, per additional hour over 6 with company present but not including performance	75.00
	Service Package each additional hour for performance in excess of 4 hours	100.00
	Police if required per hour, 4 hour minimum	65.00/hour
	Theatre Rental Fee for each additional hour or part thereof after 6 hour Rehearsal Rental or 12-	
	hour Performance Rental *Service Package to be billed at actual charges for Security, Police, Cleaning and Front of House if actual charges are in excess	100.00
	of Service Package Rates above.	
E.	Merchandise Sales	
	Merchandise Sales and Exhibit Tales - per table per day	50.00
F.	Box Office Fees	
	Consignment Fee per ticket	10.50%
	Facility Fee per ticket	2.00
	Convenience Fee per ticket (Internet and phone orders)	10.50%
	Walk Up Fee per ticket (box office window purchase)	2.00
	Ticket Printing Fee Non-Profit per ticket	0.25
	Ticket Printing Fee Commercial per ticket	0.50
	Box Office Service Fee (for Non-Profit Rental Clients)	The higher of
		2.5% of Ticket Sales or 500.00
		Sales 01 500.00
	Box Office Service Fee (for Commercial Rental Clients)	The higher of
		3.5% of Ticket
		Sales or 500.00
	Box Office Administrative Event Set-Up Fee	100.00
	Credit card fee on ticket purchase	5.0%
	Beer & Wine Open Bar	19.95
	Full Open Bar	24.95
	Premium Open Bar	34.95
G.	MCC Catering-Beverage Package	
	Soda Bar	5.95
	Soda/Juice Bar	9.95
Н.	Meeting and Reception Package:	
	Emerald Package	82.50
	Meeting Package A	14.95
	Meeting Package B	24.95
	Meeting Package C	38.95
	Platinum Package (with food stations)	115.00
	All wedding packages require a minimum of 75 guests. Custom Packages can be created upon	
	request	

CITY OF MIRAMAR SCHEDULE OF USER FEES FOR PROGRAMS, FACILITES SERVICES As Adopted - Resolution R-17 220 September 27, 2017

	Service Fee (percentage of sales)	15%
	Convenience Fee - Consigned Tickets	10.5%
Ι.	Education & Gallery Services	
	Camp Performance DVD Sale	25.00
	Camp Fees - Miramar Resident per week for each of 7 weeks	125.00
	Camp Fees - Non Resident per week for each of 7 weeks	150.00
	Registration fees (Additional to fees above)	45.00
	Dedicated E-Blast for rental	300.00 - 450.00
	Front of the house transparency beginning 4 weeks prior to event	300.00
	Lobby Loop Inclusion beginning 4 weeks prior to event (client supplies 30-second video)	300.00
	Lobby Banner beginning 4 weeks prior to event	300.00
	Social Media posts (4 – 1 per week)	150.00
	Marketing Package one of above	800.00
J.	Production Staff Per Hour	27.00
К.	Production Service Fee	The higher of 6.0% of production costs or \$200.00
L.	Production Equipment Rental	
	Lighting - In house	100.00/daily 250.00/ weekly
	Followspot rental	50.00 /day per
		spot 125.00/week
	Sound - in house	100.00/day
		250.00/week
	Concert Sound package	100.00/daily
	Lavalier and Handheld Microphones	250.00/week 35.00/day
		125.00/week
	Black scrim rental	50.00/day 150.00/week
	White scrim rental	50.00/day
		150.00/week
	Cyc rental	50.00/day 150.00/week
	Three color star drop curtain 45' x 25' rental	50.00/day 150.00/week
	Little blizzar snow machine	75.00/day 187.50/week

		()
	Dry Ice fog machine	75.00/day
	Maylou	187.50/week
	Marley	100.00/day 250.00/week
		230.007 WCCK
	LCD projector 5000 lumens	150.00/day
		375.00/week
	Fact fall second	50.00/dea
	Fast fold screen	50.00/day 150.00/week
		150.00/ WEEK
	Firehawk 35' x 19' Movie screen inc. house	250.00/day
		150.00/day
	Fiberoptic video network	•
	50 mg Internet land line	50.00/day
	50 mg Internet wireless line	100.00/day
	Additional Wireless Router	250.00/week 50.00/day
	Additional wireless Router	150.00/week
		,,
	70" TV	250.00
	8' x 4' Riser	10.00/day
	Lectern	25.00/day
	Anchor system	50.00/day
	Orchestra Shell	150.00/day
	Orchestra Seating	50.00/day
M.	Theater Service Package	
	Service package to cover 6 hrs. including performance from company arrival	600.00
	Additional service fee charged per hr. beyond performance or event duration of 3 hrs.	150.00
	Additional service fee charge per non-performance hr. after company arrival	75.00

<u>A</u>

# VI. FINANCIAL SERVICES DEPARTMENT

#### A. Business Taxes\*

Ω	
Abstract, title, title insurance, prop closing	173.09
Activity coord./directorsRecreation	115.76
Adolescent/teen recreation centers	115.76
AdvertisingProducts and services	115.76
Ambulance service	115.76
Amusement centers	231.53
Amusement centers 1 to 25 machines	231.53
Amusement centers 26 to 50 machines	347.29
Amusement centers 51 to 75 machines	520.38
Amusement centers 51 to 75 machines	520.38
Amusement centers 76 to 100 machines	578.81
Amusement centers over 100 machinesEach machine	8.11
Amusement machinesDistributors	144.43
Amusement machinesEach machine as accessory use	34.73
Amusement park, per machine	115.76
Amusement parks 1	1,273.39
Animal grooming	115.76
AnimalClinic/hospital	115.76
AnimalExhibitions per day	144.43
AnimalExhibitions per week	347.29
Animal Kennel	231.53
Answering service	115.76

Antique shop	144.43
Apartment each unit	6.95
Archery/gun ranges	115.76
Armored car services	115.76
Astrologers/clairvoyants	173.09
Auction companies/store	810.34
Auctioneers	46.31
Auto dealer rental cars 1 to 25	115.76
Auto dealer rentalEach additional car over 25	10.42
Auto detailing	115.76
Auto driving school	115.76
Auto paint and body	92.61
Auto shipping agency	115.76
Auto tag agencies	69.46
Auto wrecking	92.61

<u>B</u>	
Bakery'sAs accessory use	115.76
Bakery'sRetail	115.76
Bakery'sWholesale	115.76
Ballrooms/dance club	115.76
Banquet/party caterers	46.31
Banquet/party caterersAs accessory use	57.88
Barber shopFor each access activity	34.72

CITY OF MIRAMAR SCHEDULE OF USER FEES FOR PROGRAMS, FACILITES SERVICES As Adopted - Resolution R-17 220 September 27, 2017

Barber shopEach chair over 5 chairs	11.58
Barber shopUp to 5 chairs	115.76
Bar/lounge (w/live see night club)	231.53
Beauty shopFor each access activity	57.88
Beauty shop/nail salon over 5 operatorEach additional operator	11.58
Beauty shop/nail salon1 to 5 technicians/operators	115.76
Bicycle, scooters, mopeds etc. (sales, rental, repair)	115.76
Billiard halls, each table	17.37
Billing service	144.43
Bingo hall	288.86
Blood banks/storage facilities	231.53
Blueprinting	115.76
Boats for sale/rental	115.76
Boiler/machine/foundries-shops	162.07
Bondsmen professional (cash)	404.62
Bondsmen professional (surety)	173.09
Bowling alleyEach lane	28.94
BrokerCemetery	144.43
Brokerage firmsCommodities	173.09
Brokerage firmsStocks, bonds	173.09
Brokerage firmsYachts	115.76
Brokers mortgage loans	173.09
BrokersCustoms/Futures/Option/Others	144.43
Burglar alarm/monitoring companies	115.76
Bus companiesIntrastate only	144.43

Bus companiesPer each bus	57.89
<u>C</u>	
Canteen wagon or cafeEach vehicle	115.76
Car wash	92.61
Carpenter shops	115.76
Carpet and rug cleaning	103.64
Carpet installation/Sale (no inventory)	115.76
Carpet sales (no inventory)	115.76
Cemetery/mausoleum	138.92
Check cashing store	231.53
Chemical toilets	115.76
Child care services	46.31
Concrete mixerEach truck	46.31
ConsultantsEach	173.09
ContractorsBuilding	138.92
ContractorsGeneral	138.92
ContractorsSpecialty	115.76
ContractorsSub building	115.76
Convalescent/nursing home	92.61
Cottage Food	10.00
Country club	520.38
Credit bureaus	115.76
<u>D</u>	
Data processingService agency	144.43
Data processingSoftware development	173.09

DealersSecondhand firearms	231.53
DealersSecondhand goods/consignment	144.43
Delivery services	115.76
Delivery servicesPer each vehicle	23.15
Dialysis centers	231.53
Disc jockey (see entertainment)	115.76
Dressmaking and alterations	115.76
Dry cleaning plant	115.76
Dry cleaning plant pickup station	115.76
<u> </u>	
Electric light and power companies	578.81
Employment agencies	144.43
EntertainmentMobile (clown, magician etc.)	115.76
Escort service	347.29
Express companiesIntrastate business only	260.19
Extended Hours License (2:00am - 4:00 am)	250.00
Exterminators	144.43
<u> </u>	
Financial institutionsBanks and trust companies	288.86
Financial institutionsBuilding and loan association	288.86
Financial institutionsMoney lenders except banks	288.86
Financial institutionsMortgage loan co	231.53
Financial institutionsPersonal finance co.	288.86
Fire extinguisher services	144.43
Flea market	1,736.44

Florist	115.76
Funeral home	288.86
Furniture refinishers	115.76
<u>G</u>	
Gas companiesSelling bottled gas	115.76
Gas companiesSelling thru pipeline	463.05
Golf course	463.05
Golf-driving ranges/miniature golf	138.92
Gravel, sand, sod, dirtSales	115.76
<u>H</u>	
Halls for hire	173.09
Health clubs	144.43
Home health care services	115.76
Hospitals up to 50 beds	434.39
HospitalsEach bed over 50	5.79
Hotels, lodging houses and motelsPer room	4.63
<u>l</u>	
Ice cream vendors - Office only	115.76
Ice cream vendorsEach additional vehicle	23.15
Import and/or export company	144.43
Instructional classes	144.43
	144.43
Insurance adjusterEach	69.46
Insurance agency officeLocated in city	144.43
Insurance agentTraveling	92.61

231.53
144.43
138.92
144.43
288.86
144.43
57.89
5.79
144.43
23.15
231.53
231.53
231.53
23.15
144.43
173.09
144.43
144.43
173.09
115.76
231.53

Manufacture & manufacturing-Each truck if transporting	57.89
Marble and granite works	115.76
Massage salons	144.43
Medical clinics	231.53
Medical/dental labs	231.53
Merchants retail stock value less than \$6,000	231.53
Additional \$1,000 or fraction	15.05
Merchants wholesale stock value less than \$90,000	173.09
Additional \$1,000 or fraction	0.87
Messenger service	69.46
Messenger serviceEach vehicle	23.15
Micro film storage	173.09
Mobile home park	347.29
Mobile home sales	173.09
Monuments and tombstones	115.76
Motion picture theatre up to 500 seats	260.46
Motion picture theatre 501 to 1,000 seats	434.39
Motion picture theatre 1,001 seats	520.38
Motion picture theatreCandy and popcorn concession	46.31
Moving company w/storage	173.09
Music/recording studio	138.92
<u>N</u>	
Newspaper publishers bureau agency	144.43
Newspaper publishers daily	231.53

CITY OF MIRAMAR SCHEDULE OF USER FEES FOR PROGRAMS, FACILITES SERVICES As Adopted - Resolution R-17 220 September 27, 2017

Newspaper publishers newsstandsVending machine.	11.58
Newspapers published weekly, semi-month or monthly	138.92
Newsstands	57.88
Night club	463.05
Nurseries trees/plants	115.76
<u>Р</u>	
Packers or shippers	115.76
Packing houses	92.61
Parcel drop service	115.76
Parcel/messenger deliver	69.46
Parcel/messenger deliver per vehicle	11.58
Parking lots 1 to 25 cars	115.76
Parking lots over 26 cars	144.43
Pawnbrokers	463.05
PeddlersStreet vendors	115.76
Photo lab	144.43
Photographers	115.76
Photographers studioAccessory use	144.43
Photography studios	115.76
Piano tuners	46.31
Portable Storage Units	500.00
Printing	144.43
Private schools less than 50 pupils	115.76
Private schools more than 50 pupils	173.09
Production studio	173.09

ProfessionalsEach	138.92
Promoters	288.86
<u>R</u>	
Real estate broker with no agents	138.92
Real estate broker with 2 to 4 agents	202.86
Real estate broker with 5 to 25 agents	260.19
Real estate broker with 26 to 60 agents	375.95
Real estate broker with over 60 agents	607.48
Real estate property management	144.43
Rental clothing/uniforms	144.43
Rental furniture, tools, electronics, equipment	144.43
Repair watch and jewelry	115.76
RepairAppliances and electronics	115.76
RepairAutomotive	144.43
RepairBusiness machines	115.76
RepairHeavy equipment	144.43
RepairMiscellaneous	115.76
ReproductionXerox photocopy	115.76
Research laboratories	173.09
Restaurants 0 to 25 seats	115.76
Restaurants 101 or more	347.29
Restaurants 26 to 100 persons	231.53
Restaurants drive in	115.76
Retirement adult living 1 to 25 beds	173.09

Retirement adult living over 26 beds	347.29
RinksSkating, roller	231.53
<u>S</u>	
Sales office no stock	115.76
Salesperson	115.76
Sanitation per truck	115.76
Secretarial service	173.09
Security companies	144.43
Septic tank cleaning	173.09
Service stations/fuelBase	115.76
Service stations/fuelEach additional pump	5.79
Sign shops	144.43
Snack bars as accessory use	69.46
Storage 1 to 50 units for rent	173.09
Storage 51 and over units for rent	347.29
Storage warehouse	138.92
StorageBlasting materials	2,315.25
Swimming pool maintenance	144.43
Swimming pool maintenanceEach truck	23.15
I	
Tanning salons 1 to 5 units	115.76
Tanning salons (as accessory use)	57.88
Tanning salonsEach additional unit over 5 units	11.58

Tattoo parlor	173.09
Tax preparation service	173.09
Taxicabs 1 to 3	115.76
Taxicabs over 3Per each cab	23.15
Taxidermists	69.46
Telecommunication services	115.76
Telemarketing sales	115.76
Telephone companies	347.29
Television and radio station	231.53
Towing service (wrecking, hauling, salvage)	92.61
Transportation private schoolEach vehicle	57.88
Travel agency	144.43
Trucking or transport companies	173.09
Trucking or transport companiesPer each truck	46.31
Truck/Trailer rental or leasing	173.09
Truck/Trailer rental or leasing-each vehicle	23.15
Ŭ	
Unclassified	138.92
Uniform service (towel, linen, diaper)	144.43
Upholsterer	115.76
<u>⊻</u>	
Vehicle leasing companies	173.09
Vehicle showroom-new vehicles	173.09
Vehicle showroom-used vehicles	231.53

Β.

Vehicle upholstery/top shop	144.43
Vehicles window tinting	144.43
Vending distributor	144.43
VendingEach machine as accessory use	34.73
<u>w</u>	
Window and house cleaning	92.61
Note: *Business Tax increases are subject to provisions of Florida Statutes.	
Changes must be approved by Ordinance.	
Other Miscellaneous Fees	
Business Tax Receipt Application Process Fee (Non-Refundable)	
Commercial	
Administrative Charge	5.00
Zoning and Building Permit Fee (including 7% surcharge)	80.25
Home-Based	85.25
Administrative Charge	5.00
Cottogo Food Industry	
Cottage Food Industry Administrative Charge	5.00
	5.00
Transfer Fee for Business Tax Receipts (moving business from	10.00
one location to another within Miramar City Limits)	
Name Change Fee for Business Tax Receipts	10.00
Lost Business Tax Receipt and/or extra copies	6.00
Notary Service (per page)	3.00
Lien Search Fee	
a. Process in 5 to 7 business days	35.00
b. Process in 3 business days	60.00
c. Expedited Overnight Service	100.00
Returned Check Fee	
a. Less than \$50.00	25.00
b. \$50.00 to \$300.00	30.00

c. Greater than \$300.00	40.00
Credit Card Convenience Fee (assessed by the electronic processing company)	Fee structure to be determined by the electronic processing company which is currently set at 2%

#### A. Annual Inspection Fees

1.		Community Based Residential Facilities	
1.	a.	1 to 16 Persons	127.50
	a. b.	> 16 Persons	200.4
	с.	Plus each additional Licensed Clients	1.98
	с.		1.5
2.	Asse	mbly Occupancies	
	a.	50 to 99 Persons	145.3
	b.	100 to 300 Persons	191.2
	с.	301 to 1,000 Persons	241.7
	d.	1,001 to 10,000	481.4
	e.	Over 10,000 Persons	676.2
	f.	Common Areas: up to 2 floors	51.0
	g.	Each additional floor	30.6
	h.	Surcharge for assembly occupancy for off duty hours monitoring of compliance with occupant loads limits and other critical Life Safety concerns	1.02/pers
3.	Auto	omobile Wrecking Yards, Junk Yards	
5.	a.	Flat Fee	255.0
	u.		233.0
4.	Burr	n Permits	
	a.	Burning Sites, each use/per acre	510.0
5.	Com	pressed Gases	
	a.	Storage, handling or use of more than 1,000 cubic feet of flammable gas or 2,000 cubic feet of non-flammable gas at normal temperature and pressure	321.3
c	6		
6.		mercial: Business / Retail/ Wholesale / Mercantile Occupancies	54.0
	a.	Up to 1,000 Sq. Ft.	51.0
	b.	> 1,001 to 3,000 Sq. Ft.	76.5
	C.	>3,001 to 5,000 Sq. Ft.	122.4
	d.	>5,001 to 10,000 Sq. Ft.	178.5
	e.	>10,001 to 25,000 Sq. Ft.	255.0
	f.	>25,001 to 50,000 Sq. Ft.	357.0
	g.	>50,001 to 100,000 Sq. Ft.	510.0
	h.	Over 100,000 Sq. Ft.	612.0
	i. :	Common Areas up to 2 Floors Each additional floor	112.2
	j.	Each additional floor	45.9
7.	Ара	rtments / Condominium / Multi-Residential	
	a.	Minimum Base:	51.0
	b.	Up to 2 Stories, per building	76.5
	с.	3 to 4 Stories per building	127.5
	d.	5 to 7 Stories, per building	178.5
	e.	Stories above 7, each additional, per building	76.5

	g. Common areas: up to 2 floors	51.00
	h. Each additional floor	30.60
	* Total Fee = Minimum + Total Unit Cost (#units x 2.55)	
8.	Day Care Centers & Nursery Schools	
	a. 3 to 6 Children	56.10
	b. 7 to 12 Children	81.60
	c. Over 12 Children	122.40
	d. Additional Licensed Child over 12 Students	1.83
9.	Detention / Correction Facilities	612.00
10.	Dry Cleaning Establishment	
	a. Up to 5,000 Sq. Ft.	153.00
	b. 5,001 to 10,000 Sq. Ft.	255.00
	c. 10,001 to 50,000 Sq. Ft.	401.88
	d. 50,001 to 200,000 Sq. Ft.	505.92
	e. over 200,000 Sq. Ft.	612.00
11.	Dust Explosion, Prevention of:	
	a. Operating, handling or pulverizing of any material produ	ucing dust 255.00
12.	Educational Facilities	
12.	a. Minimum Flat Fee, Operating Grades K to 12	102.00
	b. Plus per Student	1.84
13.	Emergency Vehicle Zone	
	a. For establishment (one time fee)	255.00
	b. For modification as requested	127.50
14.	Enclosed Mall Common Areas	
	a. Up to 10,000 Sq. Ft.	357.00
	b. over 10,000 Sq. Ft.	481.95
15.	Explosives, Ammunition and Blasting Agents	
	<ul> <li>Manufacturing, keeping, storage and sale of explosives,</li> <li>a. blasting agents.</li> </ul>	ammunition and 510.00
16.	Fuel Terminals / Garage Mechanical Repairs/ Service Station	
	a. Storage, handling or dispensing of flammable or combu	stible liquids at fuel 382.50
	terminals, garages, mechanical repair and service statio 5000 gallons each (up to 10 tanks)	ns with tanks up to
	b. Each additional tanks	107.10
17.	Fuel Terminal	
±7.	a. With tanks over 5,000 gallons each (up to 10 tanks)	433.50
	b. Each additional tank	107.10
18.	Fumigation and Insect Fogging	

18. Fumigation and Insect Fogging

	a.	Fumigation or thermal insecticidal fogging which is dangerous, noxious or	76.50
		poisonous to life or health of human beings or which constitute a fire hazard,	
		per structure or application	
19.	Gara	age, Mechanical Repair and Service Stations	
	a.	Without gas or fuel pumps: Use of any building, shed, or enclosure (less than	127.50
		5,000 Sq. Ft.) as a place of business for mechanical repairs or servicing or	
		repairing motor vehicles	
20.	Gate	e Inspection	
_0.	a.	Annual Inspection per access point	76.50
	u.		70.30
21.	Boil		
	a.	Fee in addition to Occupancy Inspection	20.40
22.	Elev	ator	
	a.	Fee in addition to Occupancy Inspection	25.50
22	Lloa	ardous Chemicals/ Material	255.00
23.	ΠdZ		255.00
24.	Hos	pitals	
	a.	Up to 100 Beds	612.00
	b.	Each additional Bed	2.55
	с.	Common Areas up to 2 floors	112.20
	d.	Each additional floor	45.90
25.	Hote	els / Motels / Dormitories / Lodging / Rooming Houses	
	a.	Per building up to 50 units under same management with/without meals,	331.50
	а.	minimum	551150
	b.	Plus each additional unit over 50	2.55
	с.	Common Areas: Up to 2 floors	51.00
	d.	Each additional floor	30.60
26.	Indu	ustrial / Manufacturing Occupancies	
	a.	Up to 1,000 Sq. Ft.	112.20
	b.	1,001 to 5,000 Sq. Ft.	153.00
	c.	5,001 to 10,000 Sq. Ft.	204.00
	d.	10,001 to 50,000 Sq. Ft.	306.00
	e.	50,001 to 200,000 Sq. Ft.	408.00
	f.	Over 200,000 Sq. Ft.	510.00
27	باصطر	ustrial / Manufacturing Occupancies High Hazard as classified by NFPA Life	
27.	Safe		
	a.	Up to 5,000 Sq. Ft.	586.50
	b.	For every 1,000 Sq. Ft. or portion there of	25.50
28.	Lum	ber Yards and Wood Milling Plants	306.00
29.	Mol	pile Home and Recreational Vehicle Park	

	a.	1 to 100 Sites	153.00
	b.	Over 100 Sites and additional per site fee	2.04
30.	Nurs	sing Homes	
	a.	Up to 100 Beds	255.00
	b.	Each additional Bed	2.04
	с.	Common Areas up to 2 floors	51.00
	d.	Each additional floor	30.60
21	Oth		
31.		er Residential Facility	127 50
	a.	1 to 16 Persons	127.50
	b.	> 16 Persons	200.43
	с.	Plus each additional Licensed Clients	2.04
	d.	Common Areas up to 2 floors	51.00
	e.	Each additional floor	30.60
32.	Stor	age / Parking Garage Occupancies	
	a.	Up to 1,000 Sq. Ft.	112.20
	b.	1,001 to 5,000 Sq. Ft.	153.00
	C.	5,001 to 10,000 Sq. Ft.	214.20
	d.	10,001 to 25,000 Sq. Ft.	280.50
	e.	25,001 to 50,000 Sq. Ft.	357.00
	f.	50,001 to 100,000 Sq. Ft.	433.50
	g.	100,001 to 200,000 Sq. Ft.	561.00
	b.	Over 200,000 Sq. Ft.	663.00
	i.	Common Areas up to 2 floors	51.00
	і. j.	Each additional floor	30.60
	J.		30.00
33.	Was	te Material Handling Plants	
	a.	Up to 5,000 Sq. Ft.	204.00
	b.	5,001 to 10,000 Sq. Ft.	255.00
	c.	10,001 to 50,000 Sq. Ft.	357.00
	d.	50,001 to 200,000 Sq. Ft.	510.00
	e.	over 200,000 Sq. Ft.	765.00
34.	Wel	ding Permit	
	a.	Welding or cutting operations, excluding job sites	204.00
25		A 704 Placarding	
35.		One time fee	204.00
	a.		204.00
	b.	Replacing or Revising Placards	153.00
36.	Miso	cellaneous	
	a.	Not classed above (Minimum 4 hour fee)	127.50
37.	Spar	kler Sales	
	a.	Sale of sparklers requires submittal of site plan. Each use (30 day permit)	153.00

38.	Fireworks - Public display; Shooters Certification	
	a. Each use	306.00
	b. Annual Shooters Certification Compliance evaluation	153.00
39.	Pyrotechnic Display	255.00
40.	Photometric Evaluation	
	a. Each Occupancy	127.50
41.	Special Request Inspection	
	a. When requested, shall be charged per Inspector and	per hour with a 129.00/hr
	minimum of 4 hours	· · · · · · · · · · · · · · · · · · ·
42.	Special Event Permit Fee	
	a. Not including Inspection	510.00
		010.00
43.	Max Occupancy Certificate	
45.	a. Each Occupancy	127.50
		127.50
44.	Tents, Membrane Structures and other Covered Structures	maximum 30 day
44.	permit)	inaxinum 50 day
	permit	
	a. Use of structure for outdoor assembly and exhibition	153.00
45.	Occupying a Commercial Building without a CO and/or BTR	
	a. Will result in a fine of \$150.00 per occurrence and \$1	50.00 per day until the 153.00
	CO is obtained or building vacated and or BTR is issue	d
46.	Follow-up visits less than 30 minutes	
	a. After initial inspection for verification of minor correct	tions and full No Charge
	compliance. Courtesy Inspection** (Only if in full co	
47.	Follow-up visits greater than 30 minutes	
	a. After initial inspection for verification of minor correct	tions and full 35.70
	compliance. Courtesy Inspection** (Only if in full co	
		, ,
		Original Inspection Fee
48.	Re-Inspection	
49.	Additional Occupational Business Tax Receipt issued in Occu	nancy - Inspection
45.	Administration Fee	
	a. Additional Occupational Business Tax Receipt (BTR) is	sued for a related \$20.40 per BTR
	operation within a single business entity under the sa	me ownership in the
	same location or a license issued to an individual hole	ling a professional
	license who operates as part of a group constituting a	a single business entity
	under the same ownership in the same location.	
50.	Verification Test Fees	
	a. Fire Detection and Annunciation	76.50
	b. Fixed Fire Suppression	76.50

Β.

	c. Smoke Evacuation System	204.00
51.	Fire Sprinkler System	
	a. Sprinkler inspection up to 49 heads	306.00
	b. each additional head	0.77
50	Development in a filing Comparation Contain (as show much)	
52.	Rough Inspection of Fire Suppression System (each request)	255.00
	<ul><li>a. Rough inspection up to 49 heads</li><li>b. each additional head</li></ul>	255.00
	(Including Flush and Pressure Test)	0.77
	(including Flush and Pressure rest)	
53.	Standpipe Test and Inspection / Recertification (each request)	357.00
54.	Fire stopping Inspection	
	a. Fire rated penetration inspections	306.00
55.	Emergency Life Safety System	
	a. Emergency Power Exit Lighting and Signs	255.00
56.	Miscellaneous	427 FO/h a
	a. Not classed above (Special Request - minimum 4 hours per Inspector)	127.50/hr
57.	Re-Test	100% of Original Fee
57.	ne-rest	100% Of Ofiginal Fee
58.	Re-Inspection / not ready	100% of Original Fee
59.	Hydrant Use Permit	
59.	Hydrant Use Permit a. Meters each site	153.00
	a. Meters each site	
59. 60.	·	153.00 357.00
60.	a. Meters each site Hydrant Flow Test	
60.	a. Meters each site	
60. <b>Eme</b>	a. Meters each site Hydrant Flow Test rgency Medical Transport Services	
60.	a. Meters each site Hydrant Flow Test Ergency Medical Transport Services Ambulance Football Stand-by Detail for School Board	357.00
60. <b>Eme</b>	a. Meters each site Hydrant Flow Test  rgency Medical Transport Services  Ambulance Football Stand-by Detail for School Board	
60. <b>Eme</b>	<ul> <li>a. Meters each site</li> <li>Hydrant Flow Test</li> <li>Frgency Medical Transport Services</li> <li>Ambulance Football Stand-by Detail for School Board</li> <li>a. School Board Contract (4 minimum)</li> </ul>	357.00 550.00
60. <b>Eme</b>	<ul> <li>a. Meters each site</li> <li>Hydrant Flow Test</li> <li>Frgency Medical Transport Services</li> <li>Ambulance Football Stand-by Detail for School Board</li> <li>a. School Board Contract (4 minimum)</li> </ul>	357.00 550.00
60. <b>Eme</b> 1.	<ul> <li>a. Meters each site</li> <li>Hydrant Flow Test</li> <li>Frgency Medical Transport Services</li> <li>Ambulance Football Stand-by Detail for School Board</li> <li>a. School Board Contract (4 minimum)</li> <li>b. Each additional hour</li> </ul>	357.00 550.00 137.50
60. <b>Eme</b> 1.	<ul> <li>a. Meters each site</li> <li>Hydrant Flow Test</li> <li>Frgency Medical Transport Services</li> <li>Ambulance Football Stand-by Detail for School Board</li> <li>a. School Board Contract (4 minimum)</li> <li>b. Each additional hour</li> <li>Ambulance Football Stand-by Detail (Private Payer)</li> </ul>	357.00 550.00 137.50 1,000.00
60. <b>Eme</b> 1.	<ul> <li>a. Meters each site</li> <li>Hydrant Flow Test</li> <li>Ambulance Football Stand-by Detail for School Board</li> <li>a. School Board Contract (4 minimum)</li> <li>b. Each additional hour</li> <li>Ambulance Football Stand-by Detail (Private Payer)</li> <li>a. Each additional hour</li> <li>Advanced Life Support services with patient transport</li> </ul>	357.00 550.00 137.50 1,000.00 250.00 700.00
60. Eme 1. 2.	<ul> <li>a. Meters each site</li> <li>Hydrant Flow Test</li> <li>Ambulance Football Stand-by Detail for School Board</li> <li>a. School Board Contract (4 minimum)</li> <li>b. Each additional hour</li> <li>Ambulance Football Stand-by Detail (Private Payer)</li> <li>a. Each additional hour</li> </ul>	357.00 550.00 137.50 1,000.00 250.00
60. Eme 1. 2. 3.	<ul> <li>a. Meters each site</li> <li>Hydrant Flow Test</li> <li>Ambulance Football Stand-by Detail for School Board</li> <li>a. School Board Contract (4 minimum)</li> <li>b. Each additional hour</li> <li>Ambulance Football Stand-by Detail (Private Payer)</li> <li>a. Each additional hour</li> <li>Advanced Life Support services with patient transport</li> <li>a. Plus: Per mile</li> </ul>	357.00 550.00 137.50 1,000.00 250.00 700.00 10.00
60. Eme 1. 2.	<ul> <li>a. Meters each site</li> <li>Hydrant Flow Test</li> <li>Ambulance Football Stand-by Detail for School Board</li> <li>a. School Board Contract (4 minimum)</li> <li>b. Each additional hour</li> <li>Ambulance Football Stand-by Detail (Private Payer)</li> <li>a. Each additional hour</li> <li>Advanced Life Support services with patient transport</li> <li>a. Plus: Per mile</li> <li>Advanced Life Support II services with patient transport</li> </ul>	357.00 550.00 137.50 1,000.00 250.00 700.00 10.00 750.00
60. Eme 1. 2. 3.	<ul> <li>a. Meters each site</li> <li>Hydrant Flow Test</li> <li>Ambulance Football Stand-by Detail for School Board</li> <li>a. School Board Contract (4 minimum)</li> <li>b. Each additional hour</li> <li>Ambulance Football Stand-by Detail (Private Payer)</li> <li>a. Each additional hour</li> <li>Advanced Life Support services with patient transport</li> <li>a. Plus: Per mile</li> </ul>	357.00 550.00 137.50 1,000.00 250.00 700.00 10.00
60. Eme 1. 2. 3.	<ul> <li>a. Meters each site</li> <li>Hydrant Flow Test</li> <li>Ambulance Football Stand-by Detail for School Board</li> <li>a. School Board Contract (4 minimum)</li> <li>b. Each additional hour</li> <li>Ambulance Football Stand-by Detail (Private Payer)</li> <li>a. Each additional hour</li> <li>Advanced Life Support services with patient transport</li> <li>a. Plus: Per mile</li> <li>Advanced Life Support II services with patient transport</li> </ul>	357.00 550.00 137.50 1,000.00 250.00 700.00 10.00 750.00

CITY OF MIRAMAR SCHEDULE OF USER FEES FOR PROGRAMS, FACILITES SERVICES As Adopted - Resolution R-17 220 September 27, 2017

#### **VII. FIRE-RESCUE DEPARTMENT\***

6.	Basic Life Support services with patient transport	700.00
	a. Plus: Per mile	10.00
7.	CPR Heart saver Class per person (minimum 4 people)	50.00
8.	CPR Heart care Class per person (minimum 4 people)	75.00
9.	First Aid Class per person (minimum 5 people)	50.00
10.	Fire Safety/Extinguisher Training (minimum 4 people)	85.00

# C. Fire False Alarm Fees

1.	Resi	dential	
	a.	First	-
	b.	Second	-
	c.	Third	51.00
	d.	Fourth	102.00
	e.	Fifth	204.00
	f.	Sixth or more, each	408.00
	1.	אנו טו ווטרכ, כמכוו	400.00

2.	Com	mercial/Multi-Family	
	a.	First	-
	b.	Second	-
	c.	Third	102.00
	d.	Fourth	204.00
	e.	Fifth	408.00
	f.	Sixth or more, each	816.00

#### D Fire Permits

Ε.

1.	Res	cue Unit Vehicle	91.80/hr.
2.	Eme	ergency Fire Watch	
	a.	When Fire Watch is required by Code or requested by owner, outside regular operating hours, the owner will be charged \$125.00 per hour Fire Fighter assigned with a minimum of 4 hours	127.50/hr.
	b.	Minimum fee	510.00/FF
Fire	Plan R	eview Fees	
1	Fire	Pump Controller	
	a.	Up to 750 GPM	51.00
	b.	Up to 1,000 GPM	76.50
	с.	Up to 1,250 GPM	102.00
	d.	Up to 1,500 GPM	127.50

2.	Installation of Flammable Liquid Tanks	
	a. Pump, Piping & Connections	127.50
	b. 0 to 4,000 gallons	255.00
	c. Each Additional 1,000 gallon	51.00
	d. Emergency Shut Off	51.00
3.	Medical Gas Systems	
5.	a. System	255.00
	b. Each Additional Outlet	10.20
	c. Smoke Evacuation System	540.60
4.	Security Bars	
	a. 8 or less	25.50
	b. Each Additional Opening	2.55
	Review of Fire Suppression System Plans (Acceptance Test and Inspection-each	
5.	request)	
5.	a. 1 to 20 heads	255.00
	b. 21 to 49 heads	306.00
	c. Plus each head over 49	0.77
6.	Standpipe Systems	
	a. Review of Standpipe System Plans	408.00
Plan	Review Fees	
1.	Process plans for work done without a permit	
	a. All Occupancies	Double Permit Fee
2.	Preliminary Inspection Fees	
۷.		127 50
	a. 0 to 5,000 Sq. Ft.	127.50
	b. over 5,000 Sq. Ft 125.00 per Inspector/per hour	
	a	127.50
3.	Up Front Processing Fee	127.50
3.		127.50
3.	Up Front Processing Fee	
3.	Up Front Processing Fee	30% of the cost of a new
	Up Front Processing Fee a. Upon receipt of permit application a nonrefundable upfront fee shall be paid. Fee shall be credited towards final permit fee	30% of the cost of a new
	Up Front Processing Fee a. Upon receipt of permit application a nonrefundable upfront fee shall be paid. Fee shall be credited towards final permit fee Review of Non-applicable Plans	30% of the cost of a new permit
	Up Front Processing Fee a. Upon receipt of permit application a nonrefundable upfront fee shall be paid. Fee shall be credited towards final permit fee	30% of the cost of a new
	Up Front Processing Fee a. Upon receipt of permit application a nonrefundable upfront fee shall be paid. Fee shall be credited towards final permit fee Review of Non-applicable Plans	30% of the cost of a new permit
4.	Up Front Processing Fee a. Upon receipt of permit application a nonrefundable upfront fee shall be paid. Fee shall be credited towards final permit fee Review of Non-applicable Plans a. Review of plans to determine if they require further Life Safety Review Process Lost Plan	30% of the cost of a new permit 20.40
4.	Up Front Processing Fee a. Upon receipt of permit application a nonrefundable upfront fee shall be paid. Fee shall be credited towards final permit fee Review of Non-applicable Plans a. Review of plans to determine if they require further Life Safety Review Process Lost Plan	30% of the cost of a new permit

	а.	All Occupancies	Over 1/2 hr.work- Original fee - Major plan revisions, re-works, or as built plans submitted will be charged an original review fee
7.	Site I	Plan Review	-
	a.	All Occupancies	
_		Water Main Extensions; Up to \$1,000.00 cost for each \$1,000 or fraction of estimates costs	-
			1.1.1. 055.00/
8.	Tech	nical Professional Services	1st Hour 255.00/each additional hour or portion thereof 127.50
9.	Spec	ial Request Plans Review (Expedite, etc.)	255.00 per hour with a minimum of 2 hours/each additional hour or portion thereof 127.50 in addition to the applicable plan review, inspection or re- inspection fee
10.	Mini	mum Fee for Building/Construction (not classified) Permits	
	a.	This minimum fee for permits is applicable to all items that have not been delineated in this schedule.	255.00
11.	Revie	ew of New Building or Additions	
	a.	Minimum permit fee	255.00
	b.	For each 100 Sq. Ft. or fraction part up to 200,000 Sq. Ft.	5.10
	с.	For each additional 100 Sq. Ft. or fraction > 200,000 Sq. Ft.	3.57
12.	Revie	ew of Industrial / Storage /Parking Garage (Group E F as per FBC)	
	a.	Minimum permit fee	250.00
	b.	For each 100 Sq. Ft. or fraction part up to 200,000 Sq. Ft.	7.75
	c.	For each additional 100 Sq. Ft. or fraction > 200,000 Sq. Ft.	3.75
13.	Revie	ew of All Other Commercial (Non-specified)	
	a.	Minimum permit fee	255.00
	b.	For each 100 Sq. Ft. or fraction part up to 200,000 Sq. Ft.	5.10
	C.	For each additional 100 Sq. Ft. or fraction > 200,000 Sq. Ft.	3.57

_			
	Gree	enhouse / Agriculture / Buildings / Screen Enclosures / Trailer Additions	
14.			
	a.	Minimum permit fee	153.00
	b.	For each 100 Sq. Ft. or fractional part of floor area	2.30
15.	Wat	er Towers / Pylons / Bulk Storage - Tank	
	Four	ndations / Seawalls / Rigid Canopies /	
	Buck	kheads / Marquees / Unusual Limited - Use Building	
	a.	Minimum permit fees	255.00
	b.	For each \$1,000.00 of estimated costs or fractional part.	5.10
16.	Revi	ew of Alterations & Repairs to Safety Systems, Building & Other Structures	
	a.	Minimum permit fees	255.00
	b.	Up to \$1,000.00 of estimated costs or fractional. For each additional	10.71
		\$1,000.00 of estimated costs or fractional part thereof	
17.	Tem	porary Certificate of Occupancy Fee (TCO)	Fee + 53.04
	a.	A Fee equivalent to the Life Safety inspection fee +\$50.00 Administration	Life Safety Inspection
		Fee. Subsequent requests will be charged at the same rate	Fee + 53.04
18.	Mini	imum Fees for Plan Review for Building Permit	
	a.	This fee includes fire plan review only up to 5000 Sq. Ft.	255.00
	b.	each additional Sq. Ft. over 5000.	min fee + .07/Sft.
19.	Life	Safety Re-inspection and Partial Inspection for Certificate of Occupancy	178.50
20.	Revi	ew of Fire Alarm Plan (Review and one FLS Inspection)	
	a.	1 to 6 devises	204.00
	b.	6 to 100 devises	306.00
	С.	Plus each devise over 100	2.55
21.	Early	y Warning System	
	a.	Minimum Fee	306.00
	b.	Plus each devise over 100	2.55
22.	Smo	ke Control System	540.60
23.	Povi	ew of Special Extinguishing System	357.00
23.	NEVI	ew of special Extinguishing System	557.00
24.		Department Pumper	
	a.	Use of fire department pumper or similar equipment required or requested for testing and or inspection of any fire protection systems.	1,530.00
25.	Revi	ew of Fire Pump Plans	357.00
		· · · · · · · · · · · · · · · · · · ·	

CITY OF MIRAMAR SCHEDULE OF USER FEES FOR PROGRAMS, FACILITES SERVICES As Adopted - Resolution R-17 220 September 27, 2017

#### **VII. FIRE-RESCUE DEPARTMENT\***

G.

26.	Fire	Pump Test and Inspection / Recertification	306.00
27.	Gen	erator Acceptance Test and Inspection	255.00
28.	Eme	rgency Evacuation Plan Review	127.50
Ope	ration	s/Training Division	
1.	Fire	Suppression Unit	500.00/hr.
2.	Med	lical Rescue Unit	250.00/hr.
2	Circa		400.00 <i>/</i> h.s
3.	Sing	le Resource (Batt/Staff) Unit	100.00/hr.
4.	Fxtr	a duty detail	
ч.	a.	Extra duty detail is charged per hour per personnel assigned with a minimum	75.00/hr.
	u.	of 4 hours.	75.00/11.
	b.	Event detail hours begins one hour before and terminate one hour after the	300.00/FF
		event conclusion.	,
	(.4.)		

(\*) Beginning October 1, 2016 and on each October 1 thereafter, fire rescue fees (excluding section B and G herein) shall be adjusted to reflect the cost of doing business, measured by fluctuation in the Consumer Price index (CPI) (All Urban Consumers, Miami, Fort Lauderdale, Florida) as published by the U.S. Department of Labor, Bureau of Labor, Statistics or its successor agency based on there percentage change in the CPI from the previous June to June of the year in which the adjustment is affected. The rate schedule shall be adjusted annually unless otherwise amended by an action of the City Commission. It shall not be necessary to amend this article or any part thereof by ordinance or resolution, nor to cause publication or conduct a public hearing prior to the annual adjustment of the rate schedule pursuant to this subscription. The annual adjustment for fire fees as authorized above shall be kept on the file in the City Clerk's office.

# **VIII. INFORMATION TECHNOLOGY**

Α.	Audio Visual / Information Technology (per hour)	40.00
В.	Audio Visual / Information Technology / Overtime / Weekend (per hour)	60.00

#### IX. OFFICE OF MARKETING AND PUBLIC RELATIONS

#### A. Marketing Services Price List

Service	Promotion Charge	Design Fee (if applicable)
Sponsored Social Media	300.00	50.00/hour
Press Release	300.00	50.00/hour
E-mail Marketing	300.00	50.00/hour
Website Placement	300.00	50.00/hour
Banner	300.00	50.00/hour
Flyer	300.00	50.00/hour
	Contact OMPR for	75.00/hour
Voiceover	pricing	
	Contact OMPR for	75.00/hour
Videography	pricing	
Rush Fee (within 24-48 hours)	150.00	

#### B. Value Package

\$1,500.00 package (valued at \$1,800.00) includes the following:

Marketing Services Price List	
Design Fee (if applicable)	50.00/hour
Sponsored Social Media	50.00/hour
Press Release	50.00/hour
E-mail Marketing	50.00/hour
Website Placement	50.00/hour
Banner	50.00/hour
Flyer	50.00/hour
Rush Fee (within 24-48 hours)	150.00

#### **Terms and Conditions**

OMPR reserves the right to deny any request for marketing services. OMPR will make every effort to ensure that we provide the client with all requested services within a timely manner. Prices exclude printing services. Design Fee minimum of one (1) hour. Internal Clients: OMPR will request quotes. External Clients: Client will request quotes as needed.

#### X PARKS AND RECREATION FEES

	Resident	Non-Resid
Rental Fees		
Athletic Field Tournament Rental (1 field) - Per Day	125.00	125
Ballroom - 8 hour rental	1,150.00	1,380
Ballroom - 8 hour rental (Non-Profit/Prime rate)	1,035.00	1,035
Ballroom - 8 hour rental (Non-Profit/Non-Prime rate)	475.00	475
Ballroom - 8 hour rental (Commercial Miramar based)	1,150.00	I
Ballroom - 8 hour rental (Commercial Non-Miramar based)	N/A	1,380
Ballroom - Additional Hours	100.00	120
Ballroom - Deposit	400.00	400
Bar Cart - per event (No beverages included)	100.00	100
Chiavari Chairs – Deposit	50.00	50
Chiavari Chairs (ea.)	6.00	e
Multipurpose Rooms - Deposit	75.00	90
Multipurpose Rooms - Per Hour	125.00	140
Multipurpose Rooms - Per Hour (Non-Profit/Prime rate)	112.00	112
Multipurpose Rooms - Per Hour (Non-Profit/Non-Prime rate)	75.00	75
Multipurpose Rooms - Per Hour (Commercial Miramar based)	125.00	
Multipurpose Rooms - Per Hour (Commercial Non-Miramar based)	N/A	140
Baseball/Softball Field Prep (Lining/Painting)	25.00	30
Baseball/Softball Field (Per Hour)	25.00	30
Basketball Gymnasium (Per Hour)	125.00	150
Basketball Gymnasium (Per Day)	800.00	960
Basketball Gymnasium Security Deposit	500.00	500
Cricket Field Prep (Lining/Painting)	50.00	60
Cricket Field (Per Day)	100.00	120
Cricket Field (Per Hour)	25.00	30
Football Field Prep (Lining/Painting)	200.00	240
Football Field Prep (Lining/Painting) Re-Line	40.00	48
Football Field without lights (Per Hour)	25.00	30
Football Field with lights (Per Hour)	60.00	65
Soccer Field Prep (Lining/Painting)	100.00	120
Soccer Field Prep (Lining/Painting) Re-Line	40.00	48
Soccer Field without lights (Per Hour)	25.00	30
Soccer Field with lights (Per Hour)	60.00	65
Stadium Events - 1/2 Day (4 Hours or less)	750.00	840
Ansin Stadium Events - Daily Rates	1,500.00	1,800
Ansin Stadium Events - VIP 2nd floor press box in building	500.00	500
Ansin Stadium Events - Concession Area	200.00	200
Ansin Stadium Events - Security Deposit	750.00	750
Parking (Per Car) * Parking fees may vary depending on event type (i.e. concerts, football games, track meets, or other special events)	3.00	3
Ansin Stadium Events - Clean Up Details (Per Person/Per Hour)	20.00	20
Lights for any field permit (Per Hour)	35.00	35
Regional Corporate Pavilion (Weekday)	350.00	420
Regional Corporate Pavilion (Weekend/Holiday)	700.00	840
Yagional Corporate Pavilion (Meekend/Helidav)		041

#### CITY OF MIRAMAR SCHEDULE OF USER FEES FOR PROGRAMS, FACILITES SERVICES As Adopted - Resolution R-17 220 September 27, 2017

	Resident	Non-Resident	
Large Pavilion (Weekday)	85.00	102.00	
Large Pavilion (Weekend/Holiday)	175.00	210.00	
Large Pavilion Security Deposit	75.00	90.00	
Medium Pavilion (Weekday)	65.00	78.00	
Medium Pavilion (Weekend/Holiday)	115.00	138.00	
Medium Pavilion Security Deposit	50.00	60.00	
Stage rental - Additional Days - Non-Profit, Per Day	50.00	50.00	
Stage rental - Additional Days - Profit, Per Day	100.00	100.00	
Stage rental - Daily - Non-Profit	400.00	400.00	
Stage rental - Daily - Profit	600.00	600.00	
Stage rental - Extended (3 days) - Non-Profit	500.00	500.00	
Stage rental - Extended (3 days) - Profit	1,000.00	1,000.00	
Splash Pad Party Rental - 3 hours block	300.00	300.00	
Amphitheater - Rental Fee	on th	will vary based e type of event,	
		ation, and other	
		s including final	
		negotiations with the	
		ed management	
		company.	

** Currently Stage is only rented on City property or City endorsed events.		
Town Center Plaza	2,500.00	2,500.00
Shirley Branca Bandshell Weekends (F-Su) Min 6hrs	950.00	950.00
Shirley Branca Bandshell Weekdays (M-Th) Min 6hrs	500.00	500.00
Shirley Branca Bandshell Weekends (F-Su) Additional Hrs.	100.00	100.00
Shirley Branca Bandshell Weekdays (M-Th) Additional Hrs.	50.00	50.00
Shirley Branca Bandshell Deposit	200.00	200.00

В.	Membership Fees		
	Fitness Room - Single (Annual)	175.00	350.00
	Fitness Room - Family (Annual - 4 in same household)	250.00	500.00
	Fitness Room - Senior (65 or over)(Annual)	100.00	200.00
	Fitness Room - Corporate Single (Annual)	325.00	325.00
	Fitness Room - Single (Monthly)	20.00	25.00
	Fitness Room - Single (Daily)	5.00	10.00
	Fitness Room - Towels	5.00	5.00
	Rec Pass / Registration Fee (Annual)	25.00	30.00
	Rec Pass / Registration Fee (Daily)	3.00	5.00
	Regional Park Admission (5 and under free)	1.50	1.50
	Track Admission (Der Dersen, Der Der )		2.00

Track Admission (Per Person, Per Day)	FREE	2.00
Cricket Cages (Per Person, Per Day)	12.00	14.00

C.	Program Fees		
	Adult Softball League	450.00	450.00
	Adult Volleyball League	375.00	375.00
	Adult Indoor Soccer League	375.00	375.00

		Resident	Non-Resident
	Program Registration Fee	25.00	30.00
	Summer Swim Camp (Per Week)	115.00	138.00
	Summer Sports Camp (Per Week) Miramar Youth Enrichment/Sunset Lakes/Ansin Sports Complex	105.00	126.00
	Summer Teen Camp (Per Week) Miramar Youth Enrichment/Sunset Lakes/Ansin Sports Complex	125.00	150.00
	Winter Camp (Per Week)	65.00	70.00
	Spring Camp (Per Week)	65.00	70.00
	Pee Wee Basketball League - Ages 4-7 (per person)	50.00	60.00
	Boot Camp (11 week program - 2 times per week)	50.00	60.00
	Pee Wee Tennis League	35.00	42.00
	NFL Youth Flag Football League	35.00	42.00
	Adult Basketball League (per team)	300.00	300.00
	Mini Basketball - 3 year olds only (per person)	35.00	42.00
	Soccer League - Ages 6-12 (per person)	35.00	42.00
	Soccer League - Ages 0-12 (per person)	33.00	42.00
D.	Contractual Programs		
	Percentage of total revenue collected	30%	30%
	Contract Processing Fee (Resident/Non-Resident)	200.00	200.00
Ε.	Aquatic Fees		
	Funbrella Rentals - Large - Weekdays *	35.00	42.00
	Funbrella Rentals - Large - Weekends *	75.00	90.00
	Funbrella Rentals - Small - Weekdays *	20.00	24.00
		50.00	60.00
	Funbrella Rentals - Small - Weekends *	30.00	00.00
	* Funbrella Rental fees do not include admission	2.00	2.00
	Miramar Aquatic Complex - Adult Admission	2.00	3.00
	Miramar Aquatic Complex - Child	1.00	1.50
	Miramar Aquatic Complex - Senior	1.00	1.50
	Miramar Aquatic Complex Monthly Pass - Adult	25.00	30.00
	Miramar Aquatic Complex Monthly Pass - Child	15.00	18.00
	Events (Up to 1,000 in Attendance)		
	Novelty Vendor Fee		75.00
	Food Truck Vendor Fee		100.00
	Food Tent Vendor Fee		150.00
	Events (1,001 - 3,000 in Attendance)		
	Novelty Vendor Fee		150.00
	Food Truck Vendor Fee		200.00
	Food Tent Vendor Fee		300.00
	Events (3,001 - 5,000 in Attendance)		
	Novelty Vendor Fee		250.00
	Food Truck Vendor Fee		400.00
	Food Tent Vendor Fee		500.00
	Events (Over 5,000 in Attendance)		
	Novelty Vendor Fee		300.00
	Food Truck Vendor Fee		500.00
	Food Tent Vendor Fee		600.00
	Regional Park Main Pool - Adult	3.50	4.50

	Resident	Non-Resident
Regional Park Main Pool - Child	2.50	3.50
Regional Park Main Pool - Senior	2.50	3.50
Regional Park Monthly Pass - Adult	30.00	40.00
Regional Park Monthly Pass - Child	25.00	30.00
Regional Park Water Playground - Child	10.00	12.00
Regional Park Water Playground - Adult	7.00	9.00
Regional Park Water Playground - Senior	4.00	6.00
Swim Instruction / Classes	35.00	45.00
One to One Swim Program	100.00	120.00
Swim Team	50.00	60.00
Water Aerobics Classes	35.00	45.00
WSI Classes	250.00	300.00
Lifeguard Class	170.00	200.00
CPR Classes	75.00	100.00
Summer Swim Camp (Per Week)	115.00	138.00

F.	Special Events	
	Application Fee - Profit	200.00
	Application Fee - Non-Profit	100.00
	Vendor Application Fee	75.00

### G. Amphitheater

Amphitheater - Rental Fee (Actual fees will vary based on the type of event, participation and other variables including final negotiations with the proposed management company)

Tichet Surcharge:		
Ticket Cost \$1.00 -\$14.99	0.05	0.05
Ticket Cost \$15.00 - \$29.99	1.00	1.00
Ticket Cost \$30.00 - \$49.99	2.00	2.00
Ticket Cost \$50.00 - \$74.99	3.00	3.00

250.00 150.00 75.00

# XI. POLICE DEPARTMENT

A.	Ва	ckground Check	10.00
В.	Bu	rglary Alarm Fees	
	1.	Alarm Registration Fee	50.00
	2.	False Alarm Fee -	
		For 3 false alarms within a 12-month period (1 to 3 alarms)	50.00
		Additional 3 false alarms within a 12-month period (4 to 6 alarms)	75.00
		Additional 3 false alarms within a 12-month period (7 to 9 alarms)	125.00
		Each additional 3 false alarms thereafter within a 12-month period (over 9 alarms)	250.00
C.	Fin	gerprinting Costs (per card)	
	1.	Residents	10.00
	2.	Non-Residents	15.00
D.	Dh	otographs	
D.	1.	Digital Photographs on a CD/DVD (Flat rate per CD/DVD - regardless of photo count)	6.00
	2.	Digital Copies of Photos from Film Negatives - on CD/DVD (Flat rate per film roll digitized)	15.00
	3.	Photo Printing - on standard copy paper (per page)	0.15
-			
E.		rking Fines	250.00
	1.	Parking in Disable fine	100.00
	2.	Parking near Fire Hydrant	
	3.	Parking in Fire Lane or Fire Zone	100.00
	4.	All Other Violations	30.00
F	De	lice Penerte (ner nege)	
F.	<b>Ро</b> 1.	lice Reports (per page) Non-Certified Copies (per page)	0.15
	2.	Certified Copies (per page)	1.00

# **XII. PUBLIC WORKS**

# A. Franchise Fees

	1.	Franchise Fee - Residential	1.99
	2.	Franchise Fee - Commercial	Varies
	3.	Franchise Fee - Industrial	Varies
	4.	Franchise Fee - Multi - Family	Varies
В.	Admin	istration Fees	
	1.	Administration Fee - Residential	0.20
	2.	Administration Fee - Commercial	Varies
	3.	Administration Fee - Industrial	Varies
	4.	Administration Fee - Multi - Family	Varies
C.	Waste	Reduction Fees	
	1.	Waste Reduction Fee/Industrial/per Haul	5.00
	2.	Waste Reduction Fee/Commercial/Varies	Varies
	3.	Waste Reduction Fee/Residential/per Haul	0.28
	4.	Waste Reduction Fee/Multi-Family/per Varies	Varies
D.	Cost A	voidance Collection	
D.	1.	Cost Avoidance Collection/Residential/per Unit	2.15
	2.	Cost Avoidance Collection/Commercial/Varies	Varies
	3.	Waste Reduction Fee/Multi-Family/Varies	Varies
	5.	waste Reduction ree/ with ranning varies	
E.	Depos	it - Sanitation	
	Correction		) months
	Comm	ercial Sanitation, including roll off	2 months service
F.		tion (Garbage)	40.75
	1. 2.	Sanitation Monthly Charge Sanitation Only Monthly Charge	18.75 18.75
	2.		10.75
G.	Storm	water Assessment Fees (annually)	84.00

XII.	PUBLIC WORKS	
Н.	Stormwater Assessment Fees (monthly)	7.00
١.	Late Charges:	
	Sanitation Roll Off Accounts - 10% of current balance	10%
	Minimum Charge	7.5
	Maximum Charge	300.00

# **XIII. SOCIAL SERVICES**

				Resident	Non-Resident
Α.	Early Ch	ildhood Fees			
	1.	Preschool Registration	yearly	100.00	120.00
	2.	Infant: (3 to 12 months)	weekly	200.00	240.00
	3.	Wobblers: (12 to 18 months)	weekly	185.00	222.00
	4.	Toddlers: (18 to 24 months)	weekly	175.00	210.00
	5.	2-year old	weekly	155.00	186.00
	6.	3 to 4 year old	weekly	145.00	174.00
	7.	Prekindergarten: without VPK	weekly	160.00	192.00
	8.	Prekindergarten: with VPK	weekly	105.00	126.00
	9.	5	,		
		AM or PM Extended Care	wookly	40.00	48.00
	10.		weekly	40.00	
		Preschool Graduation	yearly	50.00	60.00
	11.	After-School Registration	yearly	50.00	60.00
	12.	After-School program without transportation	monthly	160.00	192.00
	13.	After-School program with transportation			
	14.	School Year Camp Registration	monthly yearly	180.00 10.00	216.00 12.00
	15.	Spring Camp & Winter Camp	each	150.00	180.00
	16.	Camp Days	each	30.00	36.00
	17.	Summer Camp	weekly	125.00	150.00
	10	Dreach and Creativete Concerns Concern	wookhu	125.00	150.00
	18.	Preschool Graduate Summer Camp	weekly	125.00	150.00
	19.	Jump Start Prekindergarten Summer Camp	weekly	60.00	72.00
	* Ch	ildcare fees are subject to annual review			
В.	Adult Da	y Care Center Fees			
	1.	Full time care 6 to 8 hours per day		70.00	84.00
	2.	Part time care up tp 6 hours per day		55.00	66.00
	3.	Application fees		50.00	60.00
C.	Rental F	ees - Multi-Service Complex			
	1.	Banquet Hall Rental Fees			
		Non-Profit	8 hours		
		Prime Rental Rate		1,035.00	NA
		Non-Prime Rental Rate		475.00	NA
		Deposit		400.00	NA
		Extra Hours		100.00	NA

# **XIII. SOCIAL SERVICES**

			Resident	Non-Resident
Commercial	: Miramar Based	8 hours		
Rental Rate			1,150.00	NA
Deposit			400.00	NA
Extra Hours			100.00	NA
Commercial	: Non-Miramar Based	8 hours		
Rental Rate			1,340.00	NA
Deposit			400.00	NA
Extra Hours			120.00	NA
Resident/ N	on-Resident	8 hours		
Rental Rate			1,150.00	1,380.00
Deposit			400.00	400.00
Extra Hours			100.00	120.00
Bar Rental		per event	100.00	100.00

### 2. Multi-Purpose Room Rental Fees

Non-Profit Miramar Based	per hour		
Prime Rental Rate		112.00	NA
Non-Prime Rental Rate		75.00	NA
Deposit		75.00	NA
Commercial: Miramar Based	per hour		
Rental Rate		125.00	NA
Deposit		75.00	NA
Commercial: Non-Miramar Based	per hour		
Rental Rate		140.00	NA
Deposit		90.00	NA
Resident/ Non-Resident	per hour		
Rental Rate		125.00	140.00
Deposit		75.00	90.00
Bar Rental	per event	100.00	-

### 3. Small Meeting Room Rental Fees

Non-Profit Miramar Based			
Rental Rate	per hour	31.25	NA
Deposit		50.00	NA
Resident/ Non-Resident			

56

## **XIII. SOCIAL SERVICES**

	Resident	Non-Resident
Rental Rate	62.50	75.00
Deposit	50.00	60.00

# A. Utility Billing Division

1.	Account Termination Fee	25.00
1.		25.00
2.	After-Hour Turn on Fee	135.00
3.	Broken Lock/Pulled Meter	125.00
5.		123.00
4.	Deposit	
	Owners	125.00
	Tenants	165.00
	1 inch Meter	192.50
	1.5 inch Meter	475.00
	2 inch Meter	660.00
	3 inch Meter	1,100.00
	4 inch Meter*	3,000.00
	6 inch Meter*	6,000.00
	*These deposit rates may be revised by the Utilities Director as required	
	Temporary/Hydrant Meters	425.00
	5/8 inch Meter	425.00
	1 inch Meter	600.00
	1.5 inch Meter 2 inch Meter	700.00 1,000.00
5. 6.	New Account Set-up Fee Return Check Fee	25.00
0.	Less than \$50.00	25.00
	\$50.00 to \$300.00	30.00
		40.00 or 5% of
		check amount;
		whichever is
	Greater than \$300.00	greater
8.	Service Calls	
0.	Wastewater Blockages - Resident's Responsibility	75.00
	(After Hours)	135.00
	Wastewater blockages using specialized equipment	170.00
	(After Hours)	255.00
9.	Sewer Base Charges	
	Residential	18.11
	Multi-Unit	14.07
	5/8" Commercial**	14.07 18.11
	5/8" Commercial** 1" Commercial**	14.07 18.11 63.25
	5/8" Commercial** 1" Commercial** 1 1/2" Commercial**	14.07 18.11 63.25 90.30
	5/8" Commercial** 1" Commercial** 1 1/2" Commercial** 2" Commercial**	14.07 18.11 63.25 90.30 216.63
	5/8" Commercial** 1" Commercial** 1 1/2" Commercial**	14.07 18.11 63.25 90.30

Sewer Volumetric Charge (per 1,000 gallons of metered water usage)	
	4.23
11. Tampering Fee	
	125.00
Meter turn on by customer Service connection with meter bypass	
	200.00
With resulting damages** **Plus a per hour rate for staff time and materials	150.00**
a per nour rate for staff time and materials	
12. Suspend Service	50.00
13. Turn On/Turn Off Fee (\$25.00 each)	50.00
14. Water Utility Tax (10% of water service charge)	10%
15. Water Rates - Base Charges - Residential Single Unit Service (1)	
Monthly water service charge	15.47
Water rate for each 1,000 gallons to first 5,000 gallons	3.07
Water rate for each 1,000 gallons to next 10,000 gallons	3.76
Water rate for each 1,000 gallons to next 15,000 gallons	4.72
4. Martin Datas, David Champer, David anti-194 dti Unit Camira (4)	
16. Water Rates - Base Charges - Residential Multi Unit Service (1)	12.10
Monthly water service charge per unit Each 1,000 gallons	12.16 3.27
	3.27
17. Water Rates - Base Charges - Commercial (1)	
5/8 inch**	15.47
1 inch**	54.18
1 1/2 inch**	77.34
2 inch**	181.94
3 inch**	464.00
4 inch**	695.97
**Volume charges (per 1,000 gallons)	3.27
Month	
18. Backflow Fees	35.00
19. Late Charges	
a Utility Dill 10% of gurrant balance	100
a. Utility Bill - 10% of current balance Minimum Charge	10% 7.50
Maximum Charge	300.00
Maximum charge	500.00
OTE: As authorized by Code Section 21-223(b) monthly availability charges and volumetric rates are subject to an annual index	
djustment equal to one percent.	
20 Motor Cost for Posidential and Commercial New Developments	
<ol> <li>Meter Cost for Residential and Commercial New Developments         <ul> <li>5/8 Inch Single Meter (includes Box)</li> </ul> </li> </ol>	445.00
a. 5/8 Inch Single Meter (includes Box)	445.00

b. 1 inch Single Meter

	Meter	500.00
	Single Box	117.40
	MXU	105.00
	Total 1 Inch Single Meter	722.40
6	1.5 Inch Single Meter	
c.	Meter	820.00
	Single Box	117.40
	MXU	105.00
	Gaskets	2.00
	Nuts/Bolts	11.00
	Total 1.5 Inch Single Meter	1,055.40
		1,000.40
d.	2 Inch Single Meter	
	Meter	970.00
	Single Box	117.40
	MXU	105.00
	Gaskets	2.00
	Nuts/Bolts	12.00
	Total 2 Inch Single Meter	1,206.40
e.	3 Inch Single Meter	
с.	Meter	1,246.00
	Single Box	117.40
	MXU	105.00
	Gaskets	5.00
	Nuts/Bolts	24.00

#### Notes:

1. \$50.00 Administrative fee applies if replacing Lost or Damaged Meter Box

2. Fees for meters larger than 3 inches will be determined by the Utilities Director

### B. Wastewater Fees - Wastewater Reclamation Facility

|--|

a.	The City of Miramar shall base permit fees on flow to the WWRF, except in the case of categorical users. The fee schedule is based on permits of one-year duration. Fees for extended or multi-year permits will be adjusted accordingly. The fee schedule is as follows:	
	≤ 5,000 gpd	150.00
	5,001 gpd ≤x≤ 25,000 gpd	500.00
	≥ 25,000 gpd	2,000.00
	Categorical Users	2,000.00

b.	There will be a one-time administrative fee for new permittees to establish	
	compliance histories.	500.00

c. The permittee shall be solely responsible for renewing its permit in a timely manner. Failure on the part of the City to send renewal notices in no way relieves the permittee of its responsibility to renew.

d.	All permits expire at midnight on the date listed on the cover page. Expired permits
	will not be renewed. Industrial Users whose permits lapse will be treated as new
	permittees, subject to administrative fee in order to re-apply.

Administrative Fee

Permit renewal fee for one year permits

Any laboratory analytical fees necessary to administer a permit will be assessed to each permittee on a cost-of-analysis basis.

e. The City of Miramar may agree to receive and treat wastes from industrial users which may contain non-toxic constituents with concentrations in excess of those concentrations set forth as domestic, as specified in Section 21-1.02 (c) of the City of Miramar Sewer Use Ordinance. These constituents are Biological Oxygen Demand (BOD), Total Suspended Solids (TSS), Total Phosphorus (TP), and Oil and Grease (O&G). The following surcharge rates shall apply accordingly:

			Daily Max Value	
	BOD	concentrations in excess of	500 mg/l	at 0.15/lb
	TSS	concentrations in excess of	600 mg/l	at 0.15/lb
	TP	concentrations in excess of	45 mg/l	at 0.30/lb
			200	-+ 0.20/11-
	0&G	concentrations in excess of	200 mg/l	at 0.30/lb
2. Labo	oratory To	esting Fees		
Wes	t Water I	Plant Laboratory - Testing Fees		
Para	meter			
a.	Microbi	iological		
u.	<u></u>	Total Coliform		30.00
		Fecal Coliform		30.00

75.00

500.00

# XIV. UTILITY DEPARTMENT

Standard Plate Count (HPC)	30.00
b. Inorganics	
b. <u>Inorganics</u> Aluminum	9.00
Antimony	9.00
Arsenic	9.00
Barium	9.00
Beryllium	9.00
Cadmium	9.00
Chromium	9.00
Copper	9.00
Iron	9.00
Lead	9.00
Manganese	9.00
Mercury	15.00
Molybdenum	9.00
Nickel	9.00
Selenium	9.00
Silver	9.00
Thallium	9.00
Vanadium	9.00
Zinc	9.00
Alkalinity	10.00
Chloride	10.00
Chlorine Residual (field)	6.00
Color	10.00
Fluoride	10.00
Nitrate	10.00
Nitrite	10.00
Odor	5.00
Orthophosphate	10.00
рН	5.00
Sulfate	10.00
Surfactants – MBAS	68.00
Temperature (field)	6.00
Total Dissolved Solids (TDS)	10.00
Total Organic Carbon	28.00
c. Organics	
Trihalomethanes (THMs)	38.00
Vol. Organic Comp (VOCs) by EPA 524.2	98.00
Group II Unreg. By EPA 524.2	98.00
SOC's by EPA 525.2	429.00
Pesticides by EPA 525.2	429.00
PCBs only	80.00
EDB/DBCP by EPA 504.1	65.00
Herbicides by EPA 515.1/515.2	185.00

3.			
	(Groundwater, Surface water, Wastewater)		
	Parameters		
	a. <u>Microbiological</u>		
	Total Coliform	30.00	
	Fecal Coliform	30.00	
	b. <u>Inorganics</u>		
	Aluminum	9.00	
	Antimony	9.00	
	Arsenic	9.00	
	Barium	9.00	
	Beryllium	9.00	
	Cadmium	9.00	
	Chromium	9.00	
	Cobalt	9.00	
	Copper	9.00	
	Iron	9.00	
	Lead	9.00	
	Manganese	9.00	
	Mercury	15.00	
	Molybdenum	9.00	
	Nickel	9.00	
	Selenium	9.00	
	Silver	9.00	
	Thallium	9.00	
	Vanadium	9.00	
	Zinc	9.00	
	Alkalinity	10.00	
	Ammonia-N	15.00	
	Biochemical Oxygen Demand, BOD	10.00	
	BOD, Carbonaceous (cBOD)	10.00	
	Chemical Oxygen Demand, COD	10.00	
	Chloride	10.00	
	Chlorine Residual (field)	6.00	
	Color	10.00	
	Conductivity	10.00 10.00	
	Fluoride Hardness	10.00	
	Nitrate-N	10.00	
	Nitrite-N	10.00	
	Odor	5.00	
	Oil & Grease	116.00	
	Orthophosphate	10.00	
	pH	5.00	
	Sulfate	10.00	
	Sulfides (field)	6.00	
	Surfactants – MBAS	68.00	
		00.00	

Temperature (field)	6.00
Total Dissolved Solids (TDS)	10.00
Total Nitrogen/TKN	20.00
Total Organic Carbon	28.00
Total Phenols	70.00
Total Phosphates	20.00
Total Suspended Solids (TSS)	10.00
Total Petroleum by FLPRO	50.00
Turbidity	8.00
c. <u>Organics</u>	
Base, Neutrals, Acids (BNAs) by EPA 625	150.00
Purgeables by EPA 624	60.00

base, Neutrais, Acius (binas) by EPA 025	130.00
Purgeables by EPA 624	60.00
EPA 601 or 602 only	130.00
Pesticides by EPA 625	150.00

*Automatic annual rate adjustment.* The city will institute annually, effective with bills rendered on and after October 1, 2008, and each year thereafter an automatic increase to the monthly service availability charges and volumetric rates as contained in section 21-223(b), to be applied to such rates which are in effect immediately prior to the effective date of each annual increase. The annual index adjustment shall be one (1) percent, to the monthly service availability charges and volumetric rates for the eastern service area. With respect to the wastewater treatment service from the City of Hollywood and others, on behalf of the eastern city area, any increase or decrease in the cost of such purchases to the city shall result in an automatic adjustment to such applicable rates as identified in section 21-223(b), and shall be a pass-through to the consumer equal to the dollar amount of such increase or decrease in such costs as billed by the City of Hollywood or others as determined by the city. All other adjustments in excess of those identified above will be changed by a resolution as adopted by the City Commission.

## Dates of Adoption of the City of Miramar Schedule of User Fees for Programs, Facilities and Services

Туре	Number	Date Adopted
Resolution	R-17-220	September 27, 2017